# **Original Article**



# Correlation between carbapenem susceptibility in *Pseudomonas aeruginosa* and modified antibiotic heterogeneity index: a multicenter observational study using a surveillance platform

Keisuke Sawada RPh<sup>1,2,3</sup> <sup>(i)</sup>, Takaaki Kato MD<sup>2</sup>, Shuji Kono MSPharm<sup>1</sup>, Hiromi Kaneko MSN<sup>4</sup>, Hayato Nakano RN<sup>5</sup>, Shinobu Inada RN<sup>6</sup>, Tatsuya Isogawa RPh<sup>6</sup>, Tadahiro Shimizu RPh<sup>7</sup>, Namiko Takahashi PhD<sup>8</sup>, Haruki Takano RPh<sup>8</sup>, Hiroaki Chiba RPh<sup>9</sup>, Makoto Sugimoto RPh<sup>10</sup>, Ryo Inose PhD<sup>3</sup> <sup>(i)</sup>, Yuichi Muraki PhD<sup>3</sup> <sup>(i)</sup> and Hideki Araoka MD, PhD<sup>8,11</sup>

 <sup>1</sup>Department of Pharmacy, Federation of National Public Service Personnel Mutual Aid Associations Hirakata Kohsai Hospital, Osaka, Japan, <sup>2</sup>Department of Infection Control and Prevention, Federation of National Public Service Personnel Mutual Aid Associations Hirakata Kohsai Hospital, Osaka, Japan, <sup>3</sup>Laboratory of Clinical Pharmacoepidemiology, Kyoto Pharmaceutical University, Kyoto, Japan, <sup>4</sup>National Public Service Personnel Mutual Aid Associations Hiroshima Memorial Hospital, Hiroshima, <sup>5</sup>Department of Infection Control and Prevention, Federation of National Public Service Personnel Mutual Aid Associations Shinbeppu Hospital, Oita, Japan, <sup>6</sup>Department of Infection Control and Prevention, Federation of National Public Service Personnel Mutual Aid Associations Shinbeppu Hospital, Oita, Japan, <sup>7</sup>Department of Infection Control and Prevention, Federation of National Public Service Personnel Mutual Aid Associations Mishuku Hospital, Tokyo, Japan, <sup>8</sup>Department of Infection Control and Prevention, Federation of National Public Service Personnel Mutual Aid Associations Toranomon Hospital, Tokyo, Japan, <sup>9</sup>Department of Infection Control and Prevention, Federation of National Public Service Personnel Mutual Aid Associations Tohoku Kosai Hospital, Miyagi, Japan, <sup>10</sup>Department of Infection Control and Prevention, Federation of National Public Service Personnel Mutual Aid Associations Tohoku Kosai Hospital, Kanagawa, Japan and <sup>11</sup>Department of Infectious Diseases, Federation of National Public Service Personnel Mutual Aid Associations Toranomon Hospital, Tokyo, Japan

# Abstract

Objective: This study focused on exploring the relationship between antimicrobial use indicators, including the modified antibiotic heterogeneity index (mAHI), and the carbapenem susceptibility in *Pseudomonas aeruginosa*.

Design: Survey-based observational study conducted across multiple facilities.

Setting: Public community hospital institutions.

Methods: This survey was conducted in 15 community hospitals in Japan. Indicators, such as the defined daily doses (DDDs), days of therapy (DOTs), antibiotic heterogeneity index (AHI), and mAHI, were analyzed for *P. aeruginosa* carbapenem susceptibility using Spearman's rank correlation. The predictive accuracies of the AHI and mAHI for carbapenem susceptibility were compared using DeLong's test for the 2 correlated receiver operating characteristic curves.

Results: No significant correlations were observed between DDDs or DOTs and carbapenem susceptibility. However, a significant correlation was observed between carbapenem susceptibility and the mAHI (r = 0.261, P = .02), which also demonstrated a higher predictive accuracy for high susceptibility rates than that of the AHI (area under the curve: 0.75 vs 0.58, p < .01). The optimal mAHI cutoff value for predicting 90% susceptibility was 0.765, with a sensitivity of 67.7% and specificity of 76.5%.

Conclusions: The mAHI may be a better predictor of carbapenem susceptibility than other commonly used indicators. This study underscores the utility of the mAHI as an effective indicator of antimicrobial usage patterns for managing carbapenem susceptibility in *P. aeruginosa*. Incorporating the mAHI into antimicrobial stewardship programs could enhance the effectiveness of antimicrobial interventions across diverse healthcare settings.

(Received 30 July 2024; accepted 19 November 2024)

### Background

Antimicrobial resistance (AMR) is a major global public health issue that causes treatment failure, extends therapy duration, and

Corresponding author: Keisuke Sawada; Email: kd22002@ms.kyoto-phu.ac.jp Cite this article: Sawada K, Kato T, Kono S, *et al.* Correlation between carbapenem susceptibility in *Pseudomonas aeruginosa* and modified antibiotic heterogeneity index: a multicenter observational study using a surveillance platform. *Antimicrob Steward Healthc Epidemiol* 2025. doi: 10.1017/ash.2024.486 prolongs hospital stays.<sup>1–3</sup> The spread of AMR in *Pseudomonas aeruginosa*, a common cause of nosocomial infections, is particularly concerning for hospital infection control efforts.<sup>4,5</sup> In response, Japan aims to lower carbapenem resistance in *P. aeruginosa* to 3% or less by 2027 through its National Action Plan on Antimicrobial Resistance 2023–2027.<sup>6</sup> To achieve this goal, it is important to optimize the use of antipseudomonal agents.

Antimicrobial stewardship programs (ASPs) are designed to improve the treatment of infections by enhancing prescription

© The Author(s), 2025. Published by Cambridge University Press on behalf of The Society for Healthcare Epidemiology of America. This is an Open Access article, distributed under the terms of the Creative Commons Attribution licence (https://creativecommons.org/licenses/by/4.0/), which permits unrestricted re-use, distribution and reproduction, provided the original article is properly cited.

patterns and protecting patients from unnecessary antimicrobial use.<sup>7,8</sup> Hospitals are encouraged to implement ASPs through multidisciplinary teams of physicians and pharmacists.<sup>9,10</sup> These teams routinely review antimicrobial prescriptions and provide advice to the attending physicians when needed. Monitoring carbapenems and other antipseudomonal agents is a key focus of the ASP team activities.<sup>11,12</sup>

The ASP teams commonly use indicators, such as defined daily doses (DDDs) and days of therapy (DOTs), as factors for monitoring prescriptions.<sup>11,12</sup> Another indicator, the antibiotic heterogeneity index (AHI), was originally designed to evaluate cyclic antibiotic usage.<sup>13</sup> This index evaluates the equal distribution of DOTs among 4 types of antibiotics with activity against *P. aeruginosa*: carbapenems, penicillins, cephalosporins, and quinolones. The modified (updated) AHI (mAHI) was proposed in 2023, which limits quinolone DOTs to 10% of the total while maintaining 30% for each of the other 3 types.<sup>14</sup> The relationship between these indicators and drug susceptibility in *P. aeruginosa* has been confirmed in several single-facility studies.<sup>14–17</sup>

The use of antipseudomonal agents varies depending on the size and geographical location of the hospital.<sup>5,18</sup> Although multicenter studies employing DDDs or DOTs have shown a relationship with *P. aeruginosa* susceptibility rates, these studies were often limited to specific regions.<sup>17,19</sup> Moreover, there are few multicenter studies on the AHI and mAHI, and it is unclear how differences in facilities and regional characteristics affect these results. Therefore, the applicability of these indicators in various settings is yet to be fully proven. This study aimed to explore the relationship between indicators of antimicrobial use and carbapenem susceptibility in *P. aeruginosa* through a multicenter survey, considering the differences between institutions and regions in community hospitals across Japan.

#### Methods

### Study setting

In this survey, we examined the correlation between carbapenem susceptibility in *P. aeruginosa* and several indicators of antimicrobial use (DDDs, DOTs, AHI, and mAHI). This study was conducted in 15 community hospitals associated with the Federation of National Public Service Personnel Mutual Aid Associations in Japan. These facilities receive additional healthcare reimbursements for type 1 infection prevention and control,<sup>20</sup> which represents Japan's highest standards for infection control. This designation ensures that each facility maintains an infection control team, including certified nurses, conducts regular inhospital training programs, and implements antimicrobial monitoring systems through ASP teams.

#### Data source

Data were obtained from the Japanese Surveillance for Infection Prevention and Healthcare Epidemiology (J-SIPHE), managed by the AMR Clinical Reference Center since 2019.<sup>21</sup> J-SIPHE serves as a web platform that collects detailed information on infection control and AMR from its member facilities. Regularly collected data include the quantity and duration of antimicrobial usage, identification and drug susceptibility of the isolated bacteria, and the hours and activities involved in ASPs at each hospital. The participating facilities receive feedback, including anonymized multicenter comparisons, as part of the information-sharing process through approved groups on the platform. The dataset Table 1. Definitions of antimicrobial use indicators and categories

	Definition
Indicators	
DDDs	(Total amount per antimicrobial/DDD per antimicrobial) $\times$ (100/bed-days)
DOTs	(Total number of days per antimicrobial) $ imes$ (100/bed-days)
АНІ	1 – $\{2/3 \times \Sigma   0.25$ – (DOTs of each class/total DOTs of all classes)  }
mAHI	1 – $\{2/3 \times \Sigma   Coefficient ^a - (DOTs of each class/total DOTs of all classes)  }$
Categories	
Carbapenems	Meropenem, doripenem, biapenem, imipenem/ cilastatin, imipenem/cilastatin/relebactam, panipenem/betamipron
Penicillins	Piperacillin, piperacillin/tazobactam
Cephalosporins	Ceftazidime, cefoperazone/sulbactam, cefepime, cefozopran, cefpirome, ceftorosan/tazobactam
Quinolones	Ciprofloxacin, pazufloxacin, levofloxacin

Note. AHI, antibiotic heterogeneity index; DDDs, defined daily doses; DOTs, days of therapy; mAHI, modified antibiotic heterogeneity index.

<sup>a</sup>Coefficient: 0.1 for quinolones, 0.3 for carbapenems, penicillins, and cephalosporins.

used in this study was obtained from 15 hospitals using a specific feature of the J-SIPHE platform for group-based data extraction.

#### Definition

#### Implementation of ASPs

Data were collected from 15 facilities in March 2023. This information included the facility's location, the number of beds available, whether it had an on-site bacteriology lab, and actions taken toward implementing ASPs. The number of team members involved in ASPs, their qualifications, and hours dedicated to each occupation category were counted. To standardize these work hours, they were converted into full-time equivalents (FTEs), considering a 40-hour workweek to be 1.0. The assessment of ASP efforts at each facility was categorized into 3 groups based on the following definitions:<sup>10,22-24</sup>

- 1. Prior Authorization System: Requires approval before certain antimicrobials can be prescribed.
- 2. Notification System: Requires a report after prescribing certain antimicrobials, aiding in monitoring and auditing.
- 3. Prospective Audit and Feedback (PAF): The ASP team monitors the prescription of a target drug and intervenes early to ensure its appropriate use.

# Antimicrobial use indicators

Data on the utilization and duration of injectable antimicrobial prescriptions between April 2020 and March 2023 were collected. Antimicrobial use indicators were calculated every 6 months, using the categories and formulae shown in Table 1.

#### Carbapenem susceptibility in P. aeruginosa

Bacterial culture test results from April 2020 to March 2023 were analyzed. The number of *P. aeruginosa* isolates identified and meropenem susceptibility were recorded every 6 months. Cultures were obtained from various samples, including blood, sputum, urine, spinal fluid, amniotic fluid, dural fluid, pus from abscesses

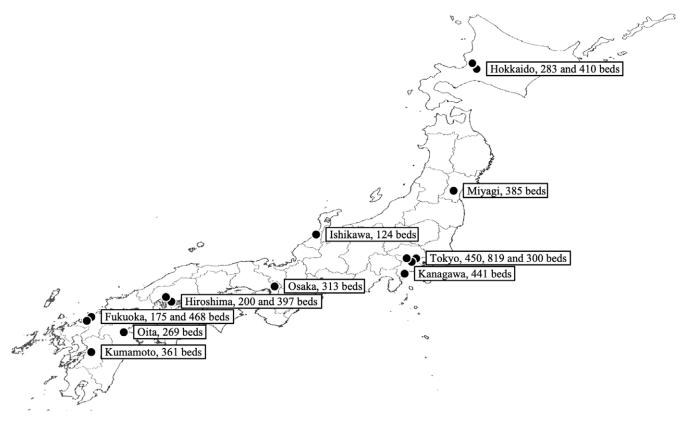


Figure 1. Location and bed capacity of surveyed facilities. Note: Created by editing the Digital Topographic Map 25000 of Geospatial Information Authority of Japan.

and wounds, bile, endotracheal aspirates, drainage fluids, joint fluids, and stool. If *P. aeruginosa* was found more than once in the same patient, the strains found within 3 months of the first visit were considered the same strain. A strain was determined as susceptible or resistant according to the Clinical and Laboratory Standards Institute M100-S22 (2012) criteria embedded in the J-SIPHE surveillance platform, with intermediate resistance classified as resistant. The breakpoints for meropenem against *P. aeruginosa* remained unchanged through M100-S33 (2023), ensuring consistent interpretation of susceptibility throughout the study period.<sup>25</sup> Following the J-SIPHE platform specifications, data were treated as missing when the number of *P. aeruginosa* isolates was <10 in a specified period.

# Statistical analysis

Each antimicrobial use indicator and the carbapenem susceptibility rate for every 6-month period were plotted for each hospital. Spearman's rank correlation coefficient was used to analyze the relationships between them. For sensitivity analysis, we performed additional analyses after removing outliers identified using the Smirnov–Grubbs test and conducted beta regression to account for the upper limit (100%) of susceptibility rates. To determine cutoff values for AHI and mAHI predicting 80% or 90% carbapenem susceptibility, the area under the curve (AUC) analysis with receiver operating characteristic (ROC) curves was used. The accuracy of predicting carbapenem susceptibility using AHI and mAHI was compared using DeLong's test for the 2 correlated ROC curves. The optimal cutoff values were determined using Youden's index (sensitivity + specificity - 1). The hospitals were divided into 3 groups based on mAHI tertiles. The differences in hospital functions, composition of the ASP team, and activities among these groups were explored using the Kruskal–Wallis test for multiple comparisons. For betweengroup comparisons, the Mann–Whitney test was applied with Bonferroni correction for multiple testing. Fisher's exact test was used for categorical variables.

All statistical analyses were performed using R version 4.4.2 with Rcmdr (version 2.9-5) and betareg (version 3.2-1) packages for sensitivity analyses. A two-sided P value < .05 was considered statistically significant.

# Ethical considerations

This study was approved by the Ethics Committee of Hirakata Kosai Hospital (2023-016), and all participating institutions provided informed consent. Our study relied on an antimicrobial and bacterial database separate from patient details; therefore, direct consent from individual patients was deemed unnecessary.

# Results

### Implementation of ASPs

Among the 15 facilities surveyed, the median number of beds was 361 (interquartile range: 273–425), and 10 facilities (66.7%) had an in-hospital bacteriology laboratory (Figure 1). Physicians were the most common members of the ASP teams (median = 2), followed by nurses, laboratory technicians, and pharmacists. Pharmacists had the highest number of FTEs (0.50) compared with that of other occupations (0.10–0.15) (Table 2). All facilities had a notification

 Table 2.
 Composition of members and full-time equivalents (FTEs) in antimicrobial stewardship programs teams

	Physicians	Nurses	Laboratory technicians	Pharmacists
Participants	2.0 (1.0-2.0)	2.0 (1.0–2.0) 1.0 (1.0–2.0) 1.0 (1.0–2.0) 1		1.0 (1.0-2.5)
Qualified	1.0 (0.5–1.0)	1.0) 1.0 (1.0–1.5) 0 (0–1.0)		1.0 (1.0-1.0)
FTEs	0.10 (0.03–0.20)	0.15 (0.04–0.40)	0.10 (0.03–0.36)	0.50 (0.23–0.99)

Note. FTEs, full-time equivalents, 40 hours per week considered as 1.0.

Values are expressed as medians (interquartile ranges).

**Table 3.** Surveillance systems for prescribing antipseudomonal agents

	Carbapenems	Penicillins	Cephalosporins	Quinolones
Prior authorization	0 (0 %)	0 (0 %)	1 (6.7 %)	1 (6.7 %)
Notification	15 (100 %)	8 (53.3 %)	6 (40.0 %)	3 (20.0 %)
PAF	10 (66.7 %)	9 (60 %)	7 (46.7 %)	5 (33.3 %)

Note. PAF, prospective audit and feedback.

system for carbapenems, and PAF was also practiced in 66.7% of the facilities (Table 3).

# Correlation between P. aeruginosa carbapenem susceptibility rates and antimicrobial use indicators

Data were collected from 15 facilities for 6 periods each, totaling 79 periods after excluding 11 periods with missing drug susceptibility data. The analysis showed that the DDDs and DOTs of all antipseudomonal agents were not significantly correlated with the carbapenem susceptibility rates in *P. aeruginosa* for either indicator (Figure 2A, 2B). This was also true when specific types of antimicrobials were analyzed (Supplementary Figure 1). Although no significant correlation was found with the AHI, a significant correlation ( $\rho = 0.261$ , P = .02) was observed between the mAHI and carbapenem susceptibility (Figure 2C, 2D). These relationships remained consistent in sensitivity analyses using both outlier removal and beta regression (Supplementary Tables S1 and S2).

# Comparison of the accuracy of AHI and mAHI in predicting carbapenem susceptibility

The mAHI demonstrated significantly higher accuracy than AHI in predicting a carbapenem susceptibility rate of 90% in *P. aeruginosa* (AUC: 0.75 vs 0.58, P < .01) (Figure 3A). However, there was no significant difference in predictive accuracy for an 80% susceptibility rate between the mAHI and AHI (AUC: 0.72 vs 0.36, P = .11) (Figure 3B). The mAHI cutoff values predicting 90% and 80% carbapenem susceptibility were both 0.765, with sensitivities of 67.7% and 60.8% and specificities of 76.5% and 80.0%, respectively.

# Differences in ASP implementation based on mAHI cutoff values

Facilities were divided into 3 groups based on mAHI values: low (<0.765), middle (0.765-0.825), and high (>0.825). No statistically significant differences in ASP implementation were observed among these groups (Table 4). Although not statistically significant, the high mAHI group showed higher PAF implementation rates for carbapenems (80.0%), penicillins (80.0%), and

quinolones (60.0%). In this group, FTEs were lower for all occupations (0.03) except pharmacists (0.8).

# Discussion

This study, conducted in 15 community hospitals in Japan, revealed a significant correlation between the mAHI and carbapenem susceptibility in *P. aeruginosa*. The cutoff value of the mAHI for predicting susceptibility rates of 80% and 90% was 0.765. In the high mAHI group (>0.825), despite high PAF implementation rates, FTEs remained low for all occupations except pharmacists.

In this survey conducted across multiple facilities in various regions, no statistical correlation was found between the DDDs or DOTs of antipseudomonal agents and carbapenem susceptibility in P. aeruginosa. This finding contrasts with the results of other studies conducted in single facilities or specific regions.<sup>15,17,19,26–30</sup> Antipseudomonal agents are widely used in departments specializing in the care of immunocompromised patients, such as those in intensive care units or undergoing transplants or tumor treatments.31,32 A significant difference in the amount and duration of use of these antimicrobials between tertiary and community hospitals has been reported.<sup>33,34</sup> Moreover, the drug susceptibility of P. aeruginosa varies significantly across geographical regions.<sup>14</sup> Although DDDs and DOTs are suitable indicators for assessing temporal trends within a single facility, they may not be appropriate for comparing facilities of different sizes and locations or for setting common target values.

Other single-facility studies found a correlation between carbapenem susceptibility in *P. aeruginosa* and both the AHI and mAHI; however, it was not clear which was superior.<sup>13,16</sup> In this multi-facility study, the mAHI showed a larger AUC value than the AHI for predicting carbapenem susceptibility. This difference may reflect the underlying assumptions of each index: The AHI assumes the uniform use of carbapenems, penicillins, cephalosporins, and quinolones,<sup>14,16</sup> while the mAHI assumes a 10% limit for the use of quinolones, with the remaining 3 classes used uniformly at 30%.<sup>32,33</sup> The use of quinolones as injectable antibiotics is reported to be 23% in the United States and 12.4% in Japan.<sup>16,33,34</sup> Therefore, in Japan, using the mAHI as a benchmark may reflect actual usage rates more closely than using the AHI. Despite potential confounding factors, this study found a

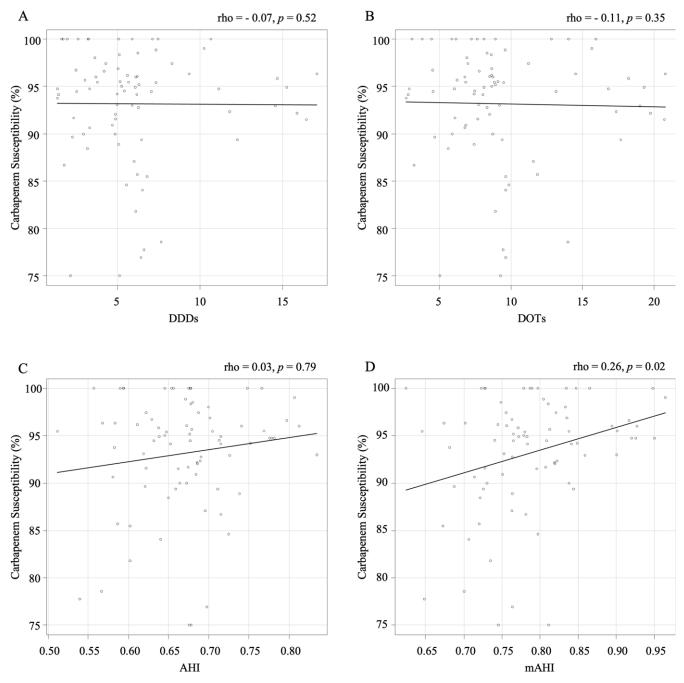


Figure 2. Correlation between various antimicrobial usage indicators and the carbapenem susceptibility rate in *P. aeruginosa*. A: Carbapenem susceptibility rate versus DDDs. B: versus DOTs. C: versus AHI. D: versus mAHI.

Note: AHI, antibiotic heterogeneity index; DDDs, defined daily doses; DOTs, days of therapy; mAHI, modified antibiotic heterogeneity index.

statistically significant correlation between the carbapenem susceptibility rate of *P. aeruginosa* and mAHI, suggesting that mAHI may be a more suitable indicator for facilities in Japan. Further research is needed to investigate how the relationship between mAHI and susceptibility is maintained across different ranges of antimicrobial use (ie, high and low DOTs).

Regarding the differences in ASP implementation among the 3 mAHI groups, although the number of facilities was insufficient for statistical evaluation, the high mAHI group showed the highest rates of PAF implementation for antipseudomonal agents excluding cephalosporins. The PAF reduces the selection rate and usage days of the targeted drugs.<sup>22,23</sup> Overreliance on a single antimicrobial agent can lead to drug resistance.<sup>32,35</sup> Therefore, by implementing PAF for high-DOT antipseudomonal agents, it may be possible to increase the mAHI and contribute to the suppression of resistance development. Notably, the high mAHI group achieved better balanced antimicrobial use despite lower FTE values, except for pharmacists. This suggests that effective ASP implementation may depend more on well-structured PAF interventions led by pharmacists than on the total number of FTEs. Focusing on

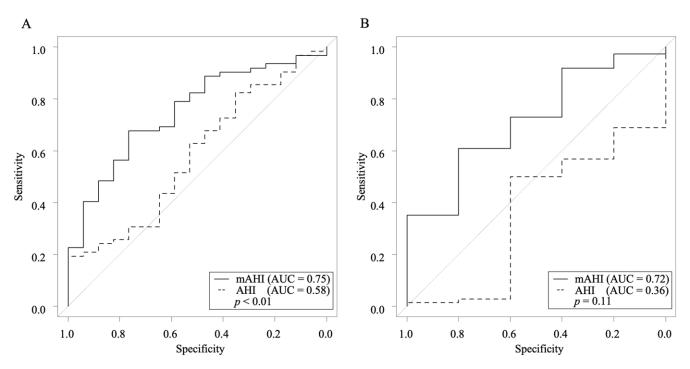


Figure 3. Comparison of the predictive accuracy of mAHI and AHI for carbapenem susceptibility rates in *P. aeruginosa*. A: 90% susceptibility. B: 80% susceptibility. *Note:* AHI, antibiotic heterogeneity index; AUC, area under the curve, mAHI, modified antibiotic heterogeneity index.

targeted PAF activities might be a key strategy for achieving balanced antimicrobial use and maintaining high mAHI values.

A study conducted using real-world data requires careful interpretation of findings. This study shows that DDDs and DOTs do not correlate with carbapenem susceptibility in *P. aeruginosa*. However, this is limited to actual usage. Therefore, the assumption that DDDs and DOTs can increase indefinitely without adverse effects as long as the mAHI is maintained is incorrect. From the perspective of individual facilities, efforts to reduce the DOTs of antipseudomonal agents should be considered. Moreover, it is important to compare the mAHI across multiple facilities to ensure the balanced use of these antimicrobials without bias toward specific drugs.

This study has 3 major limitations related to its data source. First, the J-SIPHE database was compiled based on the information of medical fee reimbursement, which may contain slight discrepancies from the actual dosages. For instance, injectable antibiotics prescribed by dentists, which are not included in this data source, may have resulted in an underestimation of dosages. Second, although all 15 facilities in this study met the standards for type 1 infection prevention and control reimbursement, ensuring a consistent level of infection control practices, quantitative indicators, such as hand hygiene compliance rates, were not included in our analysis. Third, we could not distinguish between community- and hospital-acquired P. aeruginosa infections. Although hospital-acquired infections are typically defined as those occurring 48 hours or more after admission, the J-SIPHE platform does not include information about the timing of bacterial cultures. The emergence of antimicrobial-resistant organisms is influenced by 3 key factors: antimicrobial use patterns, infection control practices, and community resistance rates. Future large-scale studies using Japanese surveillance systems would benefit from mechanisms to collect and differentiate these critical pieces of information.

This study revealed that the mAHI, which serves as an indicator of antimicrobial use, correlates with carbapenem susceptibility in *P. aeruginosa* across various hospital settings. Evaluating the mAHI as part of the ASPs is expected to be beneficial for managing the proper use of antimicrobials.

**Supplementary material.** To view supplementary material for this article, please visit https://doi.org/10.1017/ash.2024.486.

**Data availability statement.** We obtained our data from J-SIPHE, operated by the AMR Clinical Reference Center. Therefore, these data are not publicly available. If other researchers wish to use the data, they need to apply to the AMR Clinical Reference Center.

Acknowledgments. We thank the staff of the Infection Control Departments of Sapporo Medical Center, Tonan Hospital, Tohoku Kosai Hospital, Tachikawa Hospital, Toranomon Hospital, Toranomon Hospital Kajigaya, Hokuriku Hospital, Hirakata Kohsai Hospital, Hiroshima Kinen Hospital, Chihaya Hospital Hamanomachi Hospital, Shin Beppu Hospital, Kumamoto Chuo Hospital, Hiratsuka Kyosai Hospital, and Kure Kyosai Hospital for their cooperation in registering data on the use of antimicrobial agents and detection of bacteria.

**Financial support.** SK received grants from Daiichi Sankyo Company, Ltd., Taiho Pharmaceutical Company Ltd., and Otsuka Pharmaceutical Factory, Inc., Kowa Company Ltd., the Japan Pharmaceutical Association, and the Japan Society for the Promotion of Science. RI received grants from Kowa Company Ltd., the Japan Pharmaceutical Association, and the Japan Society for the Promotion of Science. YM received grants from Pfizer Japan Inc., Kowa Company Ltd., the Japan Pharmaceutical Association, the Japan Society for the Promotion of Science, and the Ministry of Health, Labour and Welfare. None were reported in the public, commercial, or not-for-profit sectors.

**Competing interests.** YM is a board member of the Japanese Society of Hospital Pharmacists and Japanese Society for Infection Prevention and Control and a committee member of the AMR Clinical Reference Center. The other authors have no conflicts of interest to declare. All authors have submitted the ICMJE Form for Disclosure of Potential Conflicts of Interest.

Table 4.	Differences in ASPs implementation	based on the modified antibiotic heterogeneity index (mAHI) values	
----------	------------------------------------	--	--

	Low-mAHI (<0.765) (n = 5)	Middle-mAHI (0.765–0.825) (n = 5)	High-mAHI (>0.825) (n = 5)	P value	
Bed size <sup>a</sup>	361 (283–410)	368 (263–450)	313 (300–396)	0.878	
In-hospital bacteriology laboratory	3 (60.0 %)	4 (80.0 %)	3 (60.0 %)	1.00	
Participants <sup>a</sup>					
Physicians	2 (1-2)	2 (2–2)	1 (1-1)	0.172	
Nurses	1 (1-2)	2 (1–2)	1 (1-1)	0.459	
Laboratory technicians	2 (1–2)	1 (1–2)	1 (1-1)	0.090	
Pharmacists	2 (2–3)	1 (1-1)	1 (1-3)	0.193	
Qualified <sup>a</sup>					
Physicians	1 (1-1)	1 (1-1)	1 (0-1)	0.533	
Nurses	1 (1-1)	1 (1–2)	1 (1-1)	0.728	
Laboratory technicians	0 (0-0)	1.0 (0-1)	0 (0-0)	0.326	
Pharmacists	1 (1-1)	1 (1-1)	1 (1-1)	0.842	
FTEs <sup>a</sup>	2.48 (1.56-2.90)	1.13 (0.65–1.26)	1.03 (0.28–1.03)	0.084	
Physicians	0.20 (0.10-0.20)	0.10 (0.05–0.23)	0.03 (0.03–0.05)	0.116	
Nurses	0.20 (0.13-1.00)	0.30 (0.15–0.50)	0.03 (0.03–0.05)	0.062	
Laboratory technicians	0.33 (010-0.50)	0.10 (0.05–0.40)	0.03 (0.03-0.03)	0.069	
Pharmacists	0.98 (0.50-1.13)	0.33 (0.15–0.40)	0.80 (0.19-1.00)	0.195	
Prior authorization or notification					
Carbapenems	5 (100 %)	5 (100 %)	5 (100 %)	NA	
Penicillins	3 (60.0 %)	2 (40.0 %)	3 (60.0 %)	1.00	
Cephalosporins	2 (40.0 %)	3 (60.0 %)	2 (40.0 %)	1.00	
Quinolones	1 (20.0 %)	1 (20.0 %)	2 (40.0 %)	1.00	
PAF					
Carbapenems	2 (40.0 %)	4 (80.0 %)	4 (80.0 %)	0.50	
Penicillins	2 (40.0 %)	3 (60.0 %)	4 (80.0 %)	0.80	
Cephalosporins	3 (60.0 %)	1 (20.0 %)	2 (40.0 %)	0.80	
Quinolones	1 (20.0 %)	1 (20.0 %)	3 (60.0 %)	0.50	

Note. ASP, antimicrobial stewardship program; FTEs, full-time equivalents, 40 hours per week considered as 1.0; PAF, prospective audit and feedback. <sup>a</sup>Median values (interquartile ranges).

#### References

- 1. Aljeldah MM. Antimicrobial resistance and its spread is a global threat. *Antibiotics (Basel)* 2022;11:1082.
- 2. Prestinaci F, Pezzotti P, Pantosti A. Antimicrobial resistance: a global multifaceted phenomenon. *Pathog Glob Health* 2015;109:309–318.
- Salam MA, Al-Amin MY, Salam MT, et al. Antimicrobial resistance: a growing serious threat for global public health. *Healthcare (Basel)* 2023;11:1946.
- Tacconelli E, Carrara E, Savoldi A, *et al.* Discovery, research, and development of new antibiotics: the WHO priority list of antibiotic-resistant bacteria and tuberculosis. *Lancet Infect Dis* 2018;18:318–327.
- Reyes J, Komarow L, Chen L, et al. Global epidemiology and clinical outcomes of carbapenem-resistant *Pseudomonas aeruginosa* and associated carbapenemases (POP): a prospective cohort study. Lancet Microbe 2023;4:e159–e170.
- The Government of Japan. National Action Plan on Antimicrobial Resistance (AMR) 2023-2027, 2023. https://www.mhlw.go.jp/content/ 10900000/001096228.pdf. Accessed November 1, 2024.
- Doron S, Davidson LE. Antimicrobial stewardship. Mayo Clin Proc 2011;86:1113–1123.
- File Jr TM, Srinivasan A, Bartlett JG. Antimicrobial stewardship: importance for patient and public health. *Clin Infect Dis* 2014;59 (Suppl. 3):S93–S96.

- MacDougall C, Polk RE. Antimicrobial stewardship programs in health care systems. *Clin Microbiol Rev* 2005;18:638–656.
- Tinker NJ, Foster RA, Webb BJ, Haydoura S, Buckel WR, Stenehjem EA. Interventions to optimize antimicrobial stewardship. *Antimicrob Steward Healthc Epidemiol* 2021;1:e46.
- 11. Barlam TF, Cosgrove SE, Abbo LM, *et al.* Implementing an antibiotic stewardship program: Guidelines by the Infectious Diseases Society of America and the Society for Healthcare Epidemiology of America. *Clin Infect Dis* 2016;62:e51–e77.
- Centers for Disease Control and Prevention. Core elements of hospital antibiotic stewardship programs. 2019. https://www.cdc.gov/antibiotic-use/ healthcare/pdfs/hospital-core-elements-H.pdf. Accessed April 1, 2024.
- Sandiumenge A, Diaz E, Rodriguez A, *et al.* Impact of diversity of antibiotic use on the development of antimicrobial resistance. *J Antimicrob Chemother* 2006;57:1197–1204.
- 14. Ueda T, Takesue Y, Nakajima K, *et al.* Correlation between antimicrobial resistance and the hospital-wide diverse use of broad-spectrum antibiotics by the antimicrobial stewardship program in Japan. *Pharmaceutics* 2023;15:518.
- Kallel H, Mahjoubi F, Dammak H, et al. Correlation between antibiotic use and changes in susceptibility patterns of *Pseudomonas aeruginosa* in a medical-surgical intensive care unit. *Indian J Crit Care Med* 2008;12:18–23.

- Takesue Y, Nakajima K, Ichiki K, *et al.* Impact of a hospital-wide programme of heterogeneous antibiotic use on the development of antibiotic-resistant Gram-negative bacteria. J Hosp Infect 2010;75:28–32.
- El-Basst R, Saliba S, Saleh L, *et al.* The effect of decreased antipseudomonal drug consumption on *Pseudomonas aeruginosa* incidence and antimicrobial susceptibility profiles over 9 years in a Lebanese tertiary care center. *Antibiotics (Basel)* 2023;12:192.
- Shortridge D, Gales AC, Streit JM, Huband MD, Tsakris A, Jones RN. Geographic and temporal patterns of antimicrobial resistance in *Pseudomonas aeruginosa* over 20 years from the SENTRY Antimicrobial Surveillance Program, 1997-2016. *Open Forum Infect Dis* 2019;6:S63–S68.
- Kagami K, Ishiguro N, Iwasaki S, *et al.* Correlation between antibiotic use and antibiotic resistance: a multicenter study using the Japan Surveillance for Infection Prevention and Healthcare Epidemiology (J-SIPHE) system in Hokkaido, Japan. *Am J Infect Control* 2023;51:163–171.
- 20. Tasaka Y, Uchikura T, Hatakeyama S, *et al.* Evaluation of hospital pharmacists' activities using additional reimbursement for infection prevention as an indicator in small and medium-sized hospitals. *J Pharm Health Care Sci* 2024;10:6.
- 21. National Center for Global Health and Medicine, AMR Clinical Reference Center. Japan Surveillance for Infection Prevention and Healthcare Epidemiology Annual Report 2021. 2022. https://j-siphe.ncgm.go.jp/files/ JSIPHE\_AnnualReport\_2021en.pdf. Accessed November 1, 2024.
- Chung GW, Wu JE, Yeo CL, Chan D, Hsu LY. Antimicrobial stewardship: a review of prospective audit and feedback systems and an objective evaluation of outcomes. *Virulence* 2013;4:151–157.
- 23. Yamaguchi R, Yamamoto T, Okamoto K, *et al.* Prospective audit and feedback implementation by a multidisciplinary antimicrobial stewardship team shortens the time to de-escalation of anti-MRSA agents. *PLoS One* 2022;17:e0271812.
- Reed EE, Stevenson KB, West JE, Bauer KA, Goff DA. Impact of formulary restriction with prior authorization by an antimicrobial stewardship program. *Virulence* 2013;4:158–162.
- 25. Clinical and laboratory standards institute. Performance standards for antimicrobial susceptibility testing; twenty-second informational supplement. CLSI document M100-S22 Wayne, Pa, 2012.

- 26. Kagami K, Ishiguro N, Iwasaki S, *et al.* Correlation between antibiotic use and resistance of gram-negative bacteria at a university hospital in Japan from 2013 to 2021: a study using the Japan Surveillance for Infection Prevention and Healthcare Epidemiology (J-SIPHE) system. *Eur J Hosp Pharm.* Published online July 12, 2023. doi: 10.1136/ejhpharm-2023-003797
- 27. Álvarez-Lerma F, Olaechea-Astigarraga P, Gimeno R, *et al.* Changes of resistance rates in *Pseudomonas aeruginosa* strains are unrelated to antimicrobial consumption in ICU populations with invasive device-related infection. *Med Intensiva* 2020;44:399–408.
- Mladenovic-Antic S, Kocic B, Velickovic-Radovanovic R, et al. Correlation between antimicrobial consumption and antimicrobial resistance of *Pseudomonas aeruginosa* in a hospital setting: a 10-year study. J Clin Pharm Ther 2016;41:532–537.
- 29. Huang HW, Liu HY, Chuang HC, et al. Correlation between antibiotic consumption and resistance of *Pseudomonas aeruginosa* in a teaching hospital implementing an antimicrobial stewardship program: a longitudinal observational study. *J Microbiol Immunol Infect* 2023;56:337–343.
- Xu J, Duan X, Wu H, Zhou Q. Surveillance and correlation of antimicrobial usage and resistance of Pseudomonas aeruginosa: a hospital populationbased study. *PLoS One.* 2013;8:e78604.
- Elmassry MM, Colmer-Hamood JA, Kopel J, San Francisco MJ, Hamood AN. Anti-Pseudomonas aeruginosa vaccines and therapies: an assessment of clinical trials. *Microorganisms* 2023;11:916.
- 32. Kunz Coyne AJ, El Ghali A, Holger D, Rebold N, Rybak MJ. Therapeutic strategies for emerging multidrug-resistant *Pseudomonas aeruginosa*. *Infect Dis Ther* 2022;11:661–682.
- 33. Morosawa M, Ueda T, Nakajima K, *et al.* Comparison of antibiotic use and antibiotic resistance between a community hospital and tertiary care hospital for evaluation of the antimicrobial stewardship program in Japan. *PLoS One.* 2023;18:e0284806.
- Goodman KE, Cosgrove SE, Pineles L, et al. Significant regional differences in antibiotic use across 576 US hospitals and 11 701 326 adult admissions, 2016-2017. Clin Infect Dis 2021;73:213–222.
- Murugaiyan J, Kumar PA, Rao GS, et al. Progress in alternative strategies to combat antimicrobial resistance: focus on antibiotics. Antibiotics (Basel) 2022;11:200.