Witnessing substance use increases same-day antisocial behavior among at-risk adolescents: Gene–environment interaction in a 30-day ecological momentary assessment study

MICHAEL A. RUSSELL,^{*a*} LIN WANG,^{*b*} AND CANDICE L. ODGERS^{*b*} ^{*a*}Pennsylvania State University; and ^{*b*}Duke University

Abstract

Many young adolescents are embedded in neighborhoods, schools, and homes where alcohol and drugs are frequently used. However, little is known about (a) how witnessing others' substance use affects adolescents in their daily lives and (b) which adolescents will be most affected. The current study used ecological momentary assessment with 151 young adolescents (ages 11–15) to examine the daily association between witnessing substance use and antisocial behavior across 38 consecutive days. Results from multilevel logistic regression models indicated that adolescents were more likely to engage in antisocial behavior on days when they witnessed others using substances, an association that held when substance use was witnessed inside the home as well as outside the home (e.g., at school or in their neighborhoods). A significant Gene × Environment interaction suggested that the same-day association between witnessing substance use and antisocial behavior was significantly stronger among adolescents with, versus without, the dopamine receptor D4 seven repeat (*DRD4-7*R) allele. The implications of the findings for theory and research related to adolescent antisocial behavior are discussed.

Many adolescents are embedded in schools, neighborhoods, and homes where alcohol and drugs are commonly used. A nationally representative survey found that 60% percent of high school students and 32% of middle school students in the United States attend schools where students use or sell drugs on campus grounds; and 52% of high school students say they know of a place on or near school grounds where they can go to drink, smoke, or get high (National Center on Addiction and Substance Use at Columbia University, 2012). Nearly 16% of high school seniors also report that they witness drug sales in their neighborhoods "a few times per year," and nearly 8% say that they see drug sales "almost every day" (Duncan, Palamar, & Williams, 2014). Witnessing substance use at home is also common, as approximately 1 in 10 (or 7.5 million) children under the age of 18 in the United States live with a parent suffering from an alcohol use disorder (Substance

Address correspondence and reprint requests to: Candice L. Odgers, Department of Public Policy, Psychology and Neuroscience, 218 Rubenstein Hall, Duke University, Durham, NC 27708; E-mail: candice.odgers@duke. edu. Abuse and Mental Health Services Administration, 2013), and 1 in 5 adult Americans have grown up with a relative suffering from alcohol problems (American Academy of Child & Adolescent Psychiatry, 2011).

Youth who grow up in families and communities characterized by high levels of alcohol and drug use are at increased risk for a wide range of problems, such as emotional and behavioral problems during childhood and adolescence (Chassin, Rogosch, & Barrera, 1991; Edwards, Eiden, Colder, & Leonard, 2006; Sher, 1997), substance use during adolescence (Chassin, Pillow, Curran, Molina, & Barrera, 1993; Duncan et al., 2014; National Center on Addiction and Substance Use at Columbia University, 2012), and substance use disorder, criminality, and mental health problems in adulthood (Anda et al., 2002; Harter, 2000). Although being embedded in homes and communities characterized by high substance use is consistently associated with poor outcomes among adolescents, it is unclear whether being exposed to these substance-use contexts, per se, plays a causal role in predicting adolescents' poor outcomes. Moreover, much less is known about whether witnessing others' substance use influences young adolescents' behavior in the moment and whether these types of exposures are more strongly associated with problem behavior for some adolescents versus others.

In the current study, we examine how witnessing others using alcohol or drugs in daily life is associated with antisocial behavior among young adolescents (ages 11–15) growing up in highrisk families. Using ecological momentary assessment (EMA) via mobile phone surveys, we tested whether young adolescents were more likely to engage in antisocial behavior on days when

The miLife Study was supported through funding awarded to Candice Odgers from the William T. Grant Foundation and the Verizon Foundation. Support is provided by Awards T32 DA017629 and P50 DA010075 from the National Institute on Drug Abuse (to M.A.R.). We are also grateful for the support of the University of California Athletics Department. Genotyping costs were supported through the Institute for Translational and Clinical Science and by the National Center for Research Resources and the National Center for Advancing Translational Sciences, National Institutes of Health, through Grant UL1 TR000153. The content is solely the responsibility of the authors and does not necessarily represent the official views of the National Institute on Drug Abuse or the National Institutes of Health.

they witnessed (vs. did not witness) others using substances, including alcohol and other drugs, in their homes, schools, and communities. We asked two specific questions.

Question 1: Are young adolescents more likely to engage in antisocial behavior on days when they witness others using substances?

Question 2: Is the daily association between witnessing substance use and engaging in antisocial behavior stronger for young adolescents with, versus without, the dopamine receptor D4 seven repeat (*DRD4-7*R) allele?

We provide background and rationale for each of these questions below.

Question 1

Many adolescents are exposed to peers, family members, and others in their community who are using alcohol and other drugs (Duncan et al., 2014; Grant, 2000; National Center on Addiction and Substance Use at Columbia University, 2012). This is especially true for adolescents living in low-income areas (Crum, Lillie-Blanton, & Anthony, 1996; Storr, Chen, & Anthony, 2004). Numerous studies have shown that growing up in high substance-use contexts is associated with antisocial behavior among children and adolescents (Chassin et al., 1991; Hill & Muka, 1996; Loukas, Zucker, Fitzgerald, & Krull, 2003; Sher, 1997; Sher, Walitzer, Wood, & Brent, 1991). Youth with persistent and high levels of antisocial behavior tend to live in families with higher rates of substance use problems and dependency (Fergusson, Horwood, & Nagin, 2000; Odgers et al., 2008). They also tend to be embedded in peer groups and other settings where alcohol and drugs are readily available, and where witnessing others using substances is common (Dishion & Patterson, 2006; Fergusson et al., 2000).

For the most part, however, prior research has considered exposure to family members' or peers' substance use as a *static* risk marker for children's antisocial behavior, testing whether youth who are embedded in high substance-use contexts at one point in their lives show greater involvement in antisocial behavior, and/or other problems, later on (e.g., Anda et al., 2002; Chassin et al., 1991). Fewer studies have tested for a more dynamic or proximal association between witnessing others' substance use and antisocial behavior in adolescents' daily lives, such as whether adolescents are more likely to engage in antisocial behavior on days when they do versus do not witness others using substances. These types of within-individual comparisons allow for stronger tests of the causal role of substance-use contexts on adolescent antisocial behavior because each adolescent is compared to himself or herself across "exposure" versus "nonexposure" days. These within-person dynamic tests of the association between witnessing substance use and adolescents' antisocial behavior are important because it is possible, and likely, that the preexisting characteristics of adolescents and their families, the effects of exposure contexts themselves, may drive these associations. For example, in the

home, the association between witnessing substance use exposure contexts and adolescent antisocial behavior may be explained by *familial or genetic confounding*, a shared liability (genetic or otherwise) that predicts greater exposure (i.e., witnessing others' substance use more frequently) as well as more frequent involvement in antisocial behavior (for a review, see Jaffee, Strait, & Odgers, 2012). Genetically informative research designs have provided evidence of familial confounding, showing that at least part of the association between parental substance use problems and offspring antisocial behavior can be explained by a common genetic liability (see, e.g., Haber, Jacob, & Heath, 2005; Waldron, Martin, & Heath, 2009). Likewise, outside the home, studies of the association between deviant peer affiliation and adolescent antisocial behavior have shown that this association may be partially driven by a process known as social selection, whereby adolescents who are already prone to antisocial behavior selectively affiliate with peers who engage in deviant behaviors, including substance use and delinquency (Burt, McGue, & Iacono, 2009; Kendler, Jacobson, Myers, & Eaves, 2008).

Despite prior evidence of familial confounding and social selection, evidence also shows that exposure to substance-use contexts may have environmentally mediated effects on adolescents' antisocial behavior. For example, a longitudinal study by Hussong, Huang, Curran, Chassin, and Zucker (2010) provided evidence that within-person increases in fathers' alcohol-related problems were associated with within-person increases in children's externalizing behavior during the same interval of time (but only in maternal vs. paternal reports of children's externalizing behavior). Similarly, support for an environmental effect of peer deviance on child antisocial behavior has been documented across numerous studies that have used quasi-experimental designs and/or statistical innovations to facilitate causal inferences (see review by Jaffee et al., 2012).

To our knowledge, however, no research to date has tested whether witnessing others using alcohol and drugs in daily life influences adolescents' antisocial behavior and, more specifically, whether this type of exposure is associated with daily changes in young adolescents' behavior. There are a number of reasons to believe that being in the presence of others using substances, both outside and inside of the home, could trigger involvement in antisocial behavior among young adolescents. For example, given that adolescents spend the majority of their free time in unstructured activities, often with peers (Larson, 2001), witnessing substance use *outside the home* (i.e., in the school or the neighborhood) may suggest that the adolescent is in the company of peers who may be engaging in substance use and other deviant or rule-breaking activities. Deviant peer affiliation is known to increase adolescents' likelihood of antisocial behavior through deviancy training processes, such as modeling of risk behavior, deviant talk and verbal rehearsal of deviant activities, and positive reinforcement of deviant behavior (e.g., Dishion, 2000; Dishion, McCord, & Poulin, 1999; Dishion, Spracklen, Andrews, & Patterson, 1996). Moreover, evidence shows that simply being in the company of peers increases adolescents' propensity for engaging in risky activities (Gardner & Steinberg, 2005), which may include antisocial behaviors. In contrast, witnessing substance use *inside the home* may facilitate adolescent engagement in antisocial behavior and rule violation through lax parenting and family stress pathways (e.g., Chassin et al., 1991, 1993). These processes may explain why substance use environments could trigger adolescents' engagement in antisocial behavior, and therefore motivate our tests of the association between witnessing substance use and adolescents' antisocial behavior at the daily level.

Question 2

For some adolescents, the risk associated with witnessing others' substance use will be greater than for others. There is substantial individual variation in the outcomes associated with parental alcoholism (Harter, 2000) as well as the effects of peer substance use (e.g., Urberg, Luo, Pilgrim, & Degirmencioglu, 2003). Models of Person \times Environment interaction, such as stress-vulnerability models of substance use (e.g., Sinha, 2001), the diathesis–stress model of psychopathology (Monroe & Simons, 1991), and differential susceptibility models of development (Ellis, Boyce, Belsky, Bakermans-Kranenburg, & van IJzendoorn, 2011) suggest that this individual variation can be explained by a wide variety of individual-level characteristics, such as temperament, family history, early environment, and genetics. These characteristics are thought to confer vulnerability for environmental effects on developmental outcomes, such as antisocial behavior, by making some youth more sensitive to environmental influences on this behavior than others. With regard to antisocial behavior, there is replicated evidence that children's susceptibility to environmental influences on antisocial behavior is partly due to genetic influences (Byrd & Manuck, 2014; Caspi et al., 2002; Rutter & Silberg, 2002), findings described as Gene \times Environment (G \times E) interactions (see reviews by Belsky et al., 2009; Caspi & Moffitt, 2006; Dick, 2011).

In the present study, we test for a $G \times E$ interaction in adolescents' daily lives by asking whether the presence of a specific genetic marker, the DRD4-7R gene, helps to explain some of the variation among adolescents in the daily coupling between witnessing substance use and engaging in antisocial behavior. Briefly, the DRD4 gene is located on chromosome 11 and is highly polymorphic, displaying a variable number of tandem repeats of a 48 base pair (bp) sequence located in exon 3 (Ding et al., 2002; Van Tol et al., 1992). This 48-bp sequence ranges from 2 to 11 repeats, with the 4-repeat (4R) and the 7R versions being the most common (Ding et al., 2002). The 7R allele is neurobiologically associated with reduced gene expression (Schoots & Van Tol, 2003) and lowered intracellular signaling (Asghari et al., 1995). Although there is some debate in the literature surrounding the validity of associations between DRD4-7R and behavioral outcomes (see Lusher, Chandler, & Ball, 2001), studies have shown that the DRD4-7R allele is associated with numerous externalizing spectrum outcomes, including novelty/sensation seeking (Benjamin

et al., 1996; Ebstein et al., 1996; Laucht, Becker, El-Faddagh, Hohm, & Schmidt, 2005), delinquency and anger (Dmitrieva, Chen, Greenberger, Ogunseitan, & Ding, 2011), poor inhibitory control (Congdon, Lesch, & Canli, 2008), and attentiondeficit/hyperactivity disorder (ADHD; Faraone et al., 2005). Recent neuroimaging research has also shown that the *DRD4*-7R allele is associated with increased reactivity in brain regions related to reward, such as the ventral striatum (Forbes et al., 2009). The confluence of increased reward-related reactivity and impulsivity suggests that 7R carriers may be more reactive and impulsive during risky and exciting situations, such as those in which substance use and antisocial behavior is occurring, and may be more likely to engage in these activities as a result.

Research supports the hypothesis that youth with the DRD4-7R allele may be more susceptible to environmental effects on problem behavior, in a manner consistent with $G \times E$ interaction. Four streams of evidence across naturalistic and experimental research are especially compelling. First, meta-analytic evidence suggests that youth with versus without dopamine risk genes, including the DRD4-7R allele, may be more susceptible to their social environments, displaying higher levels of externalizing behavior when environments are risky and lower levels of externalizing behavior when environments are beneficial (Bakermans-Kranenburg & van IJzendoorn, 2011). Second, findings from randomized intervention trials show that youth with versus without the DRD4-7R allele are more sensitive to interventions designed to reduce externalizing behavior and substance use, particularly if they experience high levels of parental warmth and positive discipline (Bakermans-Kranenburg, van IJzendoorn, Pijlman, Mesman, & Juffer, 2008; Cleveland et al., 2015). Third, experimental studies suggest that individuals with the DRD4-7R allele may be more sensitive to contexts where substance use cues are present, and may be more likely to crave or use substances as a result (Hutchison, LaChance, Niaura, Bryan, & Smolen, 2002; Hutchison, McGeary, Smolen, Bryan, & Swift, 2002). Fourth, and particularly important for the current study, experimental results show that young adults with the DRD4-7R allele were more likely to consume alcohol in the presence of heavy-drinking peers (Larsen et al., 2010), providing evidence that individuals with the 7R allele may be more susceptible to social influence processes leading to problem behaviors in daily life. Taken together, these studies provide compelling reasons to believe that adolescents with DRD4-7R may be more susceptible to the environmental influences on problem behavior, and that these influences may include day-to-day exposures, such as witnessing others using substances in their immediate contexts.

In the present study, we expand on previous findings where youth with *DRD4*-7R have been shown to be more sensitive to environmental influences on problem behavior by testing for a $G \times E$ interaction in adolescents' daily lives. More specifically, we test whether adolescents with versus without the *DRD4*-7R allele were more likely to engage in antisocial behavior on days when they witnessed others using substances compared to when they did not witness substance use. Although prior research has tested for $G \times E$ interactions related to antisocial behavior (see meta-analyses by Bakermans-Kranenburg & van IJzendoorn, 2011; Kim-Cohen et al., 2006), the majority of research in this area has relied on between-person comparisons, testing whether adolescents with both a risk genotype and a static environmental exposure show more antisocial behavior, on average, than adolescents who have only the risk genotype, the environmental exposure, or neither. Studies utilizing between-person comparisons in this way cannot test an important implication of Person × Environment interaction models: that "vulnerable" individuals (such those with the DRD4-7R allele) will be more reactive or responsive to high-risk environments as they experience them in their daily lives. That is, conceptualizations of Person × Environment interaction (e.g., Belsky & Pluess, 2009; Boyce & Ellis, 2005; Caspi & Moffitt, 2006; Ellis et al., 2011; Monroe & Simons, 1991; Sinha, 2001) implicitly cast the coupling between environmental risks and behavioral outcomes as a within-person, naturalistic processes, which describe how a person reacts or changes in response to changing environments. Therefore, research designs such as EMA, which can repeatedly measure the same individuals over time and in their natural contexts, are needed to (a) document these within-person processes and (b) test whether these within-person processes differ between those with vulnerability factors such as DRD4-7R and those without.

We apply EMA in the current study to leverage three important methodological strengths in our test of gene-environment interplay in daily life. First, the near real-time, naturalistic measurement of substance-use contexts and antisocial behaviors using mobile phone assessments allowed us to shorten the recall window from months/years to a single day for our adolescents, with the aim of enhancing ecological validity of exposure and behavioral measures as well as reducing recall biases (Bradburn, Rips, & Shevell, 1987; Shiffman, 2009; Shiffman, Stone, & Hufford, 2008). Second, we were able to test whether the DRD4-7R allele functioned as a moderator of the within-person processes relating witnessing substance use and engaging in antisocial behavior, an approach that more closely maps onto theories of Person × Environment interaction than studies that do not directly measure within-person processes. Third, the within-person, EMA approach applied in this study offers a natural control for passive geneenvironment correlation (rGE). Passive rGE suggests that genes may operate as third variables explaining associations between environments (witnessing substance use) and outcomes (antisocial behavior) through a common genetic liability to experience both (for discussions of rGE, see Jaffee & Price, 2007; Plomin, DeFries, & Loehlin, 1977; Rutter, Moffitt, & Caspi, 2006). By using each adolescent as his or her own "control" across time, the effects of all stable individual differences, including genetic liability, are held constant, thus ruling out passive rGE as an alternative explanation for $G \times$ E interaction findings. These methods do not, however, control for active rGE, which describes a process through which a person's genes or genetically influenced characteristics leads him

or her to select into risky environments or evoke risky behavior from others (Jaffee & Price, 2007). In the present study, we test for active *r*GE by testing whether adolescents with versus without the *DRD4*-7R gene witnessed substance use from others more frequently across the study period.

This study takes a novel approach to research on exposure to substance-use contexts, antisocial behavior, and $G \times E$ interaction in adolescents' daily lives. Using mobile phone surveys in adolescents' natural contexts, we obtained ecologically valid measures of exposure contexts and antisocial behavior, and tested (a) whether young adolescents were more likely to engage in antisocial behavior on days when they witnessed others using substances, and (b) whether the daily association between witnessing substance use and engaging in antisocial behavior was stronger for young adolescents with, versus without, the *DRD4*-7R allele.

Method

Participants

The miLife Study used EMA via mobile phones to track daily experiences, behaviors, and emotions of young adolescents (N = 151) at heightened risk for both exposure to substanceuse contexts and antisocial behavior. Adolescents were, on average, 13 years of age (with ages ranging from 11 to 15 years, SD = 0.91). Males and females were equally represented in the sample (48% female), and 43% of adolescents were identified as belonging to an ethnic minority group (non-White ethnicity). Parental reports (89% biological mother) were collected for 93% of the adolescents in the sample (n = 141). The University of California Irvine Institutional Review Board approved all measures and procedures in the study.

Procedures

Brief telephone screen. Adolescents from low socioeconomic status neighborhoods were recruited via telephone screening in collaboration with a team of recruitment specialists from the LA-Orange County Fieldworks office. The recruitment team made initial contact with potential study members by sampling from a large database containing families who resided in low-income neighborhoods and who were known to have adolescents between 12 and 14 years of age living in the household. Professionally trained recruitment specialists administered a brief screen with parents to determine their child's eligibility for the study. The recruitment strategy was designed to identify young adolescents who were at heightened risk for early exposure to substance use (witnessing or early use) and for engaging in antisocial behavior. More specifically, adolescents were invited to participate in the study if their parents reported that they had friends who were already using alcohol, had a family member living in the household with a substance use problem, had already experimented with alcohol or drugs, had one or more symptoms of ADHD, were frequently getting in trouble at home or in school, or were currently receiving failing grades in school. To be eligible to participate in the study, at least three of the six above risk factors had to be endorsed by the parent; over 70% of the adolescents in the study had four of the above six risk factors present. Adolescents' profiles of substance-exposure risk in their homes and peer groups, as well as their current levels of engagement in antisocial behavior, are described in more detail below.

Baseline assessment. Adolescents who were eligible to participate in the study were invited to attend an in-person assessment with at least one of their parents. During the visit, a description of the study procedures was provided, and parents and their children provided their consent/assent to participate in the study. In private interview rooms, both the parent and the adolescent completed a battery of self-report inventories on laptop computers.

The adolescent's baseline assessment gathered information on school performance and experiences, stressful life events, perceived socioeconomic status, substance use and exposure, mental health, connectedness with family and friends, and diet and exercise. The parent baseline assessment involved structured self-report inventories as well as a qualitative interview. Parents reported on the adolescents' substance use, mental health, pubertal development, sleep, diet, exercise, and behavior. Parents also provided information on financial hardships experienced by the family, educational and employment history, living conditions, family history of mental health problems, current and prior difficulties with substances, and neighborhood problems. Parents and adolescents each received a \$20 gift card for their participation in the baseline component of the study.

The adolescents in the miLife study were embedded in family and peer contexts that were characterized by relatively high levels of risk for witnessing substance abuse. Parent baseline reports indicated that 65% of the adolescents had a biological mother, father, or biological grandparent with a history of alcohol or drug problems. Approximately 50% of parents reported that they or their partners had a binge drinking episode in the last month, and 27% of parents reported that their substance use or their partners' substance use had caused problems for their family in the past. Adolescent reports indicated that 50% of the adolescents currently had friends who engaged in substance use (including alcohol, tobacco, or marijuana), and 33% of adolescents reported that they had previously engaged in substance use themselves, at least once (alcohol, tobacco, marijuana, Ritalin, or sniffing glue or gas). The vast majority of adolescents (77%) reported the presence of at least one conduct disorder (CD) symptom, while 50% endorsed three or more symptoms of CD (the minimum number of symptoms required for a CD diagnosis), placing this sample well above a recent population-based estimate of CD prevalence in the United States, which is approximately 9.5% (males = 12.0%, females = 7.1%; Nock, Kazdin, Hiripi, & Kessler, 2006). In addition to a heightened risk for both witnessing substance use and engaging in antisocial behavior, one in three families in the sample "occasionally" or "often" had difficulty paying for food or other necessities, 40% reported difficulties paying for bills such as insurance or heating, and 8% reported that they were currently receiving government services or assistance.

30-day EMA field study. Following the baseline assessments, adolescents were provided with smart phones that were programmed to beep three times a day for 30 consecutive days. Alarms were individually programmed to be compatible with each adolescent's normal waking hours as well as school schedules and other activities. The morning survey was scheduled between the times of 7 a.m. and 10 a.m., and took approximately 2.3 min to complete. The afternoon survey was scheduled between the hours of 2 p.m. and 5 p.m., and took on average 3.8 min to complete. Finally, the p.m. survey was scheduled between the hours of 5 p.m. and midnight, and took on average 8.3 min to complete. Each study participant was assigned a case manager who monitored the incoming data, tracked response rates, and sent a text message reminder when adolescents had missed two or more sessions in a row. Adolescents provided reports three times daily across a period of 38 days on average (SD = 13.5). The average response rate across the mobile assessment period was 92%. Adolescents were paid \$25 for each of the 4 study weeks that they completed.

Follow-up assessment. Approximately 18 months following the initial assessments, adolescents were again interviewed to assess mental health, behavior, and educational status. During this follow-up visit, adolescents were also asked to provide a saliva sample for the purpose of DNA extraction and genotyping of selected alleles, including the DRD4-7R allele. Onehundred forty-one adolescents (93% of the full sample) provided saliva samples either during this follow-up visit or via regular mail. Saliva samples were collected from adolescents using Oragene OG-500 collection tubes. Samples were stored at room temperature and transferred to a genomic facility for extraction and analysis. Genomic DNA was extracted from saliva samples using the prepIT L2P procedure (DNA Genotek). All samples were RNase treated for 15 min at 37 °C before DNA precipitation. The DNA precipitate was washed with 70% ethanol, then air dried. The DNA pellet was dissolved in nuclease-free distilled water (Qiagen). The DNA concentration was determined using a GE Nanovue Spectrophotometer.

Genotyping for the *DRD4* exon 3 VNTR polymorphism was performed using polymerase chain reaction and band size analysis. The forward primer sequence is (5'-ACCGCGACTAC GTGGTCTACTCGTC-3') and the reverse (5'-CCCGCCCCT CAGGACAGGA-3'). This amplifies a 517-bp product for the 4R allele and a 661-bp product for the 7R allele. Polymerase chain reaction products were separated on 2% agarose gel supplemented with ethidium bromide and visualized by ultraviolet transillumination. Digital images of the gels were taken, and band size was determined based on comparisons to 100-bp ladder molecular weight standards (Hyperladder IV, Bioline). From these digital images, adolescents' *DRD4* genotype was determined. Consistent with previous studies, we split adolescents into two groups: those who possessed at least one copy of the 7R allele on either chromosome versus those who did not possess a copy of the 7R allele on either chromosome. Among the 141 adolescents who provided saliva samples, 35% carried at least one copy of the 7R allele (n = 50). The prevalence of the 7R allele did not differ by gender (34.7% of males, 36.2% of females, $\chi^2 = 0.04$, p = .85) nor by ethnicity (39.0% of non-White adolescents, 32.9% of White adolescents, $\chi^2 = 0.55$, p = .46).

Measures

Witnessing substance use was measured in the evening diary at the end of each day, by asking whether adolescents saw anyone drinking or using drugs: 1 = at home, 2 = in school, 3 = intheir neighborhoods, or 4 = somewhere else (or Yes or No responses). A single indicator of witnessing substance use in any of these contexts on a given day was created by coding the day as Yes (=1) if exposure in any one of these contexts occurred, and No (=0) if substance exposure did not occur that day. Context-specific items were also created to test whether the effects of witnessing substance use differed when the exposure occurred at home, using the at home item only, versus outside the home, using a marker of whether the adolescent witnessed substance use in the neighborhood, at school, or "somewhere else." Intraclass correlation coefficients (ICCs) were calculated using linear multilevel models with no predictors, which separate the variance of the dependent variable into between- and within-person components. The ICC for witnessing substance use in any of these contexts was 0.24, indicating that 24% of the variance in witnessing substance use is between adolescents, whereas the remaining 76% of the variance was within adolescents over time. The ICC for witnessing substance use at home was 0.23, and the ICC for witnessing substance use outside the home was 0.18.

Antisocial behavior was also measured in the evening diary at the end of each day using six Yes or No items. Antisocial behavior items included aggression (e.g., "Today did you hit or hurt someone?"), vandalism (e.g., "Today did you damage someone else's property?"), and theft (e.g., "Today did you steal something that did not belong to you?"). These six items were summed to create an antisocial behavior score for each day. This score was then dichotomized so that 1 meant that the adolescent engaged in at least one of these behaviors on that day, and 0 meant that the adolescent did not engage in any antisocial behavior on that day.¹ The ICC for the dichotomous antisocial behavior indicator was 0.27, indicating that 27% of the variance in antisocial behavior was between adolescents, whereas the remaining 73% of the variance was within adolescents over time.

Analytic strategy and statistical models

The current study included daily reports nested within adolescents. Therefore, multilevel models (Raudenbush & Bryk, 2002) were used to account for this nesting and to capture effects at two levels of analysis. The first level of analysis was *within adolescents* (Level 1), where we tested whether adolescents were more likely to engage in antisocial behavior on days when they witnessed others using substances compared to themselves on days when they did not witness substance use. The second level of analysis was *between adolescents* (Level 2), where we tested whether the within-person association between witnessing substance use and antisocial behavior was greater for adolescents with versus without the *DRD4-7*R allele, as hypothesized. Models were specified according to each research question.

Question 1: Are young adolescents more likely to engage in antisocial behavior on days when they witness others using substances?

The following model was used to estimate whether adolescents were more likely to engage in antisocial behavior (ASB) on days when they witnessed others using substances, compared to themselves on days when they did not witness substance use (WSU):

$$ASB_{ij} = \beta_0 + \beta_1 (WSU_day_{ij}) + \beta_2 (WSU_person_i) + u_{0i} + u_{1i} (WSU_day_{ij}).$$
(1)

In this model, ASB_{ij} is the log odds of antisocial behavior for adolescent *i* on day *j*. Because the ASB_{ij} outcome was dichotomous, models were specified in SAS PROC GLIMMIX

Witnessing substance use and antisocial behavior measures were dichotomized for analyses because adolescents rarely reported witnessing substance use in more than one context (2.2% of days across all contexts and 1.4% of days across contexts outside the home) or engagement in more than one antisocial behavior (2.2% of days) on a given day. However, it is possible that our results would be different had we used counts of exposure contexts and antisocial behaviors versus binary indicators in our analyses. To test whether our findings were sensitive to the distribu-

tion of our variables, we also ran multilevel models using a count of antisocial behaviors as the dependent variable and counts of witnessing substance use exposure contexts for independent variables, specifying a log-linear link and a Poisson distribution in SAS PROC GLIMMIX. Witnessing substance use in any context and witnessing substance use outside the home were converted to counts for these models; witnessing substance use at home was not converted because it was measured using a binary indicator. We found two noteworthy differences in count models. First, in the $G \times E$ interaction model, the DRD4-7R × Witnessing Substance Use interaction was reduced to marginal significance (p = .057 vs. p = .005 in the logistic model). Second, in the G × E Poisson model with ethnic stratification controls, we found that significance level of the interaction between DRD4-7R and witnessing substance use was reduced to p = .059 (vs. p = .005 in the logistic model). These differences notwithstanding, the general pattern and direction of our findings remained the same in both logistic and count models. We therefore present results only from models using the dichotomized variables for witnessing substance use and antisocial behavior.

using a binomial distribution and a logit link. The WSU_day_{ii} variable is a dichotomous marker of whether adolescent *i* reported witnessing substance use on day j, where 1 =witnessed substance use and 0 = did not witness substance *use*. Its slope coefficient (β_1) is the sample average change in the log odds of antisocial behavior on days when adolescents witnessed versus did not witness substance use. The WSU person_i variable is average of the WSU day_{ii} variable, multiplied by 100, so that it represents the percentage of days that each adolescent witnessed substance use across all days of the study. When this variable is included in the model, it removes the between-person variation in the WSU_day_{ii} slope, thereby allowing the estimation of a purely within-person association between WSU_day_{ii} and antisocial behavior. The WSU_person_i variable was centered on its sample mean (M = 9.29%).

Equation 1 includes two random effects at Level 2 (between person): a random intercept u_{0i} and random slope for witnessing substance use u_{1i} (WSU day). The random intercept captures random between-person variability in adolescents' average level of antisocial behavior, whereas the random slope captures random between-person variability in adolescents' daily associations between witnessing substance use and engaging in antisocial behavior. Random intercepts and slopes were allowed to covary.² Gender and ethnic differences in the effect of witnessing substance use were tested using two-way interactions in separate models. To test the effects of witnessing substance use in specific contexts (inside vs. outside home), we also ran two separate models following the form of the multilevel model outlined in Equation 1. The first of these models estimated the effect of witnessing substance use inside the home (0 = did not witness substance use at home, 1 = witnessed substance use at home); the second model estimated the effect of witnessing substance use outside the home (0 = did not witness substance use outside the home, 1 = witnessed substance use outside the home).

One-day lagged models were also estimated to test whether witnessing substance use on the previous day predicted greater antisocial behavior on the current day. To test the predictive effect, we added *previous-day witnessing substance use* to the model specified in Equation 1, as well as a control for *previous-day antisocial behavior*. We included previous-day antisocial behavior as a covariate because this allowed us to interpret the outcome as residualized change in antisocial behavior from the previous day to the current day (Kessler & Greenberg, 1981). The same-day association between witnessing substance use and antisocial behavior was left in the model, to ensure that the 1-day lagged effect predicted antisocial behavior above and beyond the sameday association. Like the same-day effect for witnessing substance use, the 1-day lagged effect for witnessing substance use, the 1-day lagged effect for witnessing substance use was modeled as random and allowed to covary with the random intercept and the random effect for same-day witnessing substance use.

To obtain summaries of the total variance explained in our antisocial behavior outcome across models, pseudo- R^2 was calculated as the squared correlation between the binary antisocial behavior outcome and the model-predicted probabilities for antisocial behavior. This pseudo- R^2 approach to assessing variance explained is discussed in Singer and Willett (2003) with reference to multilevel models and in Pampel (2000) with reference to logistic regression. Model R^2 statistics are presented as percentage of variance explained, and were calculated in two ways: using fixed effects only (R_f^2) and using both fixed and random effects (R_{fr}^2).

Question 2: Is the daily association between witnessing substance use and engaging in antisocial behavior stronger for young adolescents with, versus without, the *DRD4-7*R allele?

We used the following model to estimate whether the daily coupling between witnessing substance use and engaging in antisocial behavior was stronger for adolescents with versus without the *DRD4-*7R allele:

$$ASB_{ij} = \beta_0 + \beta_1 (WSU_day_{ij}) + \beta_2 (DRD4-7R_i) + \beta_3 (DRD4-7R_i \times WSU_day_{ij}) + \beta_4 (WSU_person_i) + u_{0i} + u_{1i} (WSU_day_{ij}).$$
(2)

This model adds two variables to Equation 1: the *DRD4*-7R_i variable, a dichotomous marker of whether adolescent *i* carries at least one copy of the 7R allele; and the *DRD4*-7R_i × WSU_day_{ij} variable, which represents the G × E interaction testing whether the daily within-person association between witnessing substance use (WSU_day_{ij}) and antisocial behavior (ASB_{ij}) differs between adolescents with versus without the 7R allele. If the β_3 coefficient is significant in Equation 2, this suggests that adolescents with versus without the *DRD4*-7R allele may be more behaviorally reactive to witnessing substance use in daily life, and supports our G × E interaction hypothesis. The WSU_person_i variable, representing the percentage of days each adolescent witnessed substance use, was recentered on the sample mean for the 141 adolescents who provided genetic information (M = 9.25%).

^{2.} Our models also included a residual autocorrelation parameter (ρ) that estimated the nonindependence of model residuals within adolescents across time (using an autoregressive spatial power structure), as well as a scale parameter (Φ) that captured extrabinomial variation, which can result when autocorrelation is present (see Bolger & Laurenceau, 2013, for discussion). In nearly all of our models, we found evidence for both autocorrelation and extrabinomial variation in the form of underdispersion, because the variance of model residuals was significantly less than what would be expected given the binomial distribution of our antisocial behavior outcome. Although we adjust for both autocorrelation and underdispersion in all the models we present, we do not include specific estimates for these parameters in our tables or results in order to simplify presentation. Versions of Tables 2 and 5 that include estimates for autocorrelation and extrabinomial variation will be made available upon request.

		Weekend Versus Weekday		
	All Days	Weekdays	Weekend Days	
	% (N person-days)	% (N person-days)	% (N person-days)	OR^a
Witnessed SU	9.32 (4,333)	7.88 (2,565)	11.43 (1,768)	1.62***
At home	3.21 (4,325)	3.01 (2,562)	3.52 (1,763)	1.21
Outside home	7.32 (4,333)	5.77 (2,565)	9.56 (1,768)	1.84***
In the neighborhood	2.71 (4,322)	2.31 (2,559)	3.29 (1,763)	1.48**
In school	0.84 (4,299)	0.94 (2,544)	0.68 (1,755)	0.67**
Somewhere else	5.24 (4,330)	3.59 (2,563)	7.64 (1,767)	2.42***
Antisocial behavior	7.71 (4,318)	7.81 (2,560)	7.57 (1,758)	0.97

Table 1. Adolescent ecological momentary assessment reports of witnessing substance use (SU) and engaging in antisocial behavior, across all study days and separately by weekday versus weekend

Note: The table shows the overall percentage of days that adolescents reported each event during the ecological momentary assessment period, across all available person-days and separately by weekdays versus weekend days. Weekdays included Monday through Thursday; weekend days included Friday, Saturday, and Sunday.

^aOdds ratios describing weekend-weekday comparisons from logistic multilevel models using SAS PROC GLIMMIX.

p < .01. *p < .001.

Results

Weekend versus weekday effects

Table 1 provides the base rates for EMA reports of witnessing substance use and antisocial behavior (a) across all person-days and (b) separately by weekday (Monday-Thursday) versus weekend (Friday-Sunday). Table 1 presents three main findings. First, adolescents witnessed substance use with regularity in their daily lives (approximately 9%) of study days). Most of these exposures occurred outside the home (7% of study days) versus inside the home (3% of study days). Second, adolescents reported engaging in at least one antisocial behavior on nearly 8% of study days. Third, witnessing substance use was significantly more common on weekend days (11%) versus weekdays (8%; OR [odds ratio] = 1.62, p < .001). A weekend-weekday difference was found for witnessing substance use outside the home (10% on weekends and 6% on weekdays, OR =1.84, p < .001), but no weekend–weekday differences were found for witnessing substance use inside the home nor for adolescents' engagement in antisocial behavior. Given the strong weekend-weekday differences in adolescents' witnessing substance use, we included weekend versus weekday as a within-person covariate in our models.

Question 1: Are young adolescents more likely to engage in antisocial behavior on days when they witness others using substances?

Compared to themselves on days when they did not witness substance use, adolescents were over three times more likely to engage in antisocial behavior on days when they witnessed others using substances (OR = 3.32, b = 1.20, SE = 0.21, p < .001, Model $R_{\rm f}^2 = 7.66\%$, $R_{\rm fr}^2 = 32.27\%$).³

Predicted probabilities from this model suggested that adolescents engaged in antisocial behavior on 9.2% of the days when they witnessed others using substances, and engaged in antisocial behavior on only 3.0% of days when they did not witness others' substance use. In addition, we found a significant random slope for the within-person association between witnessing substance use and antisocial behavior, suggesting that the effect of witnessing substance use on antisocial behavior was significantly larger for some adoles-

^{3.} Adolescents rarely reported using substances themselves (n observations = 33, or 0.7% of days). Despite this, however, it remains possible that the association between witnessing substance use and antisocial behavior is at least partly driven by adolescents' own substance use. That is, adolescents may be more likely to engage in substance use when witnessing others use substances, and it is the adolescents' own use of substances that leads to antisocial behavior, rather than the exposure contexts themselves. This possibility seems unlikely, however, because the adolescents in our sample rarely reported using substances at the daily level, whereas they reported relatively substantial daily-level rates of both witnessing substance use (n = 404, or 9.3% of days) and engagement in antisocial behavior (n = 333, or 7.7% of days). Moreover, adolescents infrequently reported co-occurring substance use on days when they engaged in antisocial behavior (n = 17, or 5.1% of days when antisocial behavior was reported), and adolescents reported witnessing substance use, engaging in antisocial behavior, and using substances themselves on the same day in only 12 of the over 4,000 study days (0.3%). To test whether adolescents' co-occurring substance use influenced our results, we dropped the 33 days where adolescents reported using substances and reran models. In models with adolescent substance use days dropped, the same-day and 1-day lagged effects of witnessing substance use inside the home remained in the hypothesized direction but were no longer significant (same-day association: b = 0.66, SE = 0.44, p = .14, OR = 1.94; 1-day lagged effect: b = 0.64, SE = 0.42, p = .13, OR = 1.89). This suggests that adolescents' co-occurring substance use may at least partially explain the association between witnessing substance use in the home and same-day antisocial behavior, but the very low base rate of adolescent substance use in the current study precludes any firm conclusions. Aside from this difference, all other main results were replicated in this sensitivity analysis.

cents versus others (estimate = 1.42, SE = 0.56, p = .006). The daily association between witnessing substance use and antisocial behavior did not differ between males and females, nor between White versus non-White adolescents.

Figure 1 shows the predicted probabilities of antisocial behavior on days when adolescents witnessed versus did not witness others' substance use, along with estimates split by the context in which substance use was witnessed (in home vs. outside the home). Witnessing substance use inside the home (OR = 2.60, b = 0.96, SE = 0.40, p = .017, Model $R_{\rm f}^2 = 2.47\%, R_{\rm fr}^2 = 29.82\%$) as well as outside the home $(OR = 3.35, b = 1.21, SE = 0.24, p < .001, Model R_{\rm f}^2 =$ 9.13%, $R_{\rm fr}^2 = 32.36\%$) was associated with adolescent antisocial behavior. We found no differences in these effects between males and females, nor between White and non-White adolescents. Although the effect of witnessing substance use outside the home was larger than the effect of witnessing substance use inside the home, we found no significant difference between these two effects when we added them to the same model and compared them using a postestimation test (difference in b effects = 0.39, SE = 0.50, p = .44). Thus, it appeared that adolescents were more likely to engage in antisocial behavior on days when they witnessed others using substances, regardless of whether substance use was observed inside versus outside the home.

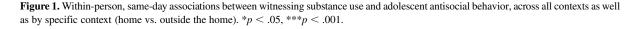
Witnessing substance use 1-day lagged effects

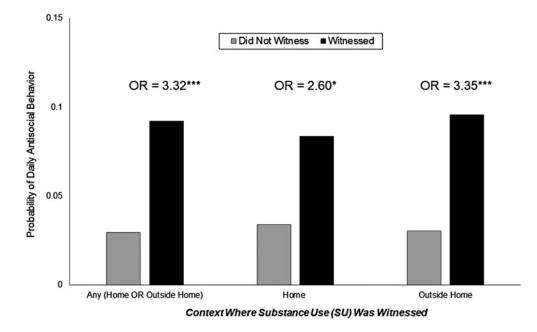
We also tested whether witnessing substance use on the previous day predicted adolescents engaging in antisocial behavior on the current day. Lagged model results showed that although the 1-day lagged effect of witnessing substance use

on antisocial behavior was in the hypothesized direction, it was not significant (OR = 1.24, b = 0.21, SE = 0.27, p =.42, Model $R_{\rm f}^2 = 9.71\%$, $R_{\rm fr}^2 = 36.43\%$). When examined by context (at home vs. outside home), we found that the 1-day lagged effect for witnessing substance use in the home was significant (OR = 2.61, b = 0.96, SE = 0.39, p = .015, Model $R_{\rm f}^2 = 6.03\%$, $R_{\rm fr}^2 = 32.00\%$), whereas the lagged effect for witnessing substance use outside the home was not significant (OR = 0.76, b = -0.28, SE = 0.35, p = .43, Model $R_{\rm f}^2 = 11.39\%$, $R_{\rm fr}^2 = 36.39\%$). When the lagged effects of witnessing substance use in the home and witnessing substance use outside the home were estimated in the same model and contrasted via a postestimation test, we found that witnessing substance use inside the home had a significantly stronger lagged effect on antisocial behavior than witnessing substance use outside the home (difference in next-day b effects = 1.38, SE = 0.64, p = .033). Overall, these lagged results suggest that witnessing substance use in the home may have longer lasting effects on adolescents' antisocial behavior than witnessing substance use outside the home, and may suggest that differential processes relate others' substance use to adolescents' antisocial behavior across inside versus outside home contexts.

Question 2: Is the daily association between witnessing substance use and engaging in antisocial behavior stronger for young adolescents with, versus without, the *DRD4*-7R allele?

Table 2 shows results from two multilevel logistic models, the first testing the main effect of the *DRD4* genotype (the main effects model), and the second testing whether adolescents with versus without the *DRD4*-7R allele showed larger





	Main Effects Model		$G \times E$ Model	
Fixed Effects (Intercepts, Slopes)	b (SE)	OR	b (SE)	OR
Witnessed SU (daily level)	1.19 (0.22)***	3.28	0.62 (0.30)*	1.86
DRD4-7R	0.38 (0.33)	1.46	0.12 (0.35)	1.13
$DRD4-7R \times Witnessed SU$ (daily level)		_	1.24 (0.43)**	3.45
Weekend (vs. weekday)	-0.09(0.11)	0.91	-0.10(0.11)	0.90
Percentage of days witnessed SU (person level)	0.04 (0.01)***	1.04	0.04 (0.01)***	1.04
Intercept	-3.62 (0.21)***	0.03	-3.52 (0.21)***	0.03
Random Effects (Variances, Covariances)	Estimate	SE	Estimate	SE
VAR (Intercept)	2.65***	0.46	2.64***	0.46
VAR (Daily Witnessed SU Slope)	1.47**	0.58	1.26*	0.54
COV (Intercept, Daily Witnessed SU Slope)	-0.56	0.43	-0.53	0.40
CORR (Intercept, Daily Witnessed SU Slope)	-0.28		-0.29	
Variance Explained	Estimate		Estimate	
$R_{\rm f}^2$	7.68%		8.23%	
$R_{\rm fr}^2$	32.90%		32.88%	

Table 2. Multilevel models testing DRD4-7R main effect and DRD4-7R × Witnessing Substance Use (SU) interaction effect on daily antisocial behavior (N = 141)

Note: DRD4-7R, Dopamine receptor D4 seven repeat allele; *OR*, odds ratio from a multilevel logistic model; b, unstandardized logit regression coefficient; VAR, variance parameter; COV, covariance parameter; CORR, correlation; R_f^2 , model R^2 using fixed effects only; R_{fr}^2 , model R^2 using fixed and random effects. Significant estimates are in bold type.

p < .05. p < .01. p < .01. p < .001.

increases in the odds of antisocial behavior across days when they witnessed versus did not witness substance use (the G \times E interaction model). Table 2 illustrates three main findings. First, in the main effects model, the nonsignificant main effect of DRD4-7R suggests that adolescents with the DRD4-7R allele were not more likely to engage in antisocial behavior across the study period than adolescents without the 7R allele. Second, in the $G \times E$ interaction model, we observed a significant DRD4-7R × Daily Witnessing Substance interaction, which suggests that the within-person association between witnessing substance use and engaging in antisocial behavior differed by DRD4 genotype. Simple slopes estimation revealed that the same-day association between witnessing substance use and adolescents' antisocial behavior was considerably stronger for adolescents with the DRD4-7R allele (OR = 6.43, b = 1.86, SE = 0.31, p < .001) compared to adolescents without the 7R allele (OR = 1.86, b = 0.62, SE = 0.30, p = .041). This interaction effect is displayed in Figure 2. We found no evidence that the $G \times E$ interaction differed by gender or ethnicity.

Do young adolescents with the DRD4-7R allele witness substance use more often? A test of active rGE

Table 3 shows the sample means of adolescent-specific proportions for witnessing substance use across EMA days, and tests differences in these proportions by genotype. We found no evidence that adolescents with versus without the *DRD4*-7R allele witnessed substance use on a higher proportion of study days, providing some evidence against the presence of an active rGE. This suggests that adolescents with versus without the *DRD4*-7R allele were no more likely to

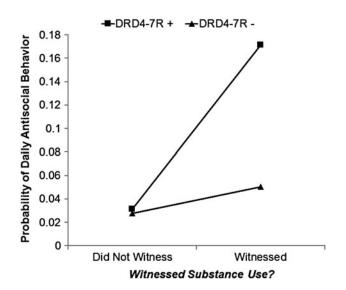


Figure 2. Dopamine receptor D4 seven repeat gene $(DRD4-7R) \times$ Witnessing Substance Use interaction predicting antisocial behavior. DRD4-7R+, 7R allele present; DRD4-7R-, 7R allele absent. On days when adolescents were exposed to substance use, adolescents with the DRD4-7R allele show greater likelihood of antisocial behavior compared to adolescents without the 7R allele. N = 141.

	DRD4-7R+ $(n = 50)$	DRD4-7R-(n = 91)	Genotype Differences	
	M (SD)	M (SD)	t (df = 139)	р
Witnessed SU At home Outside home	0.094 (0.131) 0.032 (0.080) 0.076 (0.109)	0.092 (0.157) 0.026 (0.083) 0.077 (0.128)	$0.07 \\ -0.38 \\ 0.05$.94 .70 .96

Table 3. Do adolescents with versus without the DRD4-7R allele witness substance use (SU) more often?

Note: DRD4-7R, Dopamine receptor D4 seven repeat allele; *DRD4*-7R+, 7R present; *DRD4*-7R-, 7R absent; *M*, sample mean of adolescent-specific proportions for witnessing substance use across days; *SD*, standard deviation in these proportions.

Table 4. *Ethnic group differences in witnessing substance use (SU), DRD4 genotype, and antisocial behavior in the genetic subsample (N = 141)*

	White $(n = 82)$	Non-White $(n = 59)$			
	M (SD)	M (SD)	Ethnic Group Differences		
Witnessed SU At home Outside home Antisocial behavior ^a DRD4-7R (%)	0.091 (0.157) 0.030 (0.086) 0.075 (0.132) 0.092 (0.170) 32.93	0.094 (0.136) 0.026 (0.076) 0.079 (0.105) 0.081 (0.133) 38.98	t (139) = 0.10, p = .92 t (139) = -0.32, p = .75 t (139) = 0.20, p = .84 t (138) = -0.43, p = .67 $\chi^{2} (1, N = 141) = 0.55, p = .46$		

Note: Ethnicity is a dichotomous marker of White (n = 82, 58.2% of sample) versus non-White (n = 59, 41.8% of sample). *DRD4*, Dopamine receptor D4 gene; *M*, sample mean of adolescent-specific proportions for witnessing substance use and engaging in antisocial behavior across days; *SD*, standard deviation in these proportions; *DRD4-7R*, *DRD4* seven repeat allele.

^aTested using Satterthwaite's correction to account for unequal variances between groups.

elicit or otherwise encounter contexts where others were using substances in their daily lives.

Does population stratification confound our observed $DRD4-7R \times Witnessing$ Substance Use interactions?

One concern when interpreting our $G \times E$ interaction finding is that the observed effects may be due to the ethnic or ancestral background of individuals, rather than their genotypes per se, a problem known as population stratification. Population stratification is essentially a problem of confounding, when ethnicity or ancestry serves as a third variable confounding observed associations among genes, environments, and behavior (Cardon & Palmer, 2003; Wacholder, Rothman, & Caporaso, 2000). Population stratification may threaten the interpretation of our findings in two ways. First, ethnicity may confound the main effect of DRD4-7R on antisocial behavior if both the allele frequency and the antisocial behavior outcome differ between ethnic groups. Second, ethnicity may confound the G×E interaction effect, if the effect of DRD4-7R on antisocial behavior differs by ethnicity, or if ethnicity (as opposed to the DRD4-7R gene) is the "true" moderator of the within-person coupling between witnessing substance use

and engagement in antisocial behavior. To test for these possibilities, we included interaction terms capturing Ethnicity \times Genotype and Ethnicity \times Witnessing Substance Use interactions in our models.

Table 4 shows comparisons across White (n = 82, 58.2%of sample) versus non-White adolescents (n = 59, 41.8% of sample) in the prevalence of DRD4-7R, as well as in the adolescent-specific proportions for witnessing substance use and engaging in antisocial behavior across EMA days. We found no evidence for differences in these measures by ethnicity. Table 5 shows the results of multilevel models that included the main effect of ethnicity, as well as Ethnicity × Witnessing Substance Use and Ethnicity \times DRD4-7R interactions. Two findings in Table 5 are noteworthy. First, we found no evidence for a main effect of ethnicity on adolescents' daily involvement in antisocial behavior, nor did we find evidence for Ethnicity \times DRD4-7R or Ethnicity \times Witnessing Substance Use interaction effects. Second, even after including Ethnicity \times Witnessing Substance Use and Ethnicity \times DRD4-7R interactions in our models, our original G×E interaction effects remained significant. In short, we found no evidence for a population stratification confound in our G×E interaction results.

Fixed Effects (Intercepts, Slopes)	b (SE)	
Witnessed SU (daily level)	0.83 (0.39)*	2.30
DRD4-7R	0.18 (0.51)	1.20
$DRD4-7R \times Witnessed SU$ (daily level)	1.24 (0.43)**	3.45
Ethnicity	0.03 (0.42)	1.03
Ethnicity $\times DRD4$ -7R	-0.12(0.68)	0.88
Ethnicity \times Witnessed SU (daily level)	-0.42(0.43)	0.66
Weekend (vs. weekday)	-0.10(0.11)	0.90
Percentage of days witnessed SU (person level)	0.04 (0.01)***	1.05
Intercept	-3.54 (0.33)***	0.03
Random Effects (Variances, Covariances)	Estimate	SE
VAR (intercept)	2.71***	0.47
VAR (daily sitnessed SU slope)	1.28*	0.56
COV (intercept, daily witnessed SU slope)	-0.48	0.41
CORR (intercept, daily witnessed SU slope)	-0.26	
Variance Explained	Estimate	
$\overline{R^2_{\epsilon}}$	7.46%	
$R_{ m fr}^2$ $R_{ m fr}^2$	32.97%	

Table 5. Multilevel model testing DRD4-7R × Witnessed Substance Use (SU) interaction for antisocial behavior, with ethnicity controls (N = 141)

Note: Ethnicity is a dichotomous marker of White (n = 82, 58.2% of sample) versus non-White (n = 59, 41.8% of sample). *DRD4-7R*, dopamine receptor D4 seven repeat allele; *OR*, odds ratio from a multilevel logistic model; *b*, unstandardized logit regression coefficient; VAR, variance parameter; COV, covariance parameter; CORR, correlation. Significant estimates are in bold type. *p < .05. **p < .01. **p < .001.

Discussion

The current study used EMA via mobile phone surveys to address two questions. First, are young adolescents more likely to engage in antisocial behavior on days when they witness others using substances? Second, is the daily association between witnessing substance use and engaging in antisocial behavior stronger for young adolescents with, versus without, the DRD4-7R allele? Our results showed that adolescents were more likely to engage in antisocial behavior on days when they witnessed others using substances, compared to themselves on days when they did not witness others' substance use. This association was present when substance use was witnessed inside the home, as well as outside the home. We also found evidence for a Gene × Environment interaction in daily life: the daily coupling between witnessing others' substance use and engaging in antisocial behavior was significantly stronger for adolescents with versus without the DRD4-7R allele, because they showed larger increases in antisocial behavior across witnessing versus nonwitnessing days. It is important to note, however, that the high-risk nature of our sample limits the generalizability of these findings to the general population, so caution is warranted when extending these findings beyond young adolescents who are already at risk for exposure to substances and early behavioral problems.

Findings from this study add to our understanding of how exposure to substance-use contexts may affect adolescents'

behavior in three ways. First, our findings provide clear evidence of a dynamic and proximal association between exposure to substance-use contexts and antisocial behavior in atrisk adolescents' daily lives. Prior research has documented high substance-use contexts (such as parental alcoholism and peer deviance) as static risk factors for child and adolescent antisocial behavior (Chassin et al., 1991; Dodge, Coie, & Lynam, 2006; Loukas et al., 2003), which is itself a wellknown risk factor for adolescents' own substance use problems (Hawkins, Catalano, & Miller, 1992; Swadi, 1999). Here we demonstrate a dynamic and same-day association between witnessing others' substance use and adolescents' antisocial behavior, which cannot be explained away by stable covariates such as biological sex, ethnicity, or genetic/familial liability because each adolescent was used as his or her own "control" across days (Allison, 2005). Moreover, we found no evidence that this effect differed between males and females or between White and non-White adolescents.

Second, our findings suggest that witnessing substance use may increase the likelihood of adolescents' same-day behavioral problems regardless of where exposure occurs. That is, we found that witnessing substance use inside the home, as well as outside the home, was associated with same-day increases in adolescents' antisocial behavior. Prior large-scale population-based studies have documented strong and environmentally mediated effects of peer deviance on adolescents' antisocial behavior (for a review, see Jaffee et al., 2012), while pointing primarily to selection factors and shared genetic risk to account for the correlation between parental substance use and adolescents' behavioral problems (see, e.g., Haber et al., 2010; Waldron et al., 2009). Our finding that adolescents are more likely to act out on days that they witness others using substances outside the home is consistent with the idea that deviant behavior among peers is a robust, and environmentally mediated, predictor of adolescents' own behaviors (Dodge et al., 2006; Jaffee et al., 2012). Similarly, our finding that adolescents are also more likely to engage in antisocial behavior when they witness others using alcohol or drugs in their homes is consistent with evidence suggesting that substance exposure may have environmentally mediated effects on children's antisocial behavior (Hussong et al., 2010). It is noteworthy that witnessing substance use inside the home showed a longer lasting association (i.e., both a same-day and a 1-day lagged effect) on adolescents' antisocial behavior than witnessing substance use outside the home, which only showed a same-day association. The difference in the duration of these effects may suggest that differential mechanisms are driving the coupling between witnessing substance use and adolescent antisocial behavior across home versus outside home contexts. Future research should continue to explore the mechanisms linking substance-use contexts and antisocial behavior in adolescents' daily lives, with an eye to how these mechanisms might differ by context. For example, the association between witnessing substance use and adolescent antisocial behavior may be driven not only by lax parenting and family stress in the home context (Chassin et al., 1991, 1993) but also by peer modeling, rehearsal, and reinforcement of deviant activities in outside home contexts (Dishion et al., 1996, 1999, 2000). Each of these mechanisms may operate according to its own timescale, with some occurring more quickly and episodically (e.g., peer modeling and reinforcement of risky behavior), while others show slower but more sustained effects (e.g., lax parenting and family stress).

Third, we report what is, to our knowledge, the first evidence of a $G \times E$ interaction predicting antisocial behavior in the daily lives of adolescents. Our finding extends experimental results suggesting that adolescents with DRD4-7R allele are more sensitive to their environments by providing within-person evidence for this increased sensitivity in adolescents' daily lives. Specifically, we found that adolescents with versus without the DRD4-7R allele showed a stronger daily level association between witnessing others' substance use and engaging in antisocial behavior in their everyday, real-life contexts. These findings suggest that adolescents with the DRD4-7R allele may be more reactive to witnessing others using substances. Laboratory studies have shown that individuals' reactivity to substance-use contexts varies based on their DRD4 genotype, as individuals with DRD4 long alleles (seven or more repeats) show the greatest sensitivity to cigarette cues (Hutchison, LaChance, et al., 2002) and priming doses of alcohol (Hutchison, McGeary, et al., 2002), and individuals with the DRD4-7R allele are more likely to drink

heavily in response to experimental situations with heavy drinking peers (Larsen et al., 2010). Our study extends these laboratory findings into adolescents' naturalistic environments, while using within-person comparisons to control for all stable and preexisting characteristics of adolescents and their families. Our $G \times E$ interaction findings also appear robust to common counterexplanations for $G \times E$ interaction results, such as *r*GE and population stratification.

How might the DRD4-7R allele increase sensitivity to contexts such as those in which youth witness others' substance use? Evidence suggests that the DRD4-7R allele is associated with both increased impulsivity and higher levels of reward-related reactivity. The DRD4 gene has been shown to be related to a number of impulsive phenotypes, including reduced inhibitory control (Congdon et al., 2008), novelty seeking (Benjamin et al., 1996; Ebstein et al., 1996), and ADHD (Swanson et al., 2001). Laboratory evidence also suggests that youth with the DRD4-7R allele show greater ventral striatal reactivity in response to reward-related cues (Forbes et al., 2009), which might suggest that these youth experience a higher drive for engaging in exciting and potentially reinforcing activities such as antisocial behavior. Thus, when confronted with contexts in which risky, exciting, and reinforcing behavior such as substance use is occurring, decreased impulse control and increased reward-related reactivity may combine to confer a "double whammy" of vulnerability for antisocial behavior among youth with the DRD4-7R allele. Future research that specifically examines DRD4-related vulnerability mechanisms explaining environmental effects on antisocial behavior is needed.

It is important to acknowledge the study's limitations. First, we present same-day and next-day associations between witnessing substance use and engaging in antisocial behavior, and therefore cannot fully account for the possibility that the link between environment and behavior occurs at a momentary, rather than a daily, timescale. Future research with more intensive within-day assessments is required to test for these potentially momentary associations. Second, it is possible that the EMA protocol may have led adolescents to modify their behavior, or their attention to substance-use contexts, as they went through their daily lives. Future research is required to test how reactive young adolescents may be to intensive reporting of these contexts and behaviors. Third, in the present study, we cannot be sure that reports of witnessing home substance use meant that adolescents witnessed parents using substances, and similarly, that witnessing outside home substance use (i.e., in the neighborhood, school, or "somewhere else") meant that adolescents witnessed peers using substances. More information on the context in which substance use exposure occurs (e.g., specific locations, participants, and timing of exposure) is needed to understand exactly how these exposures influence adolescents' antisocial behavior in daily life. Fourth, exposure to substance-use contexts in adolescents' daily lives was naturally occurring, meaning we could not completely rule out selection effects or rGE in the same way that an experimental study with randomly assigned exposures could. We therefore echo the call of van IJzendoorn et al. (2011) for continued experimental studies of $G \times E$ interaction. Although we found no evidence that adolescents with versus without the DRD4-7R allele witnessed more substance use in their daily lives, suggesting the absence of a rGE, our study may have lacked the statistical power to detect it. Fifth, although the genetic moderation associated with the DRD4-7R allele appeared robust to population stratification, and was therefore unlikely to be due to ethnicity, we still cannot conclude that the DRD4-7R moderation effect is causal, because it may be due to related behavioral traits (e.g., sensation or novelty seeking) or other genetic polymorphisms in high linkage disequilibrium with DRD4-7R. Sixth, the current $G \times E$ interaction finding should be regarded as preliminary until it is replicated in an independent sample. Although our findings support and extend previous correlational and experimental work suggesting that individuals with the DRD4-7R allele may be more reactive or responsive to their surrounding contexts (e.g., Bakermans-Kranenburg & van IJzendoorn, 2011; Larsen et al., 2010), replication is nonetheless required. Seventh, and finally, the age range of the sample (ages 11-15) and the concomitant low base rate of daily substance use (less than 1% of observations) prevented us from separately examining the effects of witnessing substance use on adolescents' own substance use. The low use of substances among young adolescents offered the methodological advantage of examining the effects of witnessing substance use on antisocial behavior, separately from the adolescents' own use of substances. However, it is also possible that these adolescents underreported their own substance use throughout the study. Future work integrating objective measures of alcohol and drug use will be required to ensure that adolescent's own substance use is not influencing these results. In addition, future work with older adolescents, who are more likely to be using substances multiple times throughout the week or month (Johnston, O'Malley, Miech, Bachman, & Schulenberg, 2014), will be required

References

- Allison, P. D. (2005). Fixed effects regressions for longitudinal data using SAS. Cary, NC: SAS Institute.
- American Academy of Child & Adolescent Psychiatry. (2011). Facts for families: Children of alcoholics. Washington, DC: Author.
- Anda, R. F., Whitfield, C. L., Felitti, V. J., Chapman, D., Edwards, V. J., Dube, S. R., et al. (2002). Adverse childhood experiences, alcoholic parents, and later risk of alcoholism and depression. *Psychiatric Services*, 53, 1001–1009.
- Asghari, V., Sanyal, S., Buchwaldt, S., Paterson, A., Jovanovic, V., & Van Tol, H. H. M. (1995). Modulation of intracellular cyclic AMP levels by different human dopamine D4 receptor variants. *Journal of Neurochemistry*, 65, 1157–1165.
- Bakermans-Kranenburg, M. J., & van IJzendoorn, M. H. (2011). Differential susceptibility to rearing environment depending on dopamine-related genes: New evidence and a meta-analysis. *Development and Psychopathology*, 23, 39–52.
- Bakermans-Kranenburg, M. J., van IJzendoorn, M. H., Pijlman, F. T. A., Mesman, J., & Juffer, F. (2008). Experimental evidence for differential susceptibility: Dopamine D4 receptor polymorphism (DRD4 VNTR) moderates intervention effects on toddlers' externalizing behavior in a randomized controlled trial. *Developmental Psychology*, 44, 293–300.

to test how witnessing others using substances influenced adolescent's own substance use in daily life.

With these limitations in mind, the implications of our findings for theory and research can be noted. Our findings suggest that (a) the settings in which adolescents witness substance use may serve as "triggering contexts" for antisocial behavior in their daily lives, and (b) genetic factors (the DRD4-7R allele, in our study) might indicate which adolescents are likely to be more sensitive to the effects of exposure contexts on antisocial behavior. Our findings support and extend prior research and theory on the environmentally mediated effects of parental substance use and peer deviance on antisocial behavior (e.g., Dodge et al., 2006; Sher, 1997), as well as theories of Person \times Environment interaction, such as the diathesis-stress model of psychopathology (Monroe & Simons, 1991) and the stress-vulnerability models of substance use (Sinha, 2001), which suggest that individuals with genetic or dispositional vulnerabilities are more reactive to their contextual circumstances. Prior research in these areas has primarily used betweensubjects designs, which cannot test well whether adolescents are more likely to engage in antisocial behavior when exposed to others' substance use in daily life, nor are they well positioned to evaluate whether adolescents' preexisting characteristics influence how strongly they will react to substance-use contexts as they experience them. By following adolescents intensively in their daily lives, using mobile devices, we find that daily experiences (e.g., witnessing others using substances) affect adolescents' behavior on a day-to-day level. Moreover, we see that for some young adolescents (e.g., those with the DRD4-7R allele), witnessing substance use carries greater risks for same-day antisocial behavior than for others. Taken together, these findings offer evidence that $G \times E$ interactions are present in young adolescents' daily lives, and may be potentially important for our understanding of antisocial behavior during this key developmental period.

- Belsky, J., Jonassaint, C., Pluess, M., Stanton, M., Brummett, B., & Williams, R. (2009). Vulnerability genes or plasticity genes? *Molecular Psychiatry*, 14, 746–754.
- Belsky, J., & Pluess, M. (2009). Beyond diathesis stress: Differential susceptibility to environmental influences. *Psychological Bulletin*, 135, 885–908.
- Benjamin, J., Li, L., Patterson, C., Greenberg, B. D., Murphy, D. L., & Hamer, D. H. (1996). Population and familial association between the D4 dopamine receptor gene and measures of novelty seeking. *Nature Genetics*, 12, 81–84.
- Bolger, N., & Laurenceau, J.-P. (2013). Intensive longtiudinal methods: An introduction to diary and experience sampling research. New York: Guilford Press.
- Boyce, W. T., & Ellis, B. J. (2005). Biological sensitivity to context: I. An evolutionary–developmental theory of the origins and functions of stress reactivity. *Development and Psychopathology*, 17, 271–301.
- Bradburn, N. M., Rips, L. J., & Shevell, S. K. (1987). Answering autobiographical questions: The impact of memory and inference on surveys. *Science*, 236, 157–161.
- Burt, S. A., McGue, M., & Iacono, W. G. (2009). Nonshared environmental mediation of the association between deviant peer affiliation and adolescent externalizing behaviors over time: Results from a cross-lagged

monozygotic twin differences design. *Developmental Psychology*, 45, 1752–1760.

- Byrd, A. L., & Manuck, S. B. (2014). MAOA, childhood maltreatment, and antisocial behavior: Meta-analysis of a gene-environment interaction. *Biological Psychiatry*, 75, 9–17.
- Cardon, L. R., & Palmer, L. J. (2003). Population stratification and spurious allelic association. *Lancet*, 361, 598–604.
- Caspi, A., McClay, J., Moffitt, T. E., Mill, J., Martin, J., Craig, I. W., et al. (2002). Role of genotype in the cycle of violence in maltreated children. *Science*, 297, 851–854.
- Caspi, A., & Moffitt, T. E. (2006). Opinion: Gene-environment interactions in psychiatry: Joining forces with neuroscience. *Nature Reviews Neuroscience*, 7, 583–590.
- Chassin, L., Pillow, D. R., Curran, P. J., Molina, B. S. G., & Barrera, M., Jr. (1993). Relation of parental alcoholism to early adolescent substance use: A test of three mediating mechanisms. *Journal of Abnormal Psychology*, *102*, 3–19.
- Chassin, L., Rogosch, F., & Barrera, M. (1991). Substance use and symptomatology among adolescent children of alcoholics. *Journal of Abnormal Psychology*, 100, 449–463.
- Cleveland, H. H., Schlomer, G. L., Vandenbergh, D. J., Feinberg, M., Greenberg, M., Spoth, R., et al. (2015). The conditioning of intervention effects on early adolescent alcohol use by maternal involvement and dopamine receptor D4 (DRD4) and serotonin transporter linked polymorphic region (5-*HTTLPR*) genetic variants. Development and Psychopathology, 27, 51–67.
- Congdon, E., Lesch, K. P., & Canli, T. (2008). Analysis of DRD4 and DAT polymorphisms and behavioral inhibition in healthy adults: Implications for impulsivity. *American Journal of Medical Genetics*, 147B, 27–32.
- Crum, R. M., Lillie-Blanton, M., & Anthony, J. C. (1996). Neighborhood environment and opportunity to use cocaine and other drugs in late childhood and early adolescence. *Drug and Alcohol Dependence*, 43, 155–161.
- Dick, D. M. (2011). Gene-environment interaction in psychological traits and disorders. Annual Review of Clinical Psychology, 7, 383–409.
- Ding, Y. C., Chi, H. C., Grady, D. L., Morishima, A., Kidd, J. R., Kidd, K. K., et al. (2002). Evidence of positive selection acting at the human dopamine receptor D4 gene locus. *Proceedings of the National Academy of Science*, 99, 309–314.
- Dishion, T. J. (2000). Cross-setting consistency in early adolescent psychopathology: Deviant friendships and problem behavior sequelae. *Journal* of Personality, 68, 1109–1126.
- Dishion, T. J., McCord, J., & Poulin, F. (1999). When interventions harm: Peer groups and problem behavior. *American Psychologist*, 54, 755–764.
- Dishion, T. J., & Patterson, G. R. (2006). The development and ecology of antisocial behavior in children and adolescents. In D. Cicchetti & D. J. Cohen (Eds.), *Developmental psychopathology: Vol. 3. Risk, disorder,* and adaptation (pp. 503–541). Hoboken, NJ: Wiley.
- Dishion, T. J., Spracklen, K. M., Andrews, D. W., & Patterson, G. R. (1996). Deviancy training in male adolescent friendships. *Behavior Therapy*, 27, 373–390.
- Dmitrieva, J., Chen, C. S., Greenberger, E., Ogunseitan, O., & Ding, Y. C. (2011). Gender-specific expression of the DRD4 gene on adolescent delinquency, anger and thrill seeking. *Social Cognitive and Affective Neuroscience*, 6, 82–89.
- Dodge, K. A., Coie, J. D., & Lynam, D. R. (2006). Aggression and antisocial behavior in youth. In R. M. Lerner & W. Damon (Eds.), *Handbook of child psychology* (pp. 719–786). Hoboken, NJ: Wiley.
- Duncan, D. T., Palamar, J. J., & Williams, J. H. (2014). Perceived neighborhood illicit drug selling, peer illicit drug disapproval and illicit drug use among US high school seniors. *Substance Abuse Treatment, Prevention,* and Policy, 9, 1–9.
- Ebstein, R. P., Novick, O., Umansky, R., Priel, B., Osher, Y., Blaine, D., et al. (1996). Dopamine D4 receptor (D4DR) exon III polymorphism associated with the human personality trait of novelty seeking. *Nature Genetics*, *12*, 78–80.
- Edwards, E. P., Eiden, R. D., Colder, C., & Leonard, K. E. (2006). The development of aggression in 18- to 48-month-old children of alcoholic parents. *Journal of Abnormal Child Psychology*, 34, 393–407.
- Ellis, B. J., Boyce, W. T., Belsky, J., Bakermans-Kranenburg, M. J., & van IJzendoorn, M. H. (2011). Differential susceptibility to the environment: An evolutionary–neurodevelopmental theory. *Development and Psychopathology*, 23, 7–28.
- Faraone, S. V., Perlis, R. H., Doyle, A. E., Smoller, J. W., Goralnick, J. J., Holmgren, M. A., et al. (2005). Molecular genetics of attention-deficit/ hyperactivity disorder. *Biological Psychiatry*, 57, 1313–1323.

- Fergusson, D. M., Horwood, L. J., & Nagin, D. S. (2000). Offending trajectories in a New Zealand birth cohort. *Criminology*, 38, 525–551.
- Forbes, E. E., Brown, S. M., Kimak, M., Ferrell, R. E., Manuck, S. B., & Hariri, A. R. (2009). Genetic variation in components of dopamine neurotransmission impacts ventral striatal reactivity associated with impulsivity. *Molecular Psychiatry*, 14, 60–70.
- Gardner, M., & Steinberg, L. (2005). Peer influence on risk taking, risk preference, and risky decision making in adolescence and adulthood: An experimental study. *Developmental Psychology*, 41, 625–635.
- Grant, B. F. (2000). Estimates of US children exposed to alcohol abuse and dependence in the family. *American Journal of Public Health*, 90, 112–126.
- Haber, J. R., Bucholz, K. K., Jacob, T., Grant, J. D., Scherrer, J. F., Sartor, C. E., et al. (2010). Effect of paternal alcohol and drug dependence on offspring conduct disorder: Gene-environment interplay. *Journal of Studies* on Alcohol and Drugs, 71, 652–663.
- Haber, J. R., Jacob, T., & Heath, A. C. (2005). Paternal alcoholism and offspring conduct disorder: Evidence for the "common genes" hypothesis. *Twin Research and Human Genetics*, 8, 120–131.
- Harter, S. L. (2000). Psychosocial adjustment of adult children of alcoholics: A review of the recent empirical literature. *Clinical Psychology Review*, 20, 311–337.
- Hawkins, J. D., Catalano, R. F., & Miller, J. Y. (1992). Risk and protective factors for alcohol and other drug problems in adolescence and early adulthood: Implications for substance abuse prevention. *Psychological Bulletin*, 112, 64–105.
- Hill, S. Y., & Muka, D. (1996). Childhood psychopathology in children from families of alcoholic female probands. *Journal of the American Academy* of Child & Adolescent Psychiatry, 35, 725–733.
- Hussong, A. M., Huang, W. J., Curran, P. J., Chassin, L., & Zucker, R. A. (2010). Parent alcoholism impacts the severity and timing of children's externalizing symptoms. *Journal of Abnormal Child Psychology*, 38, 367–380.
- Hutchison, K. E., LaChance, H., Niaura, R., Bryan, A., & Smolen, A. (2002). The DRD4 VNTR polymorphism influences reactivity to smoking cues. *Journal of Abnormal Psychology*, 111, 134–143.
- Hutchison, K. E., McGeary, J., Smolen, A., Bryan, A., & Swift, R. M. (2002). The DRD4 VNTR polymorphism moderates craving after alcohol consumption. *Health Psychology*, 21, 139–146.
- Jaffee, S. R., & Price, T. S. (2007). Gene-environment correlations: A review of the evidence and implications for prevention of mental illness. *Molecular Psychiatry*, 12, 432–442.
- Jaffee, S. R., Strait, L. B., & Odgers, C. L. (2012). From correlates to causes: Can quasi-experimental studies and statistical innovations bring us closer to identifying the causes of antisocial behavior? *Psychological Bulletin*, 138, 272–295.
- Johnston, L. D., O'Malley, P. M., Miech, R. A., Bachman, J. G., & Schulenberg, J. E. (2014). Monitoring the Future national results on drug use, 1975–2013: Overview, key findings on adolescent drug use. Ann Arbor, MI: University of Michigan, Institute for Social Research.
- Kendler, K. S., Jacobson, K., Myers, J. M., & Eaves, L. J. (2008). A genetically informative developmental study of the relationship between conduct disorder and peer deviance in males. *Psychological Medicine*, 38, 1001–1011.
- Kessler, R. C., & Greenberg, D. F. (1981). Linear panel analysis: Models of quantitative change. New York: Academic Press.
- Kim-Cohen, J., Caspi, A., Taylor, A., Williams, B., Newcombe, R., Craig, I. W., et al. (2006). MAOA, maltreatment, and gene-environment interaction predicting children's mental health: New evidence and a meta-analysis. *Molecular Psychiatry*, 11, 903–913.
- Larsen, H., van der Zwaluw, C. S., Overbeek, G., Granic, I., Franke, B., & Engels, R. (2010). A variable-number-of-tandem-repeats polymorphism in the dopamine D4 receptor gene affects social adaptation of alcohol use: Investigation of a gene-environment interaction. *Psychological Science*, 21, 1064–1068.
- Larson, R. W. (2001). How US children and adolescents spend time: What it does (and doesn't) tell us about their development. *Current Directions in Psychological Science*, 10, 160–164.
- Laucht, M., Becker, K., El-Faddagh, M., Hohm, E., & Schmidt, M. H. (2005). Association of the DRD4 exon III polymorphism with smoking in fifteen-year-olds: A mediating role for novelty seeking? *Journal of the American Academy of Child & Adolescent Psychiatry*, 44, 477–484.
- Loukas, A., Zucker, R. A., Fitzgerald, H. E., & Krull, J. L. (2003). Developmental trajectories of disruptive behavior problems among sons of alcoholics: Effects of parent psychopathology, family conflict, and child undercontrol. *Journal of Abnormal Psychology*, 112, 119–131.

- Monroe, S. M., & Simons, A. D. (1991). Diathesis-stress theories in the context of life stress research: Implications for the depressive disorders. *Psychological Bulletin*, 110, 406–425.
- National Center on Addiction and Substance Use at Columbia University. (2012). National Survey of American Attitudes on Substance Abuse: Vol. 17. Teens. New York: Author.
- Nock, M. K., Kazdin, A. E., Hiripi, E., & Kessler, R. C. (2006). Prevalence, subtypes, and correlates of DSM-IV conduct disorder in the National Comorbidity Survey Replication. *Psychological Medicine*, *36*, 699–710.
- Odgers, C. L., Moffitt, T. E., Broadbent, J. M., Dickson, N., Hancox, R. J., Harrington, H., et al. (2008). Female and male antisocial trajectories: From childhood origins to adult outcomes. *Development and Psychopathology*, 20, 673–716.
- Pampel, F. C. (2000). Logistic regression: A primer. Thousand Oaks, CA: Sage.
- Plomin, R., DeFries, J. C., & Loehlin, J. C. (1977). Genotype-environment interaction and correlation in the analysis of human behavior. *Psychological Bulletin*, 84, 309–322.
- Raudenbush, S. W., & Bryk, A. S. (2002). *Hierarchical linear models: Applications and data analysis methods* (2nd ed.). Thousand Oaks, CA: Sage.
- Rutter, M., Moffitt, T. E., & Caspi, A. (2006). Gene-environment interplay and psychopathology: Multiple varieties but real effects. *Journal of Child Psychology and Psychiatry*, 47, 226–261.
- Rutter, M., & Silberg, J. (2002). Gene-environment interplay in relation to emotional and behavioral disturbance. *Annual Review of Psychology*, 53, 463–490.
- Schoots, O., & Van Tol, H. (2003). The human dopamine D4 receptor repeat sequences modulate expression. *Pharmacogenomics Journal*, *3*, 343– 348.
- Sher, K. J. (1997). Psychological characteristics of children of alcoholics. Alcohol Health and Research World, 21, 247–254.
- Sher, K. J., Walitzer, K. S., Wood, P. K., & Brent, E. E. (1991). Characteristics of children of alcoholics: Putative risk-factors, substance use and abuse, and psychopathology. *Journal of Abnormal Psychology*, 100, 427–448.

- M. A. Russell, L. Wang, and C. L. Odgers
- Shiffman, S. (2009). Ecological Momentary Assessment (EMA) in studies of substance use. *Psychological Assessment*, 21, 486–497.
- Shiffman, S., Stone, A. A., & Hufford, M. R. (2008). Ecological momentary assessment. Annual Review of Clinical Psychology, 4, 1–32.
- Singer, J. D., & Willett, J. B. (2003). Applied longitudinal data analysis: Modeling change and event occurrence. New York: Oxford University Press.
- Sinha, R. (2001). How does stress increase risk of drug abuse and relapse? *Psychopharmacology*, 158, 343–359.
- Storr, C., Chen, C., & Anthony, J. (2004). "Unequal opportunity": Neighbourhood disadvantage and the chance to buy illegal drugs. *Journal of Epidemiology and Community Health*, 58, 231–237.
- Substance Abuse and Mental Health Services Administration. (2013). *Center* for Behavioral Health Statistics and Quality Data spotlight: More than 7 million children live with a parent with alcohol problems. Rockville, MD: Department of Health and Human Services.
- Swadi, H. (1999). Individual risk factors for adolescent substance use. Drug and Alcohol Dependence, 55, 209–224.
- Swanson, J., Deutsch, C., Cantwell, D., Posner, M., Kennedy, J. L., Barr, C. L., et al. (2001). Genes and attention-deficit hyperactivity disorder. *Clinical Neuroscience Research*, 1, 207–216.
- Urberg, K. A., Luo, Q., Pilgrim, C., & Degirmencioglu, S. M. (2003). A twostage model of peer influence in adolescent substance use: Individual and relationship-specific differences in susceptibility to influence. *Addictive Behaviors*, 28, 1243–1256.
- van IJzendoorn, M. H., Bakermans-Kranenburg, M. J., Belsky, J., Beach, S., Brody, G., Dodge, K. A., et al. (2011). Gene-by-environment experiments: A new approach to finding the missing heritability. *Nature Reviews Genetics*, 12.
- Van Tol, H. H. M., Wu, C. M., Guan, H. C., Ohara, K., Bunzow, J. R., CivelliO., et al. (1992). Multiple dopamine-D4 receptor variants in the human population. *Nature*, 358, 149–152.
- Wacholder, S., Rothman, N., & Caporaso, N. (2000). Population stratification in epidemiologic studies of common genetic variants and cancer: Quantification of bias. *Journal of the National Cancer Institute*, 92, 1151– 1158.
- Waldron, M., Martin, N. G., & Heath, A. C. (2009). Parental alcoholism and offspring behavior problems: Findings in Australian children of twins. *Twin Research and Human Genetics*, 12, 433–440.