cambridge.org/ssr

Research Paper

Cite this article: Daskalakou EN, Koutsovoulou K, Mavroeidi L, Tsiamitas C, Kafali E, Radaiou P-E, Ganatsas P, Thanos CA (2018). Interannual variability of germination and cone/seed morphometric characteristics in the endemic Grecian fir (Abies cephalonica) over an 8-year-long study. Seed Science Research 28, 24–33. https://doi.org/10.1017/S0960258517000290

Received: 29 March 2017 Accepted: 13 October 2017

First published online: 12 December 2017

Keywords:

Abies; cold stratification; cone diameter; cone length; light response; seed germination; seed mass

Author for correspondence:

Evangelia N. Daskalakou, Email: edaskalakou@fria.gr

© Cambridge University Press 2017



Interannual variability of germination and cone/seed morphometric characteristics in the endemic Grecian fir (*Abies cephalonica*) over an 8-year-long study

Evangelia N. Daskalakou¹, Katerina Koutsovoulou², Lida Mavroeidi², Charalambos Tsiamitas², Eleftheria Kafali², Panagiota-Effrosyni Radaiou², Petros Ganatsas³ and Costas A. Thanos²

¹Institute of Mediterranean Forest Ecosystems, Hellenic Agricultural Organization DEMETER, Terma Alkmanos str., 11528 Athens, Greece; ²Department of Botany, Faculty of Biology, National and Kapodistrian University of Athens, Panepistimiopolis, Athens 15784, Greece and ³Department of Forestry and Natural Environment, Aristotle University of Thessaloniki, PO Box 262, 54124, Thessaloniki, Greece

Abstract

Abies cephalonica cone and seed morphometric characteristics as well as seed germination behaviour were investigated during an 8-year-long diachronic study (2007-2015). The research was carried out in Parnitha National Park, in the part of this Greek endemic, silver fir population that was spared from an unprecedented wildfire (2007). A statistically significant interannual and among-tree variation of cone traits has been identified, except for cone diameter. Cone length is correlated to the number of seeds per cone, while the percentage of empty seeds has been consistently high, with extreme values of 29.3 and 81.8% in a masting (2015) and lean crop (2009) year, respectively. There is also a considerable proportion of dead (including infected) and non-germinated seeds, and the eventual germinable fraction is well below 25% with spikes in masting years (39.4 and 60.9% in 2010 and 2015, respectively). Untreated seeds have been tested at a wide range of constant and alternating temperatures and germination is completed within 4–5 weeks at $T \ge 15^{\circ}$ C and ca 15 weeks at 5–10°C. A chilling pretreatment of 4-8 weeks (at 2-4°C) concludes germination at 15-20°C within 2 weeks. A significant white light requirement has been observed for untreated seeds at 15-20°C, while germination was light indifferent at lower or higher temperatures. Data obtained in this study confirm the present, field seed germination during springtime; we may also predict an earlier germination (late autumn to mid-winter) in forest gaps, under the predicted, warmer conditions in the future.

Introduction

Abies Mill. (Pinaceae) is one of the largest genera of conifers (Farjon, 2010), with approximately 50 fir species recognized (Edwards, 2008). Firs are indigenous to the Northern Hemisphere, growing in temperate, boreal or mountainous regions of North and Central America, Europe, Asia and North Africa. Despite the cold- and shade-loving nature of the genus (Theophrastus HP 4.1.1, 4.1.3), the Mediterranean Basin is a significant distribution centre of Abies; extensive fir forests occupy areas in southern and central Europe to the north, western Asia-Asia Minor (Caucasia, Syria and Lebanon) to the east, and northwestern Africa (Morocco, Algeria and Tunisia) to the south (Edwards, 2008). Circum-Mediterranean firs consist of ca 10 native taxa (Aussenac, 2002), a natural hybrid (A. borisii-regis) and several varieties (Vidakovic, 1991). Four fir species (A. pinsapo, A. nebrodensis, A. cephalonica and A. borisii-regis) are relatively restricted in the Mediterranean mountains (Aussenac, 2002).

Grecian fir is one of the few endemic trees of Greece (Tan and Iatrou, 2001; Dimopoulos et al., 2013). Abies cephalonica habitat is very important as it constitutes a climax plant community of great ecological value for the equilibrium of the upper and lower elevation neighbouring habitats. Thriving populations are observed between 900 and 1400 m (Dimopoulos et al., 2012). Although A. cephalonica Loudon has a restricted range (Edwards, 2008) and a significant part of its forests has been recently lost, its conservation status is still considered to be relatively stable due to its extended mountainous populations in Southern Greece (Gardner and Knees, 2016). Nevertheless, Grecian fir habitat (Greek Habitat Code: 951B) is potentially threatened by hybridization with other firs (Gardner and Knees, 2016), in addition to habitat pressures (e.g. human pressure, agriculture, land abandonment, irregular logging, overgrazing, prolonged drought events, insects or other pathogen attacks), which impose an increased wildfire risk (Aussenac, 2002). Several A. cephalonica forests in Greece (Mt Ainos,

Mt Parnassos, Mt Oiti and Mt Parnitha National Park) are included in the NATURA 2000 Network (Dimopoulos *et al.*, 2012), but its habitat is not included in Habitat Types of Community Interest (Annex I, Council Directive 92/43/EEC).

Grecian fir is a monoecious tree, up to *ca* 30 m tall (Vidakovic, 1991), which reaches reproductive maturity in wild populations at an age of 30–35 years on average, but earlier (20–25 years) in isolated trees; maximum seed production is observed at the age of 60–100 years (Panetsos, 1975). 'Flowering' occurs in spring, in May (Christensen, 1997); female cones complete their external growth in early August and ripen in early autumn (September–October) of the same year; seed dispersal is carried out in late autumn (Panetsos, 1975). Masting, i.e. a full crop production in a particular year, is a quite common characteristic of the genus (Edwards, 2008) and has been reported to occur in Grecian fir every 2–4 years, on the basis of anecdotal evidence (Panetsos, 1975; Dafis, 1988; Politi *et al.*, 2011).

Parnitha National Park (NP) is located near Athens and includes Mt Parnitha (1413 m). The A. cephalonica forest extends over ca 3500 ha in an altitudinal belt from 600-800 m and upwards; in the summer of 2007, 2180 ha of the fir forest were burned. Grecian fir is a non-fire-resilient species and the developing cones along with the enclosed immature seeds were burned during the wildfire. Abies cephalonica is a late succession, shadepreferring species that has been reported to remain under shade for more than 60 years (Panetsos, 1975); it does not create a soil or canopy seed bank similar to other relict Abies spp. (e.g. A. pinsapo; Arista et al., 1997). In addition, its post-fire regeneration could not be possible from seeds dispersed from neighbouring trees, taking into account the open post-fire environment. Contrary to the general belief that silver fir forests do not burn, the above-mentioned forest biomass was entirely destroyed. Therefore, the post-fire regeneration of the NP fir forest has become a major environmental challenge ever since (Ganatsas et al., 2012). The need for A. cephalonica conservation actions is urgent, as its habitat was considerably degraded after the 2007 wildfire. Although the burnt subpopulations were the most diverse and differentiated, a large part of the total genetic diversity of the burnt trees probably still exists in the surviving subpopulations (Papageorgiou et al., 2015).

Reproduction, seed dispersal, germination and seedling establishment constitute the most critical stages in a plant's life cycle. The majority of fir species exhibit some degree of physiological dormancy, which is broken by a chilling pretreatment (Edwards,

2008; Baskin and Baskin, 2014). Excised embryos germinate readily and thus factors like poor oxygen exchange and the presence of an inhibitor have been assumed responsible for dormancy (Edwards, 2008). Variation of seed dormancy in firs, as reflected by germination percentages of fresh seeds, has been reported not only among species, but also for the same species in different provenances, habitats, crop years, etc. (Edwards, 2008; Baskin and Baskin, 2014). The degree of dormancy determines the duration of the chilling pretreatment (Edwards, 2008). On the basis of the recommendations for breaking seed dormancy and due to the above-mentioned variation, the International Rules for Seed Testing (International Seed Testing Association, 2007) distinguish Abies spp. into two groups: (a) firs with an absolute prechilling requirement (3 weeks cold stratification at 3-5°C) and (b) species, including A. cephalonica, with and without prechilling requirements; therefore double tests are advised.

A diachronic study of reproductive characteristics and seed germinability was carried out on material collected from unburned sites of Parnitha NP. The present study aimed to: (a) evaluate A. cephalonica cone and seed morphometric characteristics, (b) examine potential correlation between morphometric characteristics and masting years and (c) analyse seed germination requirements. Data on seed germination requirements are essential for an effective conservation strategy. These data subsequently lead to the necessary practical advice (e.g. recommendations for substantial cone-seed collections, successful germination tests and massive seedling production and growth in nurseries) for both forest ecologists and post-fire managers, ensuring thus a successfully applied restoration policy. As relatively little research has been carried out on Grecian fir seed germination (e.g. Dafis and Papageorghiou, 1980; Fady, 1992; Politi et al., 2011), data obtained in this study can contribute to both in situ and ex situ conservation efforts (Fady et al., 2016) and to a better understanding of germination mechanisms, seedling establishment and also natural forest regeneration.

Materials and methods

Cone collection and processing

During eight consecutive years (2007–2015, 2011 excluded), an average of 60 mature closed cones from *ca* 20 randomly selected trees (18–25, minimum–maximum values) were collected in autumn (mid-October) of each year from the unburned part of Parnitha NP fir forest (Table 1). Closed cones remained at

Table 1. Abies cephalonica cone biometric characteristics freshly matured cones were collected from the unburned Parnitha National Park in autumn (October) for eight consecutive years (2007–2015, 2011 excluded). Different letters represent significant differences between years (*P* < 0.05).

Year	Sampled trees	Sampled cones	Mass (g)	Diameter (cm)	Length (cm)	Length/diameter ratio	Number of seeds
2007	21	63	87.6 ± 2.6 ^a	4.0 ± 0.0^{a}	14.6 ± 0.2 ^a	$3.7 \pm 0.1^{a,c}$	276 ± 8 ^a
2008	22	60	64.9 ± 2.8 ^{b,d}	4.3 ± 0.5 ^a	12.2 ± 0.3^{b}	3.2 ± 0.1^{b}	265 ± 8 ^a
2009	18	48	99.1 ± 4.4 ^c	3.9 ± 0.1 ^a	13.9 ± 0.3 ^c	3.5 ± 0.1 ^a	281 ± 9 ^a
2010	21	63	-	-	-	-	262 ± 6 ^a
2012	18	39	69.8 ± 2.8^{d}	-	-	-	327 ± 11 ^b
2013	25	76	88.8 ± 4.0 ^a	4.2 ± 0.1 ^a	15.3 ± 0.3 ^d	$3.9 \pm 0.1^{a,c}$	353 ± 7 ^c
2014	20	52	60.8 ± 3.4^{b}	4.3 ± 0.2 ^a	13.6 ± 0.4^{c}	3.3 ± 0.1^{b}	331 ± 7 ^{b,c}
2015	25	75	89.0 ± 4.2 ^a	4.0 ± 0.1^{a}	15.3 ± 0.3 ^d	3.8 ± 0.1^{c}	336 ± 6 ^{b,c}

Freshly matured cones were collected from the unburned Parnitha National Park in autumn (October) for eight consecutive years (2007–2015, 2011 excluded). Different letters represent significant differences between years (P < 0.05).

room conditions (ca 20°C) for at least 2 weeks, until resin was dried, thus facilitating the cone opening, the separation of scales and seeds from the central cone axis and finally the seed extraction. Seeds were extracted manually from the disintegrated cones and seed wings were removed as well.

Additional processing of seeds was performed in two stages. In the first stage, aborted and insect-infected seeds were visually identified and removed. Larvae of *Choristoneura murinana* (affecting fir needles and buds, according to Tsopelas *et al.*, 2001) and *Dioryctria abietella* (consuming buds and cones after Kailidis and Georgevits, 1973) were observed in insect-infected seeds. The total amount of processed seeds was 142,412 in all eight collection years, ranging from 12,744 (2012) to 26,645 (2013).

In the second stage, a Seed Cleaner device with airflow (Agriculex Inc., Canada, CB-1 column seed blower, CB 107008) was used for the separation of sound and empty/dead seeds, on the basis of their specific seed mass values. All full seeds separated from the first stage (excluding aborted and insect-infected) were placed in the Seed Cleaner device for *ca* 15 s, using the appropriate airflow settings. Seeds separated from the airflow were divided into two categories, 'potentially sound' and 'potentially empty/dead', and were stored separately in aluminium containers at room conditions for a short time (less than 1 month) until the onset of germination experiments. Different experiments were conducted for the two above-mentioned categories. The term 'potential' is used to indicate that airflow does not fully separate empty/dead from sound seeds.

Cone biometric characteristics

Cone biometric characteristics, i.e. cone length, largest cone diameter (both recorded in millimetres) and fresh cone mass (weighed in grams), were measured 2–3 weeks after collection, using an electronic digital Vernier caliper and an analytical balance (N34120 Navigator portable electronic balance, OHAUS, Switzerland). The number of seeds per each cone, including infected and aborted seeds, was counted after the cone opening process. The number of infected seeds per cone was counted separately for all years, except for 2008 and 2009. Moreover, the mass of sound seed was measured for the years 2007–2008 and 2012–2015 (n = 18-138, depending on the annual percentage of empty seeds); after each measurement, a cut test (FAO, 1985) was performed to assess the percentage of empty seeds.

Germination experiments

Seed germination of 'potentially sound' seeds was examined in seeds from each cone separately (group A: seed lots 2007–2010 and 2013), or in seeds merged from cones in a single sample (group B: seed lots 2012–2015). The 2013 seed lot appears in both groups, as a number of cones had disintegrated during transfer and their excised seeds were merged into one sample. 'Potentially sound' seeds were placed in Petri dishes lined with two discs of filter paper and moistened with 8 ml of a fungicide solution. In group A, seeds from each cone were placed in many Petri dishes as required (maximum 30 seeds per Petri dish) and in group B, five Petri dishes with 20 seeds were placed per each condition.

In group A, the experiments were performed at 20°C, in continuous darkness (CD) after 4 weeks of cold stratification at 2–4°C. In group B, experiments were performed (a) at various temperatures without cold stratification, and (b) at 20°C, after various durations of cold stratification. The constant and

alternating (12/12 h) temperatures tested were 15, 20 and 20/10° C for seed lots 2012–2013 and 5, 10, 15, 20, 25 and 20/10°C for 2014–2015 (in addition, 30/20°C was tested on the 2015 seed lot). To test the effect of light on germination, experiments were conducted in alternating light/dark conditions (L/D, 12 h/12 h) and in CD. For the 2014 and 2015 seed collections, when experiments in light were completed, all dark samples were subsequently transferred to the corresponding light conditions. Durations of cold stratification tested were 4 and 8 weeks for the 2012 seed lot, 4, 6 and 8 weeks for the 2013–2014 seed lot and 2, 4, 6 and 8 weeks for the 2015 seed lot. After cold stratification seeds were transferred to 20°C, in L/D and CD, except for the 2013 seed lot which was tested only at 20°C CD.

The criterion of germination was visible radicle protrusion. Germination experiments were completed when no additional seeds germinated for 2 weeks. The rate of germination was measured by T_{50} , which is the time to 50% of final germination and was calculated according to the following formula:

$$T_{50} = T_1 + \{(N/2 - N_1) \times (T_2 - T_1)/(N_2 - N_1)\},\$$

where N is final germination, N_1 and N_2 are germination percentages prior to and after N/2, respectively, and T_1 and T_2 are the time taken to N_1 and N_2 , respectively (Skourti and Thanos, 2015). For experiments in continuous darkness (CD), Petri dishes were placed in metal light-proof containers and measurements were performed twice a week under green safelight. Germinated seeds were discarded after each count. When germination tests were completed, cut tests were performed on the non-germinated seeds and final germination percentages were corrected for every seed lot, excluding empty and dead seeds.

'Potentially empty' seeds were tested for germination at 20° C L/D after 4 weeks of cold stratification. Seeds were imbibed within two to three layers of filter paper and placed above two cotton layers in a plastic box. Germinated seeds were discarded after each count. When germination tests were completed, a cut test of a sub-sample of n = 200 seeds was performed.

Seed 'classification'

In order to assess the annual seed production and quality, seeds were divided into four categories: (a) germinable, (b) empty, (c) dead and (d) apparently viable but not germinated. The number of seeds in each category was calculated based on the experiments conducted every year for 'potentially sound' and 'potentially empty' seeds, as described above, and is expressed as a percentage. For reasons of homogeneity between groups A and B for 'potentially sound' seeds, experiments at 20°C CD after 4 weeks chilling were used to make the necessary calculations.

Seedling development

Subsequent to germination experiments, seedlings were grown in a growth chamber for a short period (at 15°C for 2–3 weeks) and then transplanted in planting trays (1 part humus:1 part peat:1 part perlite) outdoors in the nursery. The number of cotyledons of each of 3317 seedlings (135, 18, 301, 65, 1231, 600 and 967 seedlings in 2007, 2009, 2010, 2012, 2013, 2014 and 2015 collection years, respectively) was counted.

Statistical analysis

A two-level nested ANOVA was used to test differences in cone morphometric characteristics among years, followed by a Tukev's post-hoc analysis, and between trees of the same year. The relationship between cone length and seed number was assessed by calculating Pearson's correlation coefficient. Differences among the various temperatures and durations of chilling pretreatment for each seed lot were tested by a one-way analysis of variance (ANOVA), followed by Tukey's multiple comparisons test, or the non-parametric Kruskal-Wallis H test depending on whether the ANOVA assumptions were met (normal distribution and homogeneity of variance). In order to test the effect of light on seed germination, at each temperature, both with and without a chilling pretreatment, an *f*-test followed by a *t*-test was performed. All germination percentages were arcsine transformed prior to analysis. Statistical analyses for normality, Kolmogorov-Smirnov (K-S) and Shapiro-Wilk (S-W) test, were applied to data for the number of cotyledons (confidence level 95%). All analyses were performed using IBM SPSS Statistics 23.

Results

Average annual freshly collected cone mass varied from 60.8 ± 3.4 to 99.1 \pm 4.4 g and cone length from 12.2 \pm 0.3 to 15.3 \pm 0.3 cm; cone maximum diameter was ca 4.0 cm, a constant value in all collection years (Table 1). The cone length to diameter ratio was between 3.2 ± 0.1 and 3.9 ± 0.1 . Grecian fir produces heavier cones every other year, thus larger cones occur in alternate years, a pattern shown in fresh cone mass. The number of seeds per cone was ca 270 during the first 4-year post-fire period (2007-2010) and higher, ca 330, in the following years (2012-2015). Cone length is correlated to the number of seeds per cone in all years (Pearson's correlation coefficient: 0.470, 0.684, 0.756, 0.507 and 0.749 for 2008, 2009, 2013, 2014 and 2015, respectively) except for 2007, which is the year the wildfire occurred (Pearson's correlation coefficient: 0.209). The number of infected seeds per cone (data not shown) fluctuated widely between collection years. Lower values were recorded in masting years 2010 and 2015 (5 \pm 2 and 13 \pm 3, respectively) and higher values in the other years $(27 \pm 6 \text{ and } 133 \pm 13, \text{ minimum-maximum})$. The mean mass of sound seeds for collection years 2007, 2008, 2012, 2013, 2014 and 2015 was 71.4 ± 1.4 , 59.3 ± 2.3 , 64.0 ± 4.4 , 66.4 ± 1.4 , 67.4 ± 2.1 and 73.7 ± 1.6 mg, respectively. The two-level nested analysis of variance resulted in statistically significant differences for all A. cephalonica cone morphometric characteristics, both among years and among trees, except for cone diameter (Table 2). Abies cephalonica seedlings had three to eight cotyledons (Fig. 1), while the vast majority (98.4%) had five to seven cotyledons. The average value was 5.96 ± 0.01 (n = 3317) cotyledons per seedling, which shows a departure from normality (K-S: d = 0.302, P = 0.000; S-W: 0.814, P = 0.000); however, it should be considered as a normal distribution as the median and mode values (6.00 in each case) are very close to the mean (5.96).

Seeds in each cone were grouped into four categories: germinable, not germinated, dead and empty. The proportion of germinable seeds in each cone (Fig. 2) ranged from 0.6 to 60.9% in the examined seed lots with the considerably higher values recorded in masting years (39.4 and 60.9% in 2010 and 2015, respectively). However, empty seed percentage was consistently high in each yearly seed production, with lowest (29.3%) and highest values (81.8%) observed in the masting and lean crop years, respectively.

Table 2. Results of two-level nested analysis of variance on *Abies cephalonica* cone biometric characteristics

Biometric characteristic	Level	F	Р
Cone mass	Year	4.476	0.000
	Tree	12.742	0.000
Cone diameter	Year	1.216	0.304
	Tree	1.426	0.011
Cone length	Year	6.599	0.000
	Tree	9.314	0.000
Cone length/diameter	Year	5.629	0.000
	Tree	5.620	0.000
Number of seeds	Year	14.805	0.000
	Tree	3.417	0.000

Dead and not germinated seeds constitute a relatively low component each year, ranging from 3.0 to 32.8% and 1.4 to 14.8%, respectively.

Final germination of untreated healthy (sound) seeds in light exceeded 60% at the majority of the constant and alternating temperatures tested for collection years 2012–2015 (Fig. 3). In a few instances germination was somewhat lower: 49% at 15°C for 2012, 37% at 25°C and 54% at 20/10°C for 2014. In the masting year 2015, final germination exceeded 80% at the constant temperatures 5–25°C and the alternating temperatures 30/20°C. Optimal germination temperatures in light, based mainly on T_{50} values, were 20°C (T_{50} : 18–24 days, final germination 63.0–93.8%) and 15°C (T_{50} : 20–26 days, final germination 49.0–81.4%) depending on collection year; higher T_{50} values (43–78

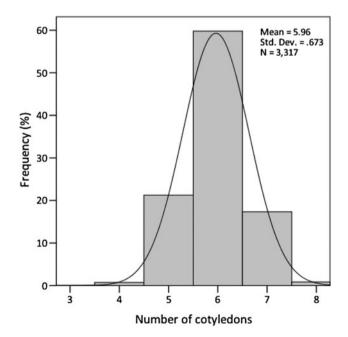


Fig. 1. Frequency distribution of the cotyledon number per *Abies cephalonica* seedling (n = 3317). Cotyledon number was counted in 135, 18, 301, 65, 1231, 600 and 967 young seedlings from 2007, 2009, 2010, 2012, 2013, 2014 and 2015 seed collection years, respectively.

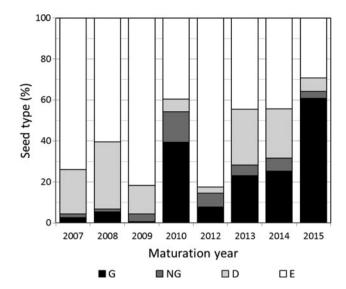


Fig. 2. Abies cephalonica seed classification for an 8-year post-fire period (2007–2015, 2011 excluded) in Parnitha National Park. For each yearly cone production, seeds were classified as germinable (G), apparently viable but not germinated (NG), dead (D) and empty (E) after (a) seed separation by a Seed Cleaner device with airflow, (b) germination experiments at 20°C in continuous darkness, after 4 weeks cold stratification at 2–4°C and (c) cut tests applied to seeds that did not germinate. Infertile and insect-infested seeds were discarded prior to classification.

days) were recorded in light at lower temperatures (5 and 10°C). Overall, germination experiments are completed within 4–5 weeks at higher temperature ($T \ge 15$ °C), while at lower temperatures (5-10°C) experiments are significantly prolonged, i.e. ca 15 weeks. However, final germination in darkness was highly temperature dependent, ranging from 0.5 to 96.2%; lower final percentages (<43%) were observed at optimal conditions for light germination, 15 and 20°C. Thus, light requirement for germination was found at 15 and 20°C for all collection years and at 20/10°C for 2013 and 2015. Seed germination was light indifferent at low (5 and 10°C) and high (25°C) marginal constant temperatures, with a prolonged germination period (T_{50} : 43–84 days). The ungerminated seeds from experiments held in darkness germinated sufficiently after they were transferred from dark to light conditions (Fig. 3C and D); thus A. cephalonica seeds are not skotodormant.

In four successive collection years (2012-2015) the effect of various chilling durations on seed germination at 20°C in light and darkness was studied (Fig. 4). In all years tested, final germination was statistically significantly promoted by cold stratification, but only in darkness, where 2-week pretreatment was sufficient for the promotion of germination. Germination in light was high, even without a cold stratification pretreatment; thus no promotion was observed. However, germination rate in light experiments was increased following stratification, especially at 5 and 10°C (Fig. 5A and B). A remarkable gradual reduction of the T_{50} of untreated seeds was noted at higher (>15°C) temperatures; T₅₀ was 9, 7 and 6 days after 2, 4 and 6 weeks of chilling for collection year 2015. During the highest period of cold stratification tested, i.e. 8 weeks, a small proportion of seeds, ca 8% for collection year 2015, germinated during the pretreatment (Fig. 5B).

Seed germination in each collection year was tested at 20°C in darkness after 4 weeks of cold stratification (Fig. 6). Final germination was successful in all collection years, in the range of 73.4–

89.2%, except for the lower final percentages observed in 2009 (15.1%), which is considered as the leanest seed-crop year, and in 2007 (57.2%), namely the wildfire year.

Discussion

Reproduction

Firs generally require 2 years to complete their reproduction cycle (Edwards, 2008), while a shorter period (18 months) is reported for A. cephalonica (Politi et al., 2011). Anthesis of the Grecian fir occurs at the beginning of May (Panetsos, 1975; Politi et al., 2011), bud burst takes place in early spring and almost 1 year after bud differentiation, the female cones elongate, followed by pollination and fertilization; seeds are developed inside the cones until autumn (October to November) when seed dispersal occurs (Panetsos, 1976; Politi et al., 2011). The cone axis remains on the tree canopy, unlike the scales and bracts which are dispersed along with the seeds. Masting is a common characteristic in Abies species, while intervals between full crop years vary significantly due to numerous factors (Edwards, 2008). In A. cephalonica, a 2- to 4-year periodicity for masting has been reported (e.g. Panetsos, 1975; Dafis, 1988). In this 8-year study, masting occurred twice (2010 and 2015).

Morphometric characteristics

The size, the shape and the cone mass along with other morphometric characteristics, e.g. exerted bracts in A. cephalonica cones (Tan and Iatrou, 2001), correspond to diagnostic characters for the identification of Abies species (Panetsos, 1976). The female cones are erect and cylindrical, reaching a size of (10) 12-(16) $17 \times (3)$ 4–5 cm at maturity (Panetsos, 1976; Christensen, 1997; Tan and Iatrou, 2001). The presented cone length x cone diameter dimensions (see Table 1) are in agreement with the above mentioned length and diameter values, even though minimum and maximum values deviate. Slightly higher mean values were found in samples from Mt Ainos NP (Cephalonia Island), especially during a masting year (Politi et al., 2011). In the present study the masting years and cone morphometric characteristics were not correlated. Grecian fir produces heavier cones every other year; this pattern was obtained with fresh cone mass and should be confirmed with dry cone mass in the future. Cone collection occurred more or less at the same period every year, therefore this pattern could be the result of either an endogenous rhythm or the prevailing climatic conditions. The mean number of seeds per cone was different for the years 2007-2010 (fewer seeds per cone) and 2012-2015, and was not associated with the mean values of the cone morphometric characteristics for the same periods. As the mean number of seeds corresponds to the visibly 'potentially sound' seeds, this differentiation could be attributed to the variation on the number of infected and aborted seeds, as well as the climatic conditions during the reproduction period. The minimum and maximum values regarding the number of seeds per cone are higher than those reported in a series of cone collections from Cephalonia Island (Panetsos, 1975). The average mass for sound and empty seeds is similar to that found from a study at the same region, Parnitha NP (Panetsos, 1976). Seed mass is considerably lower in several other fir species, e.g. A. balsamea, A. grandis, A. lasiocarpa and A. procera (Edwards, 2008). In general, data on sound seed mass of fir species are few as it is not usually mentioned in research papers.

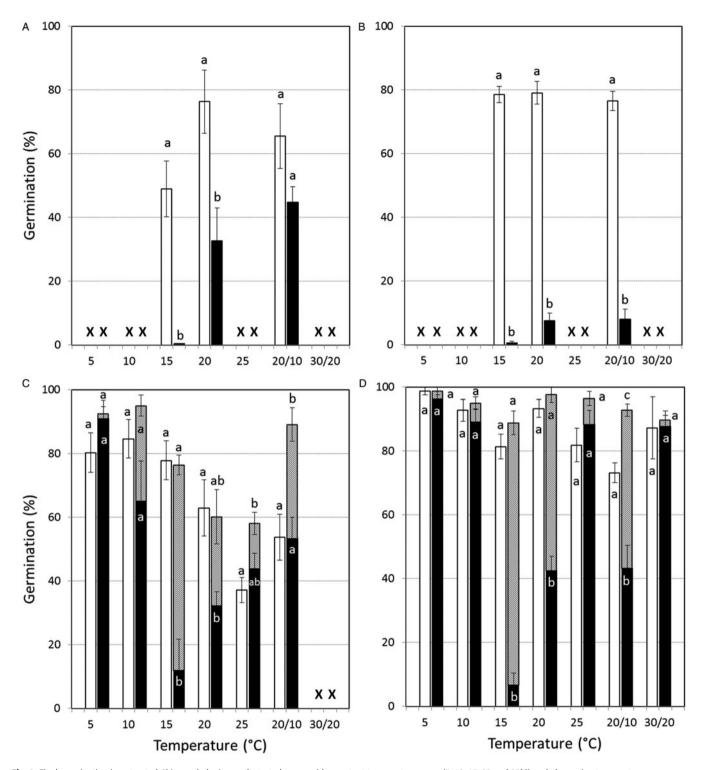


Fig. 3. Final germination in untreated *Abies cephalonica* seeds, tested over a wide constant temperature range (5, 10, 15, 20 and 25°C) and alternating temperatures (20/10 and 30/20°C) in light (12 h photoperiod, white bars) and in continuous darkness (black bars) for collection years 2012 (A), 2013 (B), 2014 (C) and 2015 (D). For 2014 and 2015, when experiments in light were completed, all dark samples were subsequently transferred to the corresponding light conditions (grey bars). Different letters represent significant differences under different light conditions within each temperature (*P* < 0.05); X, not tested.

High percentages of empty seeds have been reported in several fir species (Edwards, 2008), as observed in the present study for *A. cephalonica* annual seed production from Parnitha NP. These values were quite similar to other reports [e.g. 32–53% in Panetsos (1976); 73–97% in Politi *et al.* (2011); 18.5–32.5% in Stamatopoulos (1995)]. In *Abies* species, the presence of empty

seeds has been attributed to frost during pollination, insect damage following pollination, pollination efficiency, inbreeding (lethal alleles), seed collection period and amounts of pollen associated with masting and lean crop years (Arista and Talaverna, 1994; Kormuťák and Lindgren, 1996; Arista *et al.*, 1997; Owens and Morris, 1998; Houle, 1999; Edwards, 2008; Cremer *et al.*, 2012;

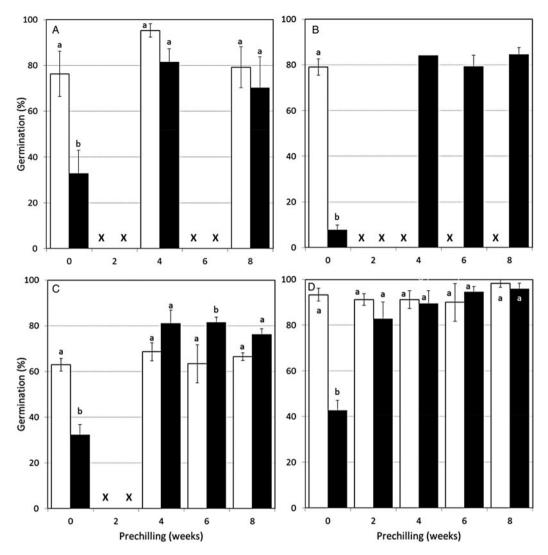


Fig. 4. The effect of various chilling durations (0, 2, 4, 6 and 8 weeks) on final germination of *Abies cephalonica* seeds at 20°C, in light (12 h photoperiod, white bars) and dark (black bars) for collection years 2012 (A), 2013 (B), 2014 (C) and 2015 (D). Different letters represent significant differences under different light conditions within each temperature (*P* < 0.05); X, not tested.

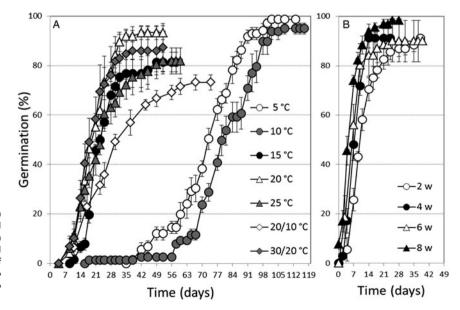


Fig. 5. Time course of *Abies cephalonica* seed germination in (A) untreated seeds examined at constant (5, 10, 15, 20 and 25°C) and alternating (20/10 and 30/20°C) temperatures in light (12 h photoperiod); and (B) previously stratified (at $2-4^{\circ}\text{C}$ in darkness) seeds for an increasing period of time (2, 4, 6 and 8 weeks) and subsequently transferred to 20°C in light throughout; both experiments correspond to the masting year (cone and seed collection of 2015).

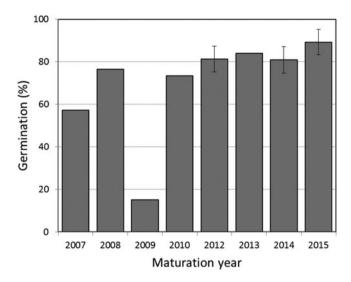


Fig. 6. Final germination of *Abies cephalonica* seeds at optimal temperature (20°C) in continuous darkness; seeds were previously stratified for 4 weeks at 2–4°C in darkness. Germination experiments implemented for eight successive, post-fire years (2007–2015, 2011 excluded).

Rossi et al., 2012). In the Grecian fir from Parnitha NP, the lowest empty seed percentage values (29–39%) were assessed in the two masting years, while the highest values (up to 82%) were observed in the leanest crop year. In agreement with the above-mentioned results, the germinable A. cephalonica seed contribution reached considerably high values in masting years (39.4 and 60.9% in 2010 and 2015, respectively). In a previous cone–seed collection 40 years ago (Panetsos, 1976), the proportion of filled (sound, 53.3%), empty (33.6%), and insect infested (13.1%) seeds achieved quite comparable percentages to the presented data for the masting year.

In the present study, the most frequent cotyledon number was six, ranging from three to eight per seedling, while in *Abies* species cotyledons ranged from two to 14 (Edwards, 2008). This characteristic has been shown to play an important role in seedling survival in other conifers (e.g. *Pinus halepensis*), where cotyledon number per seedling is positively correlated with photosynthetic surface, seed size and seedling survival (Daskalakou and Thanos, 2010).

Seed germination

Previous studies have mainly focused on germination experiments conducted (a) in natural conditions at the nursery (e.g. Wenhui et al., 2006, Strandby Andersen et al., 2008, Boncaldo et al., 2010), (b) in a single temperature at the laboratory, often only after cold stratification (Kurt et al., 2016), and (c) through priming techniques for reducing the time required to break dormancy, and at the same time avoiding the high fungal damage caused by prolonged chilling pretreatments (e.g. Ma et al., 2003; Doody and O'Reilly 2005). Moreover, the interpretation of germination results for Abies species, and A. cephalonica in particular, has been difficult as experiments often suffer fungal damage while germination values are not usually corrected for full seeds; empty seed percentage is always a critical parameter in these seed samples.

Seeds of *A. cephalonica* from Parnitha NP germinate over a wide temperature range without any pretreatment, at both constant and alternating temperatures. Successful germination occurs

in light, at temperatures between 5 and 25°C, and the fastest rate of germination occurs at 15 and 20°C. Dark germination is lower only in the more favourable germination temperatures, thus indicating a temperature-dependent light-promoting effect. The lightpromoting effect in A. cephalonica is also found in other Abies species; light promoted germination percentage in A. alba (Messeri et al., 1963) and germination rate in A. chensiensis (Jiang-Shan et al., 2003), A. amabilis, A. grandis and A. laciocarpa (Li et al., 1994). The presence of dormancy indicated in previous studies of A. cephalonica seed germination (Politi et al., 2011), was found because experiments were conducted in darkness, at light requiring temperatures, and are thus in agreement with the findings of this study. Finally, in the present study, the ungerminated seeds that were previously imbibed in darkness germinate readily when transferred to light, and thus A. cephalonica seeds are not skotodormant.

According to the present results, a 4-week-long cold stratification does not affect final germination at optimal conditions, although it increases the germination percentages at 15 and 20°C in darkness and, as expected, the germination rate of *A. cephalonica* at all temperatures tested. A longer period of cold stratification (6–8 weeks) shows only a marginal effect on germination time, also reported by Stamatopoulos (1995), while some seeds do germinate during chilling. Therefore, *A. cephalonica* seeds show a dual strategy of germination as they can germinate optimally at warm temperatures in the light while a cold pretreatment may further enhance germination rate and percentages at suboptimal conditions.

Seeds of A. cephalonica are shed in autumn and, as shown in the present study, they can optimally germinate without any cold treatment. However, germination does not take place during autumn or early winter because the particular temperatures recorded within the mountainous belt of the species' geographical distribution are considerably lower than those required (≥15°C). On the other hand, the temperatures experienced by seeds during this 'wet and cold season' (November to February) may either prime seeds or promote slow germination so that a rapid seedling growth would take place by the end of winter and concurrently with the rise of temperatures. In the current, largely fluctuating Mediterranean climatic conditions, the cold season may be any combination of length and wetness; whatever the climatic scenario, the seeds of A. cephalonica are well adapted to germinate by the end of winter (sometimes observed to emerge in snow beds) or by early spring at the latest (as a result of stratification, spring rising temperatures or both). In a warmer and drier future, predicted for the Mediterranean area, seeds might be able to germinate early in the rainy season but only in forest gaps (as we have shown that light acts favourably) and this might lead to either seedling decimation upon later-occurring frost conditions or successful establishment in an ensuing mild winter. Furthermore, the promotion of germination in non-chilled seeds by light might be an ecological advantage in mixed forests, with A. cephalonica encroaching through deciduous tree stands.

Even though the overall pattern of germination behaviour did not vary among various seed lots (collected and tested over eight consecutive years), final percentages were higher for those seeds that matured during the masting years. This finding requires further investigation but it could be tentatively attributed to the higher percentage of full seeds produced in masting years.

In conclusion, *A. cephalonica* cone and seed collection, seed germination experiments and a succeeding massive seedling production for restoration purposes are recommended during the masting years. Grecian fir seeds show a dual germination strategy;

they can germinate optimally either at warmer temperatures in the light without any pretreatment or at suboptimal conditions after a cold stratification, which may further enhance germination rate and final percentages. Grecian fir is well adapted to germinate by the end of winter or by early spring (February to March) at the latest (as a result of stratification, spring rising temperatures or both), when a massive seedling occurrence was observed in the field. Therefore, the data obtained in this study contribute to both the understanding of the germination mechanisms in the field and the proper *in situ* and *ex situ* management of the Grecian fir.

Acknowledgements. The authors are grateful to Dr Despina Paitaridou, Kostas Ioannidis, Victoria Menteli and Dr Asimina Skouteri for their contribution in collecting cones. We also thank the local Forest Department (Attica Region) and the Management Body of Parnitha National Park for their assistance.

Conflicts of interest. None.

Financial support. This work was partly supported by the project "Contribution to the post-fire management of Parnitha National Park" (2013–2015), a national research project that was assigned by the Hellenic Ministry of Environment and Energy, General Directorate of Development and Forest Protection and Agroenvironment and funded by the Green Fund.

References

- Arista M, Herrera J and Talavera S (1997) Abies pinsapo Boiss.: a protected species in a protected area. *Bocconea* 7, 427–436.
- Arista M and Talavera S (1994) Phenology and anatomy of the reproductive phase of Abies pinsapo Boiss. (Pinaceae). Botanical Journal of the Linnean Society 116, 223–234.
- Aussenac G (2002) Ecology and ecophysiology of circum-Mediterranean firs in the context of climate change. *Annals of Forest Science* **59**, 823–832.
- Baskin CC and Baskin JM (2014). Seeds, Ecology, Biogeography and Evolution of Dormancy and Germination (second edition). Academic Press, Elsevier.
- Boncaldo E, Bruno G, Sicoli G, Tommasi F and Mastropasqua L (2010) Germinability and fungal occurrence in seeds of *Abies alba* Mill. populations in southern Italy. *Plant Biosystems* **144**, 740–745.
- Christensen KI (1997) Abies Miller, pp. 2–3 in Strid A and Tan K (eds), Flora Hellenica. Volume 1. Koenigstein, Koeltz Scientific Books.
- Cremer E, Ziegenhagen B, Schulerowitz K, Mengel C, Donges K, Bialozyt R, Hussendoerfer E and Liepelt S (2012) Local seed dispersal in European silver fir (*Abies alba* Mill.): lessons learned from a seed trap experiment. *Trees* 26, 987–996.
- Dafis S (1988) Silvicultural treatment of fir's forest in Greece, pp. 110–128 in Scientific Annals of Agriculture and Forestry Department, Volume ΛA, Aristotle University of Thessaloniki.
- Dafis S and Papageorghiou W (1980) Einfluss von Licht und Dunkel auf die Keimungsfähigkeit der Samen verschiedenen Holzarten, pp. 108–117 in Scientific Annals of School of Agriculture and Forestry, Volume ΚΓ, Aristotle University of Thessaloniki.
- Daskalakou EN and Thanos CA (2010) Postfire seedling dynamics and performance in *Pinus halepensis* Mill. populations. Acta Oecologica 36, 446–453.
- Dimopoulos P, Bergmeier E, Eleftheriadou E, Theodoropoulos K, Gerasimidis A and Tsiafouli M (2012) *Identification and Interpretation Guide for the Forest Habitats of Greece*. Agrinio, University of Western Greece Publ.
- Dimopoulos P, Raus Th, Bergmeier E, Constantinidis Th, Iatrou G, Kokkini S, Strid A and Tzanoudakis D (2013) Vascular Plants of Greece: An Annotated Checklist. Berlin: Botanischer Garten und Botanisches Museum Berlin-Dahlem; Athens, Hellenic Botanical Society.
- Doody P and O'Reilly C (2005) Effect of moist chilling and priming treatments on the germination of Douglas fir and noble fir seeds. Seed Science and Technology 33, 63–76.
- **Edwards GW** (2008) Pinaceae-Pine family: *Abies P. Mill.-fir*, pp. 149–198 *in*Bonner FT and Karrfalt RP (Eds) *The Woody Plant Seed Manual.* Agriculture Handbook 727. United States Department of Agriculture, Forest Service.

- Fady B (1992) Effect of osmotic stress on germination and radicle growth in five provenances of *Abies cephalonica* Loud. *Acta Oecologica* 13, 67–79.
- Fady B, Aravanopoulos FA, Alizoti P, Mátyás C, von Wühlisch G, Westergren M, Belletti P, Cvjetkovic B, Ducci F, Huber G, Kelleher CT, Khaldi A, Bou Dagher Kharrat M, Kraigher H, Kramer K, Mühlethaler U, Peric S, Perry A, Rousi M, Sbay H, Stojnic S, Tijardovic M, Tsvetkov I, Varela MC, Vendramin GG and Zlatanov T (2016) Evolution-based approach needed for the conservation and silviculture of peripheral forest tree populations. Forest Ecology and Management 375, 66–75.
- FAO (1985) A Guide to Forest Seed Handling: With Special Reference to Tropics, R.W. Willan (compiler). Food and Agriculture Organization of the United Nations. FAO Forestry paper 20/2 FAO. Danida Forest Seed Center. Humlebaek, Denmark.
- Farjon A (2010) Abies cephalonica Loudon. A Handbook of the World's Conifers. Volume I. Leiden, Boston, Brill.
- Ganatsas P, Daskalakou E and Paitaridou D (2012) First results on early post-fire succession in an *Abies cephalonica* forest Parnitha National Park, Greece. *i-Forest* 5, 6–12.
- **Gardner M and Knees S** (2016) *Abies cephalonica*. The IUCN Red List of Threatened Species 2016: e.T38320A101026687. Downloaded on 6 December 2016.
- Houle G (1999) Masting in Abies balsamea, Acer saccharum and Betula alleghanienis in an old growth, cold temperate forest of north-eastern North America. Journal of Ecology 87, 413–422.
- **International Seed Testing Association** (2007) *International Rules for Seed Testing, 2007 edition.* Bassersdorf, Switzerland, ISTA.
- Kailidis DS and Georgevits R (1973) The forest insects of Greece, in Scientific Annals of Agriculture and Forestry Department, Volume VX, Aristotle University of Thessaloniki.
- Kormuťák A and Lindgren D (1996) Mating system and empty seeds in silver fir (*Abies alba Mill.*). Forest Genetics **3**, 231–235.
- Kurt Y, Frampton J, Isik F, Landgren C and Chastagner G (2016) Variation in needle and cone characteristics and seed germination ability of Abies bornmuelleriana and Abies equi-trojani populations from Turkey. Turkish Journal of Agriculture and Forestry 40, 169–176.
- Jiang-Shan L, Qing-Mei L and Zong-Qiang X (2003) Seed germinating characteristics of the endangered plant Abies chensiensis. Chinese Journal of Plant Ecology 27, 661–666.
- Li XJ, Burton PJ and Leadem CL (1994) Interactive effects of light and stratification on the germination of some British Columbia conifers. *Canadian Journal of Botany* 72, 1635–1646.
- Ma Y, Feurtado JA and Kermode AR (2003) Effect of solid matrix priming during moist chilling on dormancy breakage and germination of seeds of four fir species. *New Forests* 25, 49–66.
- Messeri A, Innamorati M and Jacopi Z (1963) Germinazione e accrescimento dell'abete bianco (*Abies alba* Mill.) in diverse condizioni termiche e fotoperiodiche. *Giornale Botanico Italiano* **70**, 287–302.
- Owens JN and Morris SJ (1998) Factors affecting seed and cone development in Pacific silver fir (*Abies amabilis*). *Canadian Journal of Forest Research* **28**, 1146–1163.
- Panetsos CP (1975) Monograph of Abies cephalonica Loudon. Annales Forestales (Zagreb) 7/1, 1–25.
- Panetsos CP (1976) Cone and seed characters of Greek fir (Abies cephalonica Loudon). To Dasos 73–74, 17–23.
- Papageorgiou AC, Kostoudi C, Sorotos I, Varsamis G, Korakis G and Drouzas AD (2015) Diversity in needle morphology and genetic markers in a marginal Abies cephalonica (Pinaceae) population. Annals of Forest Research 58, 217–234.
- Politi P-I, Georghiou K and Arianoutsou M (2011) Reproductive biology of Abies cephalonica Loudon in Mount Aenos National Park, Cephalonia, Greece. Trees 25, 655–668.
- Rossi S, Morin H, Laprise D and Gionest F (2012) Testing masting mechanisms of boreal forest species at different stand densities. Oikos 121, 665–674.
- Skourti E and Thanos CA (2015) Seed afterripening and germination photoinhibition in the genus Crocus (Iridaceae). Seed Science Research 25, 306–320.
- **Stamatopoulos E** (1995) Grecian fir natural regeneration in Parnitha NP. Department of Forestry and Natural Environment, Aristotle University of Thessaloniki.

- Strandby Andersen U, Prado Córdova JP, Braüner Nielsen U and Kollmann J (2008) Provenance variation in germination and seedling growth of *Abies guatemalensis* Rehder. *Forest Ecology and Management* **255**, 1831–1840.
- Tan K and Iatrou G (2001) Endemic plants of Greece. The Peloponnese. Copenhagen, Gads Publishers Ltd.
- **Tsopelas P, Angelopoulos A, Economou A, Voulala M and Xanthopoulou E** (2001) Monitoring crown defoliation and tree mortality in the fir forest of Mount Parnis, Greece, pp. 253–258 in Radoglou K (ed), Proceedings from the
- International Conference 'Forest Research: a challenge for an integrated European approach', volume I, 27 August to 1 September, 2001, Thessaloniki, Greece.
- **Vidakovic M** (1991) *Abies* Mill.-Fir-Pinaceae, pp. 53–116, in Boro Brekalo (ed), *Conifers: Morphology and Variation*, Graficki Zadov-Hrvatske, Yugoslavia.
- Wenhui Z, Xiaobo X and Jianyun Z (2006) Study on reproduction ecology of endangered species Abies chensiensis. Acta Ecologica Sinica 26, 2417–2424.