# How to Use Replication Assignments for Teaching Integrity in Empirical Archaeology

Ben Marwick , Li-Ying Wang , Ryan Robinson , and Hope Loiselle

#### **ABSTRACT**

The value of new archaeological knowledge is strongly determined by how credible it is, and a key measure of scientific credibility is how replicable new results are. However, few archaeologists learn the skills necessary to conduct replication as part of their training. This means there is a gap between the ideals of archaeological science and the skills we teach future researchers. Here we argue for replications as a core type of class assignment in archaeology courses to close this gap and establish a culture of replication and reproducibility. We review replication assignments in other fields and describe how to implement a replication assignment suitable for many types of archaeology programs. We describe our experience with replication in an upper-level undergraduate class on stone artifact analysis. Replication assignments can help archaeology programs give students the skills that enable transparent and reproducible research.

Keywords: archaeology, education, teaching, learning, reproducibility, replication, open science

El valor de los nuevos conocimientos arqueológicos está fuertemente determinado por su credibilidad, y una medida clave de la credibilidad científica es cuán replicables son los nuevos resultados. Sin embargo, pocos arqueólogos aprenden las habilidades necesarias para llevar a cabo la replicación como parte de su entrenamiento. Esto significa que existe una brecha entre los ideales de la ciencia arqueológica y las habilidades que enseñamos a los futuros investigadores. Aquí defendemos las repeticiones como un tipo central de asignación de clase en los cursos de arqueología para cerrar esta brecha y establecer una cultura de replicación y reproducibilidad. Revisamos las asignaciones de replicación en otros campos y describimos cómo implementar una asignación de replicación adecuada para muchos tipos de programas de arqueología. Describimos nuestra experiencia con la replicación en una clase de pregrado de nivel superior en análisis de artefactos de piedra. Las asignaciones de replicación pueden ayudar a los programas de arqueología a proporcionar a los estudiantes habilidades que permiten una investigación transparente y reproducible.

Palabras clave: arqueología, educación, enseñanza, aprendizaje, reproducibilidad, replicación, ciencia abierta

In his influential study of replication, sociologist of science Harry Collins argued that replication is at the core of scientific practice, writing "Replicability . . . is the Supreme Court of the scientific system" (Collins 1992:19). Like other observers of science, Collins claimed that in replication, private observations become communal facts, offering vital protection from error and fraud. In this article, we propose a new type of assignment for the archaeology classroom, the replication report, to better align the practice of teaching archaeology with the scientific ideals of transparency and openness (Nosek et al. 2015). The replication report assignment involves four steps for students: (1) analyzing a published report to determine the main claims made by the authors of that report, (2) obtaining the data used by the authors, (3) analyzing that data to determine if one or more of the authors' claims are reliable, and (4) submitting a research compendium that documents the work in a reproducible format, including the code and data used in the assignment.

We describe how to implement a replication report assignment suitable for upper-level undergraduates and graduate students in archaeology. Our experience is based on an upper-level archaeology class on stone artifact analysis taught during the spring quarter of 2019 at the University of Washington. The class format includes a weekly cycle of lectures, discussion seminars, and hands-on laboratory activities. The assignments include seminar notes, lecture quizzes, laboratory worksheets, and two longer empirical reports. For the term that we report here, the class had 16 students and one graduate student teaching assistant. This is a typical size for this class, and similar to the usual size of upper-level laboratory classes in the archaeology program at the University of Washington. Our students are mostly social science and humanities majors with varying levels of statistical competence. Here, we survey the literature on similar types of assignments in other fields to identify common elements that have been identified as important principles and skills, we describe our assignment and discuss student feedback on our implementation, and finally, we offer recommendations for how to use replication reports to teach archaeology students.

To enable reuse of our materials and improve reproducibility and transparency according to the principles outlined in Marwick and authors (2017), we include all our assignment

Advances in Archaeological Practice 8(1), 2020, pp. 78–86 Copyright 2019 © Society for American Archaeology DOI:10.1017/aap.2019.38

materials, as well as the entire R code used for all the analyses and visualizations contained in this article, in our compendium at http://doi.org/10.17605/OSF.IO/DBSW9. This versioncontrolled compendium also contains the raw data for the analyses reported here. The figures and results presented here can be independently reproduced with the code and data in this repository. In our compendium, our code is released under the MIT license, our data as CC-0, and our figures, assignment instructions, and grading rubric as CC-BY, to enable maximum reuse (for more details, see Marwick 2017).

#### WHAT IS REPLICATION?

Barba (2018) points out that although there has been prolific discussion of the terms "reproducibility" and "replication" in many disciplines in recent years, confusion and conflicting uses are widespread. In her survey of relevant literature, Barba finds that some fields make no distinction between "reproducibility" and "replication." Among fields that do recognize a distinction between the two, the meanings are sometimes directly inverted. Here we follow what Barba has identified as the most common, long-established, and highly cited definitions of these terms, as also recently recommended by the National Academies of Sciences, Engineering, and Medicine (2019). Reproducibility is the ability to obtain results by using the same data, code, and procedures provided by the original authors (Marwick 2017). This is only possible when the authors make all those materials available; for example, in a research compendium (Marwick et al. 2018). Replication is the ability to arrive at the same scientific conclusions in a new study, collecting new data (possibly with different methods) and completing new analyses.

In the following section, we briefly survey replication assignments described in other fields to show the variety of forms this usually takes. Replication assignments across different fields may not fit strictly into the above definition of replication because they do not always involve a completely new study. Nevertheless, we consider that if a study departs from any of the original materials (e.g., new data with previously published code, or new code with previously published data), then it fits broadly within the definition of replication.

# HOW DO DIFFERENT DISCIPLINES **USE REPLICATION ASSIGNMENTS?**

Some of the earliest discussions of replication in university curricula appear in economics and psychology (Höffler 2013; Standing et al. 2014). Ball and Medeiros (2012) describe their TIER (Teaching Integrity in Empirical Research) protocol for undergraduate economics students at Haverford College. This is intended to ensure that a student's work is replicable by the instructors. When students submit their final project report, their submission must contain four elements: the raw data files, a metadata file, script files of code used to analyze the data, and public availability (i.e., deposit in an open repository such as Dataverse). Frank and Saxe (2012) describe how they teach undergraduates (at MIT) and graduate students (at Stanford) to do in-class replications of recent, cutting-edge psychology experiments, and note that several projects from their undergraduate

course have even been part of successful publications. More recently Hawkins and authors (2018) reported on 11 replication assignments from a psychology graduate seminar at Stanford, finding that the replications typically yielded effects that were smaller than the originally published ones. Similarly, Jern (2018) describes how students in a psychology course completed replication assignments by using statistical methods of the original research articles with new data collected by the students outside of class

Students in Stanford University's graduate course Advanced Topics in Networking are given a replication assignment in which they are asked to replicate "classic" computer networking experiments (Yan and McKeown 2017). Students work in pairs and receive modest instructor support. The assignment entails selecting appropriate emulation software, communicating with the original authors, obtaining the authors' materials, replicating the experiment, and publicizing their results through both an in-class presentation and a blog post on a program website. We classify this as a replication assignment because many students could not obtain the original code from the authors and had to write their own for the assignment. Since 2012, more than 200 undergraduate and graduate students have participated in this assignment with an 86% success rate (Yan and McKeown 2017). Student feedback suggests high satisfaction with the assignment, citing unique educational value, improved understanding of the original material, and the acquisition of professional skills. In some cases, students personally contributed to the network engineering literature when their replications exposed inaccuracies in original experiments, which were then presented to and publicly amended by the authors (Yan and McKeown 2017).

In describing her political science classes at the University of Cambridge, Janz (2016) argues that reproducibility and replication should be held as the gold standard for scientific research. She states that teaching these concepts should be a necessary component of graduate studies, to ensure students can make their own future work reproducible. Janz reports on her class in which about 15 students undertake replication assignments over eight weeks, including providing weekly updates to each other to gain insight and feedback. Janz describes two possible levels of assignment suitable for different lengths of the term and levels of the students: duplication (aiming for the exact same results based on the exact same dataset with exactly the same methods) and replication (testing the robustness of previous research results by employing newly collected data, new variables, or new model specifications). Duplication, which we would define here as reproduction, may be beneficial for lower-level students, while upper-level students can replicate a study and contribute original data, potentially leading to publication. Janz (2016) describes how replication assignments are a growing trend in political science departments (noting that R and STATA are commonly used) and reviews many of the practical challenges of doing replication assignments in a graduate course. She also responds to six typical criticisms of replication assignments and points out the need for universities to nurture a culture of reproducibility and replication to ensure that the gold standard of reliable, credible, and valid research is not just an empty phrase.

The Freie Universität Berlin extracurricular graduate seminar course Digital Open Science aims to teach open science practice and assigns replication projects, mostly involving neuroimaging

topics (Toelch and Ostwald 2018). These projects are carried out with a variety of typical open science software tools and services, including Python, R, Git, GitHub, and the Open Science Framework. Students first receive extensive lectures and hands-on tutoring, then choose a simple neuroscience experiment to replicate. Finally, they present their results at a symposium. The course's primary goal is to teach students the value of verifying data on which their own future research might rely. Students have reported a high rate of engaging in open science practices after taking the class, and 80% of the participants said that they believed the open science techniques would improve their future research as professionals (Toelch and Ostwald 2018). Millman and authors (2018) describe a similar course at the University of California at Berkeley that teaches students how to use open science tools to complete a capstone replication assignment on neuroscience topics.

This brief survey demonstrates that replication assignments are widely known in economics, psychology, political science, neuroscience, and other fields (e.g., Roettger and Baer-Henney 2018). Common elements include group work, use of open source software and services to make the replication results openly accessible to anyone, and a scaffolded, stepwise approach to the task to ensure that students receive instructor support at multiple stages throughout the assignment. To the best of our knowledge, replication assignments are not common in archaeology programs, although the tools and data structures are generally similar to other social sciences. We posted a message to the Society for American Archaeology Teaching Archaeology Interest Group e-community on May 27, 2019, to ask for examples of replication assignments used in teaching archaeology and received no replies from anyone teaching with replication. More broadly in archaeology, replication and reproducibility have received limited, but growing, attention. Elsewhere, we have documented recent rapid increases in the number of publications that include code and data to enable readers to reproduce the published results (Schmidt and Marwick 2019).

# HOW TO CONDUCT A REPLICATION ASSIGNMENT IN ARCHAEOLOGY

In this section, we describe our replication assignment and how we assessed its effectiveness. A brief discussion of our replication report assignment was announced at the beginning of the 10-week-long term to give students background about the purpose and concepts of replication and our expectations. Our replication report assignment consisted of three small, graded activities to scaffold the preparation of the final report. The first step started from Week Four and each step was separated by one week to give students time to work and submit their final reports, due on Week Seven. Students were expected to work in groups of three to four people but to submit their assignments for each of the three steps and the final report individually. Submissions for each step were graded as complete/incomplete, with feedback provided individually via the Canvas learning management system, and collectively during class meetings. Our course had no prerequisites, so we assumed no prior knowledge of the free and open source R programming language among the students and were prepared to teach them as complete novices. We chose R (R Core Team 2019) because it is widely used by archaeologists

(Schmidt and Marwick 2019), and also commonly taught in undergraduate classes in social sciences and statistics (Baumer et al. 2014; Cetinkaya-Rundel and Rundel 2018; Dvorak et al. 2019). We were also prepared for students to have no prior experience with replication assignments.

### Step 1: In Groups, Select a Study to Replicate

For the first step, we supplied students with a list of journal articles that included raw data and R code either in supplemental files or deposited in open data repositories. This list, which is updated regularly but is not exhaustive, is currently online at https://github. com/benmarwick/ctv-archaeology. Working in groups of three to four, students selected a journal article from this list as their target article for the assignment. We encouraged them to choose a target article about a stone artifact analysis that looked interesting to them. We also required students to set up an open communication channel for their group to ensure they had an easy way to discuss their selection of the target article. We used Slack (https:// slack.com/), a free cloud-based web application for team communication (Perkel 2017), to help them collaborate with each other efficiently. The instructor and teaching assistant were members of all the student group channels in order to supervise, provide guidance, and support good communication habits. Students were required to individually submit the full bibliographic reference for their target article to complete step one.

## Step 2: Identify the Key Claims and Data in the Study

For step two of the assignment, students were required to work with their groups to identify two to three key claims made by the authors of their target article. They were told to study the data visualizations in the article to identify which figures seemed to best support the authors' claims. Recreating these one to two visualizations was a key task for the students in the production of their final report. A second task for step two was for students to identify and obtain the raw data files of their target article. The list of articles that the students chose from only included articles for which data were openly available. This removed the need for students to contact authors to request data, which may have added the risk of a long wait for a favorable reply, refusal to share, or no reply. To complete step two, each student was required to submit a short statement summarizing the two to three key claims of their target paper, and the raw data file.

## Step 3: Begin the Replication Analysis and Get Instructor Feedback

Step three of the assignment required students to create a file structure on their computer to organize their assignment files, following basic guidance in Marwick and authors (2018). They also had to download an R Markdown template file and write a small amount of R code to read in the raw data and explore it with one basic visualization, using data in the target article. R Markdown is a file format for making reproducible documents with R. An R Markdown document is written in markdown (a simple plain text format) and contains chunks of embedded R code (Xie et al. 2018). The document can be easily converted into many standard formats, such as Microsoft Word, PDF, and HTML; we provide more detail about this in Marwick (2017). We prepared an R Markdown

template file with some basic headings (following the IMRaD, or Introduction-Method-Results-and-Discussion, format) and empty code chunks to provide guidance on how many code chunks were expected and where in the document they should appear. As students wrote their R code and encountered errors, they were encouraged to share screenshots on Slack so the instructors could assist with troubleshooting. Following this step, the instructor met with each group to review the main claims identified by the students, review the visualizations they had chosen to replicate, and provide guidance on writing the R code to produce the key visualizations.

## Step 4: Complete the Replication Analysis and Submit the Compendium of Report, Code, and Data

The final task was for the students to write their report and submit a reproducible research compendium. This included three files: (1) their R Markdown document, (2) the raw data file, and (3) the output document (e.g., the Microsoft Word document that is produced when they knit the R Markdown file). The students submitted these materials to Canvas for grading. Two complete student submissions are available for inspection in our compendium at http://doi.org/10.17605/OSF.IO/DBSW9. We did not make all the student work public, unlike some of the examples described previously that publicly deposit student work on the Open Science Framework. Our expectation was that we could reproduce any student's results by running their submitted R Markdown document with the raw data file to produce the Word document they submitted. The final report was graded with a rubric (also available at our online compendium) that was presented to the students at step one to help set expectations about what the final product should look like.

In the time between students submitting their final report and the grades being released, we administered an online survey on Canvas to obtain anonymous feedback from the students. The purpose of the feedback survey was to collect information about how to improve the assignment for future classes, to understand the students' experience of the assignment, and to learn what value they perceived in acquiring replication skills, both for archaeology in general and for themselves individually. Two questions were designed to learn about students' prior experiences of replication assignments and using the R language. We asked about students' opinions and attitudes toward replication assignments in archaeology and collected responses on a Likert scale. Two open-ended questions sought to know more about the students' thoughts on replication in the classroom in general. They had one week to respond to the survey, which was not a requirement.

# **OBSERVATIONS ON THE ASSIGNMENT PROCESS**

The first step, choosing the target article, revealed the need for some intervention from the instructor to guide students to articles that used relatively simple statistical methods. For example, one group initially chose Breslawski and authors (2018) as their target article, but the key claims in this paper depend on multiple

comparisons of multilevel regression models. We explained to the students that if they attempted to replicate a key claim of this paper, then they would likely be doing substantially more work than other groups in the class. We invited this group to choose a different target article to ensure a more comparable experience, which they accepted. The statistical backgrounds of our students were highly diverse, so we could not expect students to be very discerning about the statistical complexity of the methods used in the potential target articles. As a consequence, we were prepared to intervene to guide their selection of a paper that we could be sure they could successfully replicate, given the time available. The target articles used by this class were Marwick and authors (2016), Bicho and Cascalheira (2020), and Marwick (2013).

The second step was mostly straightforward, with students engaging in discussion in class and on Slack to identify the two to three key claims of their target paper as well as identifying the data visualization that provided the most relevant support to one or more of those claims. Given the varied statistical background knowledge of the students, during lectures we covered some statistical methods they might encounter, such as principal components analysis, to give them the mathematical concepts behind them. Identifying the data files was less straightforward, with about one-third of students failing to correctly identify the data files accompanying their target article. We attribute this to the relatively low level of familiarity of the students in working with raw data such that they were not sure when they were looking at it, and to the high degree of variability in how the target article authors made their data open. Some authors included their data as a file in the supplementary information attached to the article, while others deposited their files in an open data repository such as osf.io or figshare.com, and then cited the DOI to the files in their article. When the data files were nested in several layers of folders, some students struggled to find them.

The ability to easily share screenshots on Slack was important to the success of the third step. Our intention was that two lab classes earlier in the term that introduced students to some methods for data visualization using R would provide the foundation for succeeding in this step. We expected that two lab reports completed earlier in the term that were required to be written with R Markdown would help students practice crucial code they might need later. For the lab reports, students used R Markdown templates that we provided to complete tasks of reading data into R, basic data tidying, and visualizing data by modifying sample code. However, we found that for some students this was not sufficient practice, and substantial instructor guidance was required to help them complete this step. We then met one-on-one with each group to check how successfully they had produced a basic visualization using data from the target article, and to discuss the group's strategy to complete the report. This was the most time-consuming aspect of the assignment for the instructor, involving a one-hour meeting with each of the five groups.

# ANALYSIS OF THE STUDENTS' ANONYMOUS FEEDBACK

Thirteen out of 16 students completed an anonymous feedback survey (Figure 1). Only one student had done replication before,

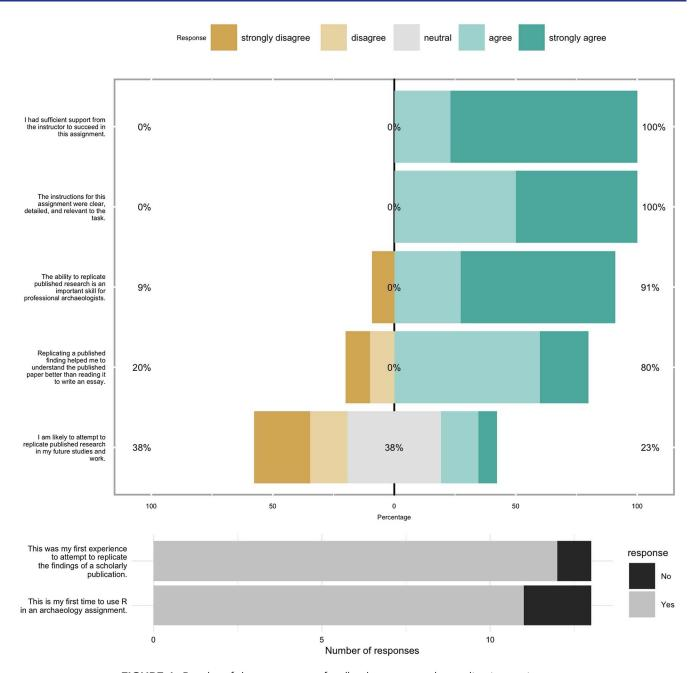


FIGURE 1. Results of the anonymous feedback survey on the replication assignment.

and two had used R previously for an archaeology assignment. Most students strongly agreed with the statements about having sufficient support and clear instructions. Most students strongly disagreed with the statement "I am likely to attempt to replicate published research in my future studies and work." This contrasts with the high proportion of students who agreed with the statement "The ability to replicate published research is an important skill for professional archaeologists." Taken together, these two responses show that while students see the value of replication for archaeology in general, they do not see any specific benefits to doing it themselves. This may reflect a failure of the instructor to

communicate the individual benefits of developing skills for replication. It may also reflect uncertainty among the students about their plans for a career in archaeology. Most, but not all, students agreed that the replication assignment helped them hone their research skills more effectively than reading a paper would have helped them learn to write a traditional paper.

Figure 2 shows the correlations between the five feedback questions that have Likert scale responses. The statements about instructions and instructor support are highly positively correlated, showing the positive effects of the assignment design, a

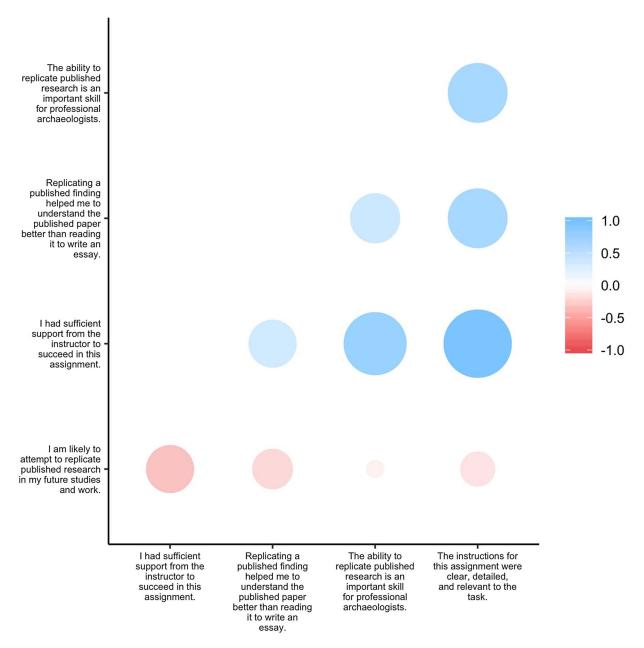


FIGURE 2. Correlations among feedback items with Likert scale responses. The size of the dot indicates the magnitude of the correlation, and the color indicates the direction (red is negative, blue is positive). Correlations were computed using Spearman's (1904) method.

detailed rubric, and the instructor meeting with each group to discuss their work and answering students' questions promptly on Slack. The strongest negative correlation is between the statements about instructor support and doing replication in future work. This might suggest that the students received so much support that they did not feel capable of doing a replication like this by themselves. We see confirmation of this in the free-form comments, such as "it would not have been possible for us to do this correctly on our own." These correlations indicate a need to equip students with skills to work more independently of the instructor and to strengthen students' self-efficacy with replication skills.

# ANALYSIS OF THE STUDENTS' GRADES FOR THE REPLICATION **ASSIGNMENT**

We graded the students' final submissions using a rubric with criteria that covered content; the introduction, methods, result, and conclusion sections; and style. In Figure 3 we show the distribution and means of student scores for each criterion. The two criteria showing the highest mean score are "Style: use commas and apostrophes correctly, and spell consistently," and "Intro: has

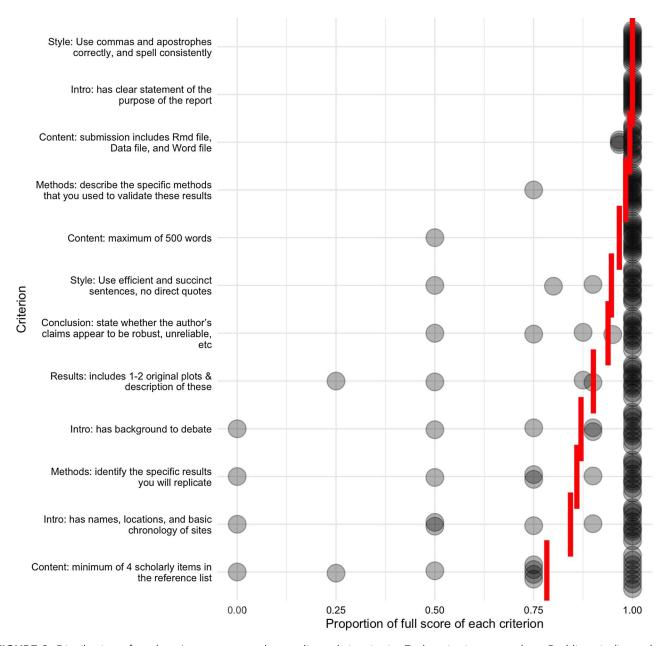


FIGURE 3. Distribution of students' scores across the grading rubric criteria. Each point is one student. Red lines indicate the mean score for all students per criterion.

clear statement of the purpose of the report." High scores for the grammar criterion are expected because these reflect basic writing skills required for many undergraduate-level courses. Students are expected to have learned these in lower-level classes before taking this class. The high scores relating to the introduction section may reflect the effectiveness of the scaffolding steps that helped students focus on the specific purpose of the assignment. The lowest mean score is for "Content: minimum of 4 scholarly items in the reference list," which shows that some people did not include four items. This might result from insufficient prior training in searching for scholarly publications, suggesting that although this is also a skill that should have been acquired before taking this class, many students remain weak at this task. A low mean is also

evident for "Intro: has names, locations, and basic chronology of sites," because some students neglected to supply these archaeological details. Future use of this assignment will incorporate these low-scoring criteria into the scaffolding steps to emphasize their importance to students and provide an opportunity for early feedback.

The criteria most relevant to the replication component of the assignment, in order from highest mean score to lowest, are "Content: submission includes Rmd file, Data file, and Word file"; "Conclusion: state whether the author's claims appear to be robust, unreliable, etc."; "Results: includes 1-2 original plots & description of these"; and "Methods: identify the specific results you will replicate." This suggests that we could help students develop better skills in narrating their process (writing about methods) and in describing and interpreting their data visualizations. In the future we may include more fundamental exercises focusing on these tasks in the scaffolding steps. Overall, we find that comparison of the scores for the replication criteria and other criteria shows there is no clear evidence that the replication component of this assignment lowers students' grades. The two lowest scoring criteria are more generic research and writing skills rather than skills specific to the replication aspect of the assignment.

#### DISCUSSION

Replication of results is widely claimed as a gold standard in science. When a result can be independently validated, we can build on it to advance knowledge in our field. Teaching students about replication and giving them the skills to conduct it is thus a vital part of preparing them for professional work in scientific archaeology. For students, the immediate practical benefits of doing replication assignments include gaining realistic experience with analyzing and visualizing real-word data (rather than the toy datasets often used for class activities) and having the opportunity to work at the research frontier by taking an in-depth look at recently published work, since replication goes beyond the usual reading and discussion taught at universities.

The longer-term practical benefits include cultivating a reproducibility routine for students to develop a natural habit of organizing their code and data for future work so that others can use it to reproduce their results. Benefits also include developing professionalism among students: by working through the steps of an analysis, students gain an understanding of acceptable decisions in all steps of an analysis (Janz 2016). Although the small scale of our assignment did not offer the potential for students to publish new findings from replication, we anticipate this may be a benefit for archaeology students participating in more extensive replication assignments.

The challenges of requiring students to do replication assignments are similar to those faced in many types of archaeology classes with quantitative skills at their core. In our case, the absence of a prerequisite and the high variability of statistical and programming skills meant that some students needed much more support than others. This may make replication assignments impractical when instructor-student contact hours are limited. In addition to time, the instructor should have a high skill level in quantitative methods to guide students in their engagement with the literature. The instructor will also benefit from a high tolerance for helping students solve coding problems, in addition to having a teaching assistant with a suitable background and similar qualities. To mitigate this in the future, we will add a step of student peer review (Wessa 2009) to distribute the feedback task beyond the instructor and give students an opportunity to obtain assistance from each other more formally.

#### CONCLUSION

Our main finding is that replication assignments are valued and in common use throughout the social sciences, and that they can be effective in teaching archaeology. Specifically, we found it possible to conduct a small-scale replication assignment as part of an upper-level undergraduate archaeology class. Student feedback indicated that it was a valuable new experience for them, and for the discipline, even if they could not see themselves doing it again. We found that although this was a new and unconventional assignment, these elements did not have a negative effect on students' grades. Although our study is limited by its small size, when considered with the numerous other reports of replication assignments in other fields, we believe this approach will work in many types of archaeology classes. Replication assignments have an important role in closing the gap between the ideals of archaeological science and preparing students to tackle the practical challenges of doing archaeological science transparently and reproducibly.

To make it easier to conduct replication assignments with archaeology students in the future, we recommend instructors share their syllabi and assignment instructions in trustworthy repositories such as the Open Science Framework (https://osf.io/) or Dataverse (https://dataverse.harvard.edu/). Currently, it is difficult to find examples, and a more systematic and open way of sharing might reduce preparation time for instructors (cf. Höffler 2017). A second future direction in teaching replication is for archaeologists to share information about the software tools they use to make reproducible research easier. This information can be useful to guide instructors on what to teach students as part of their methods and software training (Janz 2016). In our review, we noted that teaching the use of tools like R, Markdown, Git, and GitHub has already been embraced in many fields as a core element of graduate programs. Archaeology programs must place a greater emphasis on giving students the skills to use tools that enable transparent and reproducible research.

#### Acknowledgments

Thanks to the students of ARCHY 483 in spring 2019 for participating in the assignment. Thanks to the peer reviewers for their detailed feedback and suggestions for improvement. Ben Marwick was supported by a fellowship from Project TIER (Teaching Integrity in Empirical Research).

#### Data Availability Statement

We include all our assignment materials, as well as the raw data and entire R code used for all the analyses and visualizations contained in this article, in our compendium at http://doi.org/10. 17605/OSF.IO/DBSW9. See the main text for more details on reuse permissions, et cetera.

## REFERENCES CITED

Ball, Richard, and Norm Medeiros

2012 Teaching Integrity in Empirical Research: A Protocol for Documenting Data Management and Analysis. Journal of Economic Education 43: 182-89. DOI:10.1080/00220485.2012.659647.

Barba, Lorena A.

2018 Terminologies for Reproducible Research. arXiv Preprint. arXiv:1802.03311. Retrieved from https://arxiv.org/abs/1802.03311, accessed September 25, 2019.

Baumer, Ben, Mine Cetinkaya-Rundel, Andrew Bray, Linda Loi, and Nicholas J.

2014 R Markdown: Integrating a Reproducible Analysis Tool into Introductory Statistics. Technology Innovations in Statistics Education 8(1). http:// escholarship.org/uc/item/90b2f5xh, accessed October 16, 2019.

Bicho, Nuno, and João Cascalheira

2020 The Use of Lithic Assemblages for the Definition of Short-Term Occupations in Hunter-Gatherer Prehistory. In Short-Term Occupations in Paleolithic Archaeology: Definition and Interpretation, edited by Andrea Picin and João Cascalheira, in press. Springer, Basel, Switzerland. DOI:10.31235/osf.io/3wgsa.

Breslawski, Ryan P., Bonnie L. Etter, Ian Jorgeson, and Matthew T. Boulanger 2018 The Atlatl to Bow Transition: What Can We Learn from Modern Recreational Competitions? Lithic Technology 43:26-37. DOI:10.1080/ 01977261.2017.1416918.

Çetinkaya-Rundel, Mine, and Colin Rundel

2018 Infrastructure and Tools for Teaching Computing Throughout the Statistical Curriculum, American Statistician 72:58-65.

Collins, Harry

1992 Changing Order: Replication and Induction in Scientific Practice. University of Chicago Press, Chicago.

Dvorak, Tomas, Simon D. Halliday, Michael O'Hara, and Aaron Swoboda 2019 Efficient Empiricism: Streamlining Teaching, Research, and Learning in Empirical Courses. Journal of Economic Education 50:242-257.

Frank, Michael C., and Rebecca Saxe

2012 Teaching Replication. Perspectives on Psychological Science 7:600-604. Hawkins, Robert X. D., Eric N. Smith, Carolyn Au, Juan Miguel Arias, Rhia Catapano, Eric Hermann, Martin Keil, Andrew Lampinen, Sarah Raposo, Jesse Reynolds, Shima Salehi, Justin Salloum, Jed Tan, and Michael C. Frank

2018 Improving the Replicability of Psychological Science through Pedagogy. Advances in Methods and Practices in Psychological Science 1:7-18. Höffler, Jan H.

2013 Teaching Replication in Quantitative Empirical Economics. Paper presented at The Economics Curriculum: Towards a Radical Reformation, a conference from the World Economics Association, May 3-June 14.

2017 ReplicationWiki: Improving Transparency in Social Sciences Research. D-Lib Magazine 23(3/4). DOI:10.1045/march2017-hoeffler.

Janz, Nicole

2016 Bringing the Gold Standard into the Classroom: Replication in University Teaching. International Studies Perspectives 17:392–407.

2018 A Preliminary Study of the Educational Benefits of Conducting Replications in the Classroom. Scholarship of Teaching and Learning in Psychology 4(1):64-68.

2013 Multiple Optima in Hoabinhian Flaked Stone Artefact Palaeoeconomics and Palaeoecology at Two Archaeological Sites in Northwest Thailand. Journal of Anthropological Archaeology 32:553-564. DOI:10.1016/j.jaa. 2013.08.004

2017 Computational Reproducibility in Archaeological Research: Basic Principles and a Case Study of Their Implementation. Journal of Archaeological Method and Theory 24:424-450. DOI:10.1007/s10816-015-9272-9.

Marwick, Ben, Carl Boettiger, and Lincoln Mullen

2018 Packaging Data Analytical Work Reproducibly Using R (and Friends). American Statistician 72:80-88.

Marwick, Ben, Chris Clarkson, Sue O'Connor, and Sophie Collins 2016 Early Modern Human Lithic Technology from Jerimalai, East Timor. Journal of Human Evolution 101:45-64.

Marwick, Ben, Jade d'Alpoim Guedes, C. Michael Barton, Lynsey A Bates, Michael Baxter, Andrew Bevan, Elizabeth A Bollwerk, Kyle Bocinsky, Tom Brughams, Alison Carter, Cyler Conrad, Daniel Contreras, Stephan Costa, Enrico Crema, Andrea Daggett, Ben Davies, Lee Drake, Thomas Dye, Phoebe France, Richard Fullager, Domenico Giusti, Shaun Graham, Matt Harris, John Hawks, Sebastian Heath, Damien Huffer, Eric Kansa, Sarah Kansa, Mark Madsen, Jennifer Melcher, Joan Negre, Fraser Neiman, Rachel Opitz, David Orton, Paulina Przystupa, Maria Raviele, Julien Riel-Salvatore, Phil Riris, Iza Romanowska, Joelene Smith, Néhémie Strupler, Isaac Ullah, Hannah Vlack, Parker VanValkenberg, Ethan Watrall, Chris Webster, Joshua Wells, Judith Winters, and Colin Wren

2017 Open Science in Archaeology. SAA Archaeological Record 17(4):8-14. Millman, K. Jarrod, Matthew Brett, Ross Barnowski, and Jean-Baptiste Poline 2018 Teaching Computational Reproducibility for Neuroimaging. Frontiers in Neuroscience 12. DOI:10.3389/fnins.2018.00727.

National Academies of Sciences, Engineering, and Medicine

2019 Reproducibility and Replicability in Science. National Academies Press, Washington, DC. DOI:10.17226/25303.

Nosek, Brian A., George Alter, George C. Banks, Denny Borsboom, Sara D. Bowman, Steven J. Breckler, Stuart Buck et al.

2015 Promoting an Open Research Culture. Science 348(6242):1422-1425. Perkel, Jeffrey M.

2017 How Scientists Use Slack. Nature News 541(7635):123.

R Core Team

2019 R: A Language and Environment for Statistical Computing. R Foundation for Statistical Computing, Vienna, Austria. https://www.R-project.org/, accessed October 16, 2019.

Roettger, Timo B., and Dinah Baer-Henney

2018 Towards a Replication Culture in Phonetic Research: Speech Production Research in the Classroom. PsyArXiv Preprint. DOI:10.31234/osf.io/q9t7c.

Schmidt, Sophie C., and Ben Marwick

2019 Tool-Driven Revolutions in Archaeological Science. SocArXiv Preprint. DOI:10.31235/osf.io/4nkxv.

Spearman, Charles

1904 The Proof and Measurement of Association between Two Things. American Journal of Psychology 15:72-101.

Standing, Lionel G., Manuel Grenier, Erica A. Lane, Meigan S. Roberts, and Sarah J. Sykes

2014 Using Replication Projects in Teaching Research Methods. Psychology Teaching Review 20(1):96-104.

Toelch, Ulf, and Dirk Ostwald

2018 Digital Open Science—Teaching Digital Tools for Reproducible and Transparent Research. PLoS Biology 16(7):e2006022. DOI:10.1371/journal. pbio.2006022.

Wessa, Patrick

2009 How Reproducible Research Leads to Non-Rote Learning within Socially Constructivist Statistics Education. Electronic Journal of e-Learning 7:173-182. Xie, Yihui, Joseph J. Allaire, and Garrett Grolemund

2018 R Markdown: The Definitive Guide. CRC Press, Boca Raton, Florida. Yan, Lisa, and Nick McKeown

2017 Learning Networking by Reproducing Research Results. ACM SIGCOMM Computer Communication Review 47(2):19-26.

#### AUTHOR INFORMATION

Ben Marwick (bmarwick@uw.edu, corresponding author), Li-Ying Wang, Ryan Robinson, and Hope Loiselle Department of Anthropology, Denny Hall, Spokane Ln, University of Washington, Seattle, WA, Seattle, WA 98195-3100